

Series <u>E/PS 10000 2U</u>

EPS's Electronic Power Supplies »E/PS 10000-2U« series programmable power supplies are especially suitable for test systems and industrial controls, but also for laboratories and repair shops, due to their compact construction in a 19" enclosure with 2 height units (2U). DC output voltages between 0-60V (SELV) and 0-1500V, output currents between 0-6A and 0-120A and output power ratings of 0-1500W/3000W are available.

All models are controlled by microprocessors for fast and exact measurement and display of actual values. Setpoints and actual values, status displays and messages are clearly displayed on an intuitive 5" TFT touch panel. The devices feature a manually callable, An HMI operated visual depiction of the temporal run of the actual values of voltage, current and power, called the GRAPH, is possible.

For remote control the devices are provided as standard with Ethernet, USB port on the back as well as a galvanically isolated analog interface. Via optional plug-in inerface modules, other digital interfaces such as Profibus, ProfiNet, Modbus TCP, CAN, CANopen, EtherCAT or RS232 can be added. These enable the devices to be connected to standard industrial buses simply by replacing or adding a small module. The configuration, if necessary at all, is simple. Thus the power supplies may, for example, be operated with other power supplies or even other types of equipment or controlled by a PC or PLC, all using the digital interfaces.

The data recording can be done on USB stick (logging). All interfaces are isolated to the unit with 1000V DC (up to 360V output) and with 1500V DC (more than 500V output).

In addition, the devices offer as standard the possibility for parallel connection in Share bus operation for constant current sharing plus a genuine master-slave connection with totaling of the slave units is also provided as standard. Using this operating mode, up to 64 devices can be connected to form a system that offers an increased total output of up to 192 kW.

The devices are CE, UL as well as CSA certified.

Further options are the calibration with protocol, warranty extension and 19" racks.

Energy efficiency: Auto-ranging, high efficiency, temperature-controlled fans


Scope of delivery: Power Supply Unit Test report Mains cord Euro,UK, US and/or Swiss plug (depending on destination) Share-bus plug 2x Plug for Remote Sense Set DC terminal cover Terminal cover sense Cable tie for strain relief USB cable 1,8m USB-Stick with documentation and Software



Series <u>E/PS 10000 2U</u>

Page 2

E/PS 10060-60 2U Laboratory Power Supply



E/PS 10000 2U

General data

Behavior	Unidirectional		
Technology	Switching		
Operation modes	CV. CC. CP		
Mains	208/220V/230V/240V AC +-10% 1ph., 110V/120V derati		
Input frequency	45-65Hz		
Power factor	>0,99		
Display	TFT Touch Panel 5"		
Voltage resolution	0,01 V		
Voltage accuracy	<=0,05% fs		
Voltage Stability Load	<0,05% (0-100%)		
Voltage Stability Mains	<0,01% (+-10%)		
Response time Voltage	<1,5ms (10-100%)		
Rise time Voltage	max.20ms (10-90%)		
Current Resolution	0,01 A		
Current Accuracy	<=0,1% fs		
Current Stability Load	<0,1% (0-100%)		
Current Stability Mains	<0,01% (+-10%)		
Rise time Current	max.10ms (10-90%)		
Output Current Limitation	Standard		
Power Accuracy	<1%		
Overvoltage category	2		
Overheat protection	Standard		
Isolation In-/Output	3750V DC		
Isolation Output/Enclosure	neg.+-600VDC, Pos.+-600VDC max.		
Protection class	1		



Series <u>E/PS 10000 2U</u>

Page 3

Series operation	Standard (400V max.)	
Master-Slave Series operation	Standard	
Parallel operation	Master-Slave	
Current sharing	Standard	
Cooling	Fan	
Operation temperature	0-50°C	
Storage temperature	-2070°C	
Humidity	<80% n.c	
Attitude	<2000m	
Design	19 inch	
Standards	EN/UL/CSA-C22.2 61010-1,EN55011 cl.B,EN61326-1	
Power fail	Standard	
Output Preset	Standard	
Memory	5 Presets	
Capacity	8640µF	

Interfaces

Analog Isolation	Standard
Accuracy Interface	0-10V <=0,2%, 0-5V <=0,4%
USB Interface	Standard
RS232 Interface	Option EPS/IF-AB R
CAN Interface	Opt.EPS/IF-AB-CAN/O
Profibus	Option EPS/IF-AB PB
Ethernet Interface	Standard, Opt.IF-ETH1P/2P
Ethercat Interface	Option EPS/IF-AB ECT
Software	Standard EPS/PC, Option EPS/MC

Technical data

Output Voltage	0-60 VDC	
Output Current	0-60 A	
Output Power	1500W/1200W derating	
Input Current	11A	
Efficiency	94%	
Ripple U	100 mVpp(20Mhz)/10 mVrms(300k)	
Ripple I	<5,6mArms	
Resistance Adjustment Range 1	0,04-80 Ohm	
Remote Sensing	Standard	
Dimensions in mm (WxHxD)	19" x 89 x 462	
Weight	9,5 kg	
Order code	200029	

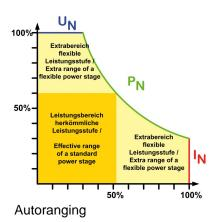
Options

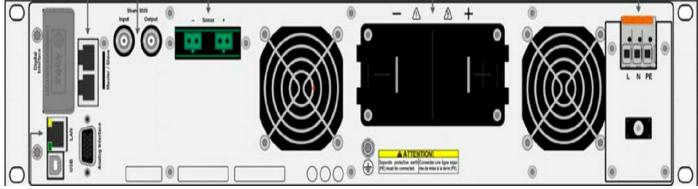
Option 1	Calibration with protocoll EPS/I10000 CAL
Option 2	Extended Warranty 2 / 3 / 5 years EPS/Gx
Option 3	Modbus Interface 1/2 Port EPS/IF-AB MB1P/2P
Option 5	EPS/BNC Cable Share-Bus connection cable
Option 6	EPS/SL 4x 2x AWG Master-Slave patch cable



Series E/PS 10000 2U

Page 4





E/PS 10000-2U rear



EPS/PC_Software



Series <u>E/PS 10000 2U</u>

Page 5

140.0V _{vv} 15.000A	1680W	Alarm: Keiner
U (V) 625.0		I (A) P (W) 100.0 3750
562.5		90.0 3375
500.0		80.0 3000
437.5		70.0 2625
375.0		60.0 2250
312.5		50.0 1875
250.0		40.0 1500
187.5		30.0 1125
125.0		20.0 750
62.5		10.0 375
0.0		0.0 0
C Default C Default C	Default 🔰 🄇	500ms/DIV

EPS 10000 Graph (HMI)



E_PS 1200_Cabinet front 120kW

Subject to modification without notice, errors and omissions exepted

EPS Stromversorgung GmbH Electronic Power Supplies Alter Postweg 101, 86159 Augsburg/Germany Tel.: +49 (0) 821 570451-0 E-mail: sales@eps-germany.de www.eps-germany.de