COST OF PROGRAM DELIVERY

Len Hancock



OBJECTIVE

 Accurately determine expenses and revenue associated with each department and major within the John Chambers College of Business and Economics.



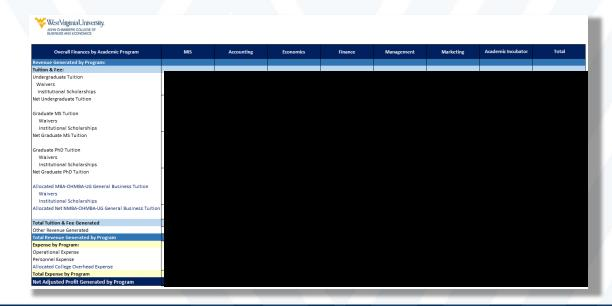
BACKGROUND

Ongoing question



BACKGROUND

- Ongoing question
- Previous work





CHALLENGES

- Disparate systems
 - MyReports, Argos, Faculty Success (Digital Measures), other

CHALLENGES

- Disparate systems
 - MyReports, Argos, Faculty Success (Digital Measures), other
- Incongruent data
 - No single report or system contains all the required information
 - Payroll roll-up vs. payroll detail

CHALLENGES

- Disparate systems
 - MyReports, Argos, Faculty Success (Digital Measures), other
- Incongruent data
 - No single report or system contains all the required information
 - Payroll roll-up vs. payroll detail
- Cleaning & formatting data
 - Lists & modifications required



- Allocating courses not specifically in major
 - GEFs (BADM/BCOR)

- Allocating courses not specifically in major
 - GEFs (BADM/BCOR)
- Students across Colleges
 - Applying credit hours
 - Applying revenue



- Allocating courses not specifically in major
 - GEFs (BADM/BCOR)
- Students across Colleges
 - Applying credit hours
 - Applying revenue
- What data to include
 - All State Backbill Grants



- Other cost & revenue centers
 - Vantage Ventures, Encova, etc...

- Other cost & revenue centers
 - Vantage Ventures, Encova, etc...
- Applying Administrative costs
 - Departments, Centers, split

- Other cost & revenue centers
 - Vantage Ventures, Encova, etc...
- Applying Administrative costs
 - Departments, Centers, split
- Argos major codes
 - Present code only, not historical
 - Finance, Finance, Finance



- Other cost & revenue centers
 - Vantage Ventures, Encova, etc...
- Applying Administrative costs
 - Departments, Centers, split
- Argos major codes
 - Present code only, not historical
 - Finance, Finance, Finance
- Reproducibility



METHODOLOGY

- Multiple \$/Program models considered
 - Cost per Student
 - ALL classes to major
 - Cost per Student*Class
 - Weight of credits
 - Cost per Credit Hour

METHODOLOGY

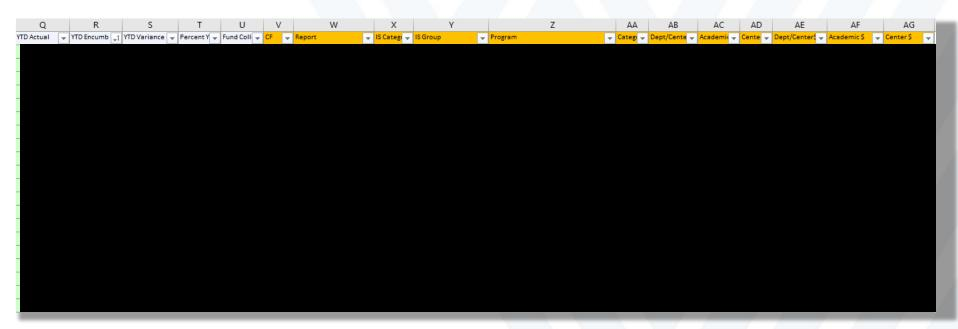
- Reports
 - Budget Status Report (\$)
 - Argos Students and Schedules Report (Cr)

- Add additional classifications, groups & calculations with lookups
 - Central Fringe
 - · Different with new budget model
 - Report & DA assignment
 - Admin/Department/Center
 - Split formulas (% & \$)

- Add additional classifications, groups & calculations with lookups
 - IS groups: Revenue, Expenses, Salaries & Wages, Fringe, Transfers
 - Fringe pool (56509xx)
 - Not included in the reports from Payroll

- Split into 3 three (3) categories
 - Administrative
 - Assign splits
 - Department
 - Add administrative
 - Centers
 - · Add administrative







Argos Courses

- · Report of classes enrolled
 - By semester and aggregate
 - · Clean data (re
 - Assign BADM/BCOR (GEFs)
 - Reassign College codes based on student major
 - Allocate to Departments by class & major

• Current (2022-23) budget model



- Current (2022-23) budget model
- Assignment of administrative costs

- Current (2022-23) budget model
- Assignment of administrative costs
- Faculty costs are uniform
 - Teaching, Research, Service, Admin, Clinical

- Current (2022-23) budget model
- Assignment of administrative costs
- Faculty costs are uniform
 - Teaching, Research, Service, Admin, Clinical
- · Argos indicates current major, not historical



- Current (2022-23) budget model
- Assignment of administrative costs
- Faculty costs are uniform
 - Teaching, Research, Service, Admin, Clinical
- Argos indicates current major, not historical
- Scholarships & Waivers not included



Argos Courses

- · Report of classes enrolled
 - Total the credit hours
 - Split by B&E vs. Non-B&E

- Total Department Expenses
- Total Department Revenue
- Total Department Credit Hours
- Expenses/Credit Hour
- Revenue/Credit Hour



- Semi-accurate
 - Best possible model with the available data
- Reliable
 - Allows accurate year-to-year or semester-to-semester comparisons
- Reproducibility

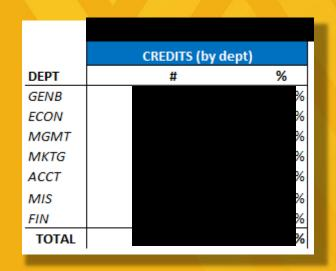
- Pending Improvements
 - Revenue by Major
 - Profitability
 - By Department
 - By Program
 - Faculty teaching load (students per professor)
 - Students per course



- Expansion
 - Can be performed in reverse
 - (B&E students taking classes in other Colleges)
 - Undergraduate/Graduate
 - Resident/Non-Resident
 - Application to other Colleges/DAs



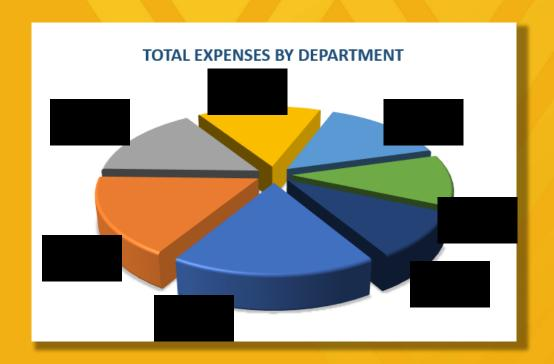












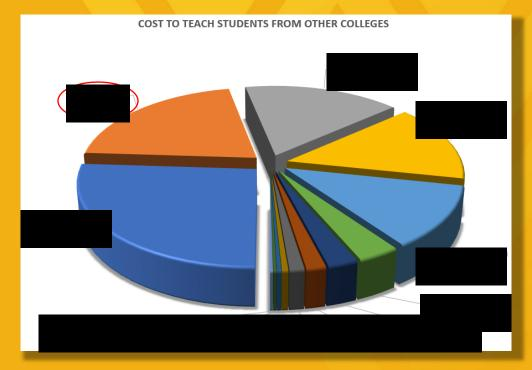


Credit Hours Taught to Colleges by Department									
Sum of CR	Colum	Colum <mark>v abels</mark>							
Row Labels	ACC	T ECON	FIN	GENB	MGMT	MIS	MKTG Grand Total % of Total	B&E Others	
Business and Economics									
Arts and Sciences								6	
Engineering Mineral Resources								6	
Physical Activity Sport Sci								6	
Reed College of Media								6	
Agriculture Natural Res & Dsg								6	
Pharmacy								6	
Medicine								6	
Creative Arts								6	
Nursing								6	
Dentistry								6	
Public Health								6	
Academic Affairs								6	
Education and Human Services								6	
Grand Total								6	

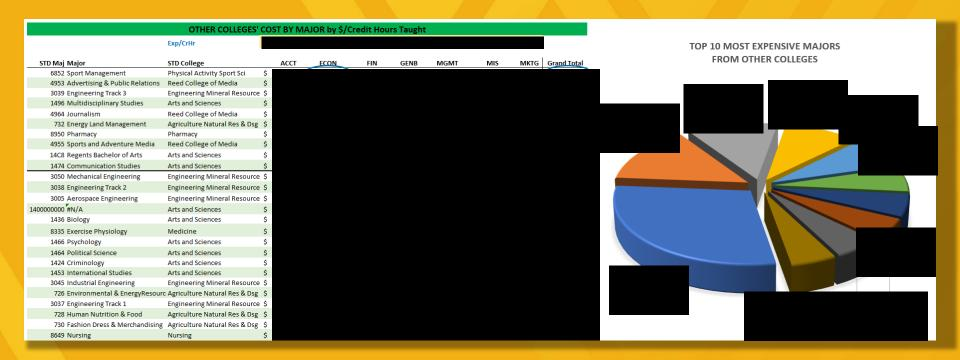















John Chambers College of Business and Economics





John Chambers College of Business and Economics





THANK YOU

• Questions?

- Contact Information
 - Len Hancock

<u>lhancoc1@mail.wvu.edu</u>

