

MINI PROPERTY REPORT

1617 Old Hillsboro Rd, Franklin, TN 37069





Do not let this historic gem that exudes the feeling of home pass you by! Presented by Frank Baugh Realtor, and Principal Auctioneer, #2435 Tennessee NMLS License: 229476 Tennessee Other License: Auctioneer #2435

ADARO

Realty.com

® 2021917 Duline Sales and Auctions Team

Work: (615) 376-1688 | Mobile: (615) 347-4705

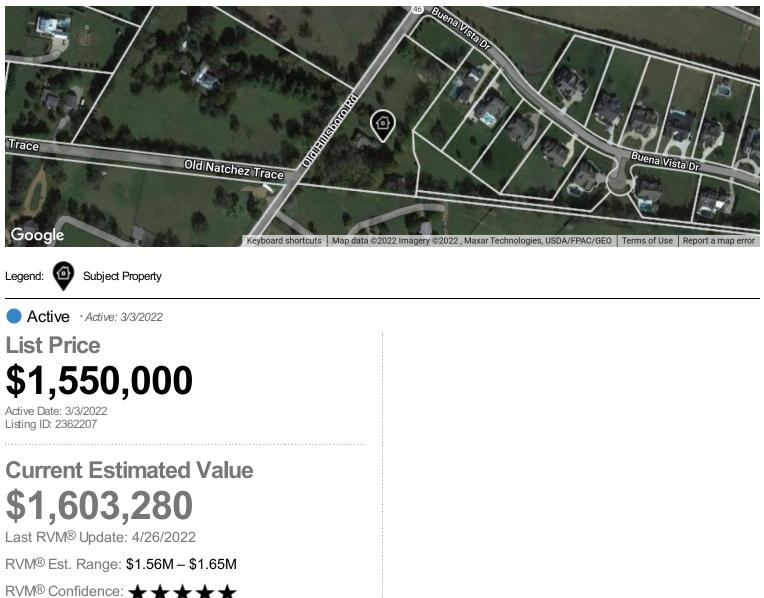
Main: frank@ffbaugh.com Broker: adarorealty.com| Agent: ffbaugh.com

Adaro Realty, Brentwood, TN 1187 Old Hickory Blvd.

Suite 125 Brentwood, TN 37027



1617 Old Hillsboro Rd, Franklin, TN 37069



- RVM[®] Change Last 1 Month: –
- RVM[®] Change Last 12 Months: –

This report contains data and information that is publicly available and/or licensed from third parties and is provided to you on an "as is" and "as available" basis. The information is not verified or guaranteed. Neither this report nor the estimated value of a property is an appraisal of the property. Any valuation shown in this report has been generated by use of proprietary computer software that assembles publicly available property records and certain proprietary data to arrive at an approximate estimate of a property's value. Some portions of this report may have been provided by an RPR user; RPR is not responsible for any content provided by its users. RPR and its information providers shall not be liable for any claim or loss resulting from the content of, or errors or omissions in, information contained in this report.





Home Facts

Public Remarks

You can own real history in pristine condition, preserved rather than renovated. Incredible "landmark" plus red hay bam! This residence exudes "home" and character as demonstrated by multiple music videos, TV Specials, and commercials shot in and outside this residence. Why? It reminds and preserves a simpler time and way of life. Simple and quite livable as it is, or ready for thoughtful redecoration. A one-of-a-kind historic location in WIIIamson County of which there are few remaining. Do not miss the chance to own this fine historic home and location the focal point of one of WIIIamson County's finer areas to call "home." It is still making history and will continue to do so as the community focal point. Shown by appointment only with 24-hour notice preferred.

Home Facts	Public Facts	Listing Facts	Realtor Refinements
Property Type	Single Family	Single Family	-
Property Subtype	Single Family Residential	Site Built	_
Bedrooms	-	3	3
Total Baths		3	3
Full Baths	-	3	3
Partial Baths	-	_	-
Living Area (sq ft)	2,066	2,532	2,450
Lot Size	3.41 acres	3.41 acres	-
Lot Dimensions	3.410 AC	-	-
Year Built	1900	1900	-
Roofing	Asphalt	Asphalt	-
Heating	Central	-	-
Cooling	Yes	-	-
Fireplaces	1	3	-
Baæment	No Basement	Crawl, None	-
Foundation	Crawl/Raised	-	-
Exterior Walls	Siding (Alum/Vinyl)	Hardboard	-
Number of Stories	2+A	1.5 Story	-
Homeowner Facts			
Owner Name (Public)	Lynch Trust		
Mailing Address	1617 Old Hillsboro Rd Franklin TN 37069-4744		

Trust/Trustee/Conservator

Yes

Vesting

Owner Occupied



REALTRACS. Mini Property Report

Extended Home Facts





Subject Property

Interior Features		Exterior Features			
Appliance	Dishwasher, Dryer, Grill, Refrigerator, Washer	Fence	Front Yard		
		Patio	Covered Porch, Deck		
Basement	ement Crawl, None		Asphalt		
Floor	Wood - Finished	Sewer	Septic Tank		
General	Storage, Wood Burning Fireplace	Levels	1.5 Story		
		Water	City Water		
		General	Bam/Stable, Gas Grill, Storage Buildings		
		Lot Size Features	Level		

Location Details

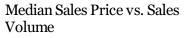
Directions to Property Subdivision From Nashville take Hillsboro Rd. (Hwy 431) south to Old Hillsboro Road, tum right into the property on the left. OR from Franklin Take New Hwy 96 west to Old Hillsboro Road, tum right to the property on the right. Hillsboro Cove Llc



REALTRACS. Mini Property Report

Neighborhood: Housing Stats and Charts

	37069	Franklin	Williamson County	Tennessee	USA
Median Estimated Home Value	\$827K	\$772K	\$783K	\$318K	\$326K
Estimated Home Value 12-Month Change	+43.1%	+42.1%	+42.7%	+29%	+27.7%
Median List Price	\$869K	\$890K	\$875K	\$322K	\$145K
List Price 1-Month Change	-11.6%	+4.2%	+2.6%	+3.8%	+5.1%
List Price 12-Month Change	+2.2%	+34.1%	+30.5%	+19.3%	+4.3%
Median Home Age	31	28	25	41	42
Own	91%	66%	81%	66%	64%
Rent	9%	34%	19%	34%	36%
\$ Value of All Buildings for which Permits Were Issued	_	_	\$956M	\$9.21B	\$307B
% Change in Permits for All Buildings	_	_	0%	+12%	+13%
% Change in \$ Value for All Buildings	_	_	+10%	+17%	+10%

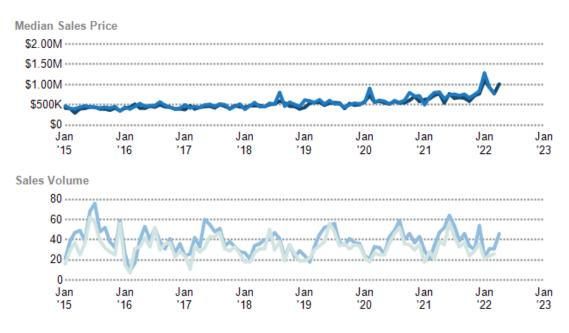


This chart compares the price trend and sales volume for homes in an area. Home prices typically follow sales volume, with a time lag, since sales activity is the driver behind price movements.

Data Source: Public records and listings data

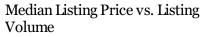
Update Frequency: Monthly

 Median Sales Price Public Records
Median Sales Price Listings
Sales Volume Public Records
Sales Volume Listings





REALTRACS. Mini Property Report



This chart compares the listing price and listing volume for homes in an area. Listing prices often follow listing volume, with a time lag, because supply can drive price movements.

Data Source: On- and off-market listings sources

Update Frequency: Monthly



Ţ	Median List Pric	e						
,	\$2.00M ·····							
	\$1.50M							
	\$1.00M ·····							
9	\$500K						-	
	\$0							
	Jan '19	Jul '19	Jan '20	Jul '20	Jan '21	Jul '21	Jan '22	Jul '22
	Listing Volume							
	300							
	225			_				
	150							
	75							
	0							
	Jan '19	Jul '19	Jan '20	Jul '20	Jan '21	Jul '21	Jan '22	Jul '22

