A Global Overview of Drivetrains



Africa's growth opportunity

Dr. Kwasi Ampofo

November 17, 2021

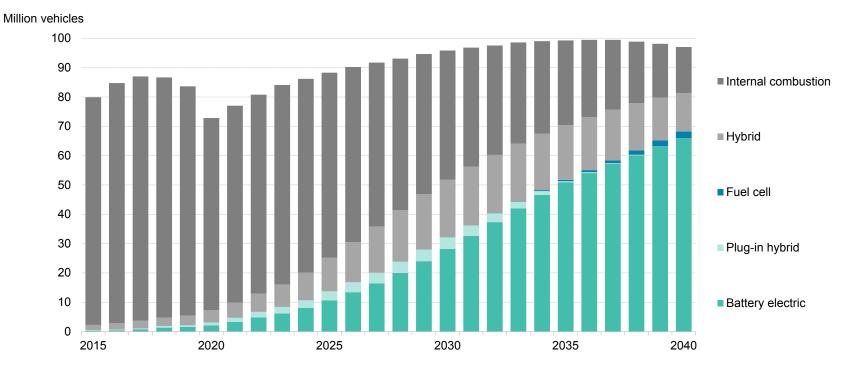
Contents

Demand	2
Africa's opportunity 1	14
Africa's opportunity 2	20

Demand

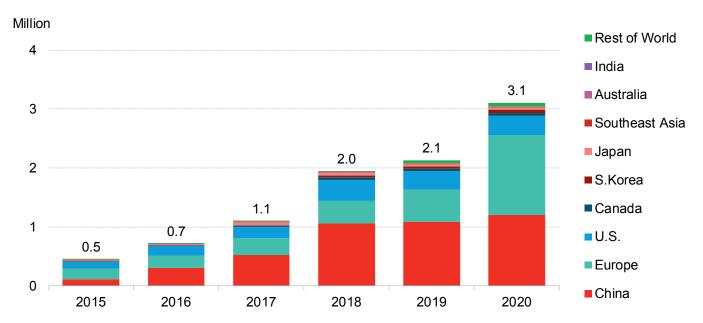
Demand will grow

Global passenger vehicle sales by drivetrain



Sales of passenger EVs are rising fast

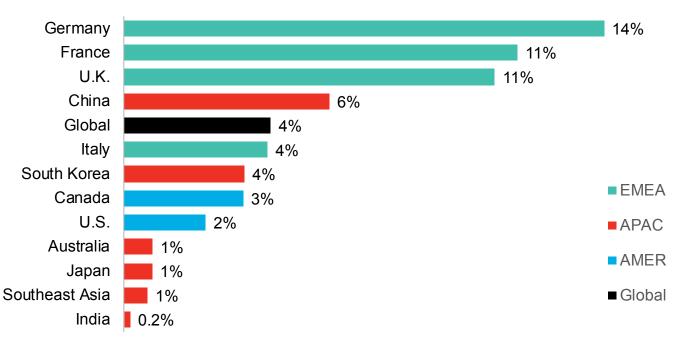
Global passenger EV sales by market



Source: BNEF, Marklines. Totals include BEVs and PHEVs. Includes highway-capable passenger vehicles. Excludes low-speed EVs, buses and other commercial vehicles. South Korean EV sales prior to 2016 are excluded. The excluded data does not have a material impact on the results.

But not everywhere

2020 EV share of passenger vehicle sales by market

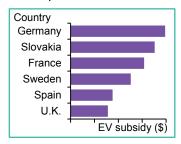


Source: BNEF. Note: Includes battery electrics and plug-in hybrids.





EV purchase subsidies

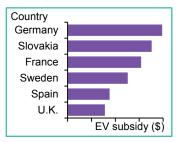


Fuel economy regulations






EV purchase subsidies

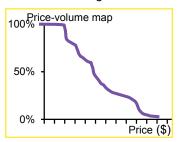


Fuel economy regulations

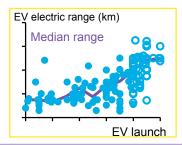


Model availability and addressable market

EV model segments

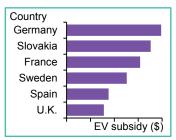


Improving technology





EV purchase subsidies

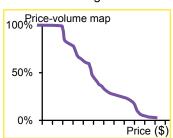


· Fuel economy regulations

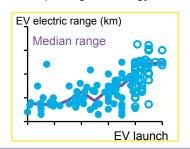


Model availability and addressable market

EV model segments

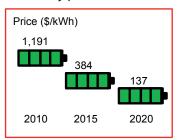


Improving technology



Upfront cost parity

Battery prices decline

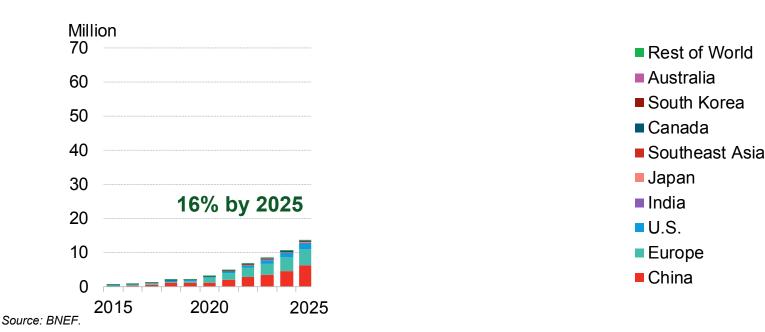


BEV prices decline



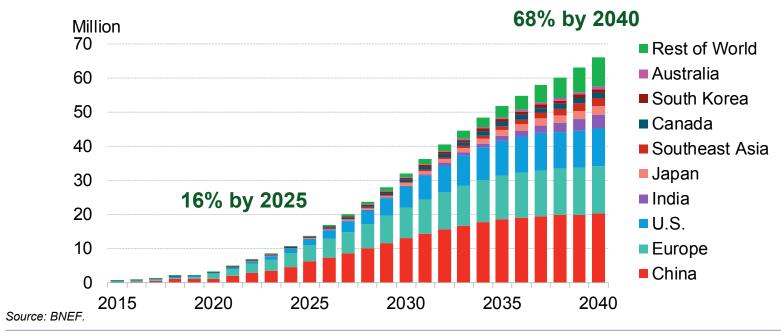
The first two are the pillars for our nearterm EV adoption outlook

Global passenger EV sales outlook by market, Economic Transition Scenario



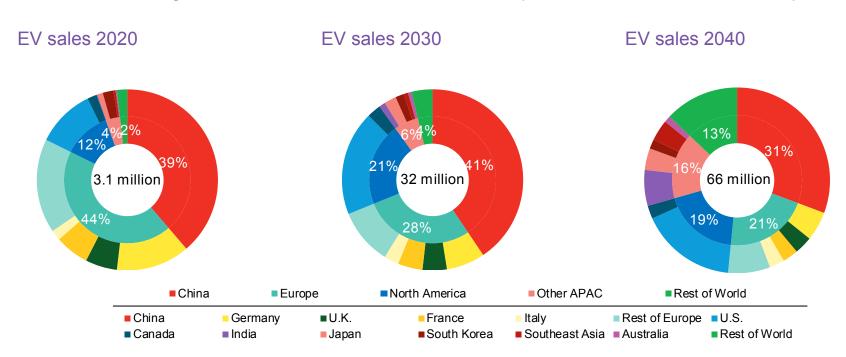
Long-term, upfront cost parity moves adoption beyond the three main regions

Global passenger EV sales outlook by market, Economic Transition Scenario



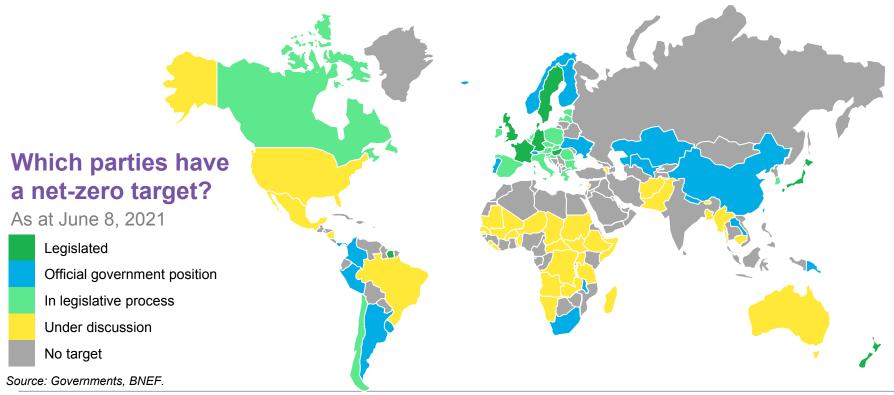
Not all countries move at the same pace

Global EV sales by main markets in 2020, 2030 and 2040 (Economic Transition Scenario)



Source: BNEF. Note: Inner ring shows global market share for grouped markets in outer ring.

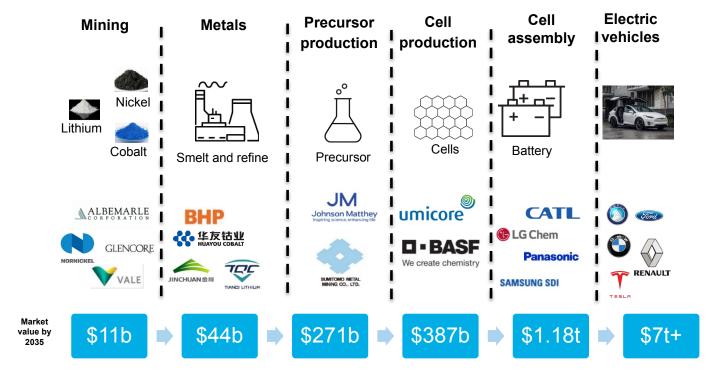
Is it fast enough though?



Africa's opportunity 1

Industrialization

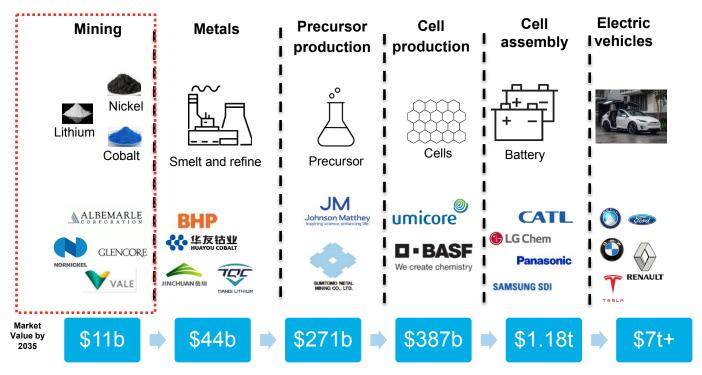
Understanding the electric vehicle value chain



Source: BNEF, Australia Government's Future Batteries Industry CRC

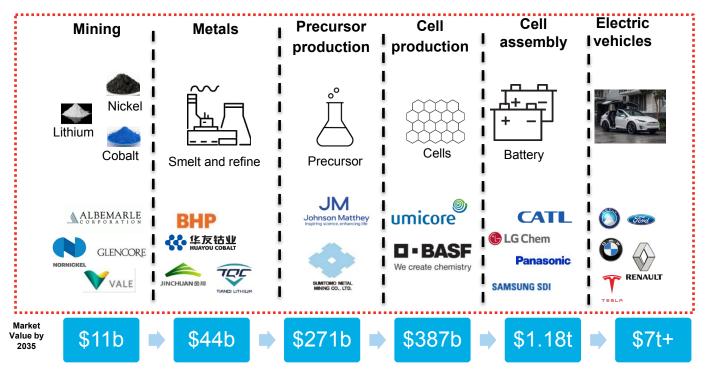
What is Africa's Focus?

Africa's focus...



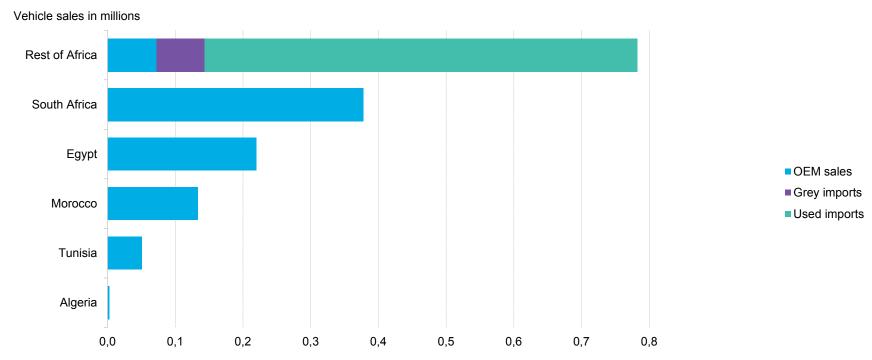
Source: BNEF, Australia Government's Future Batteries Industry CRC

Africa's opportunity...



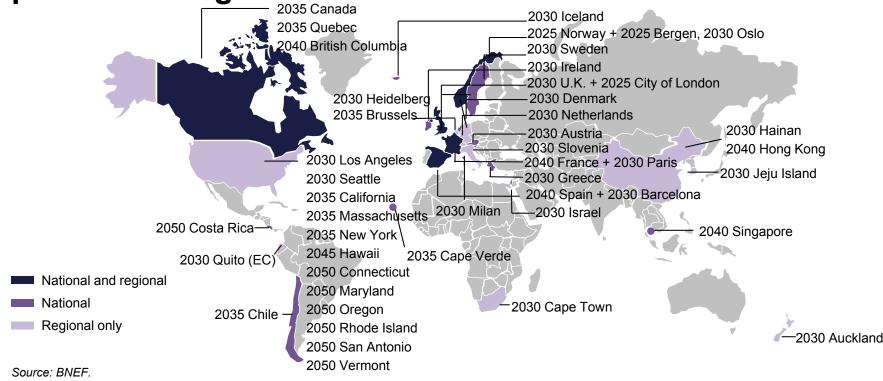
Source: BNEF, Australia Government's Future Batteries Industry CRC

Africa's auto market in 2020

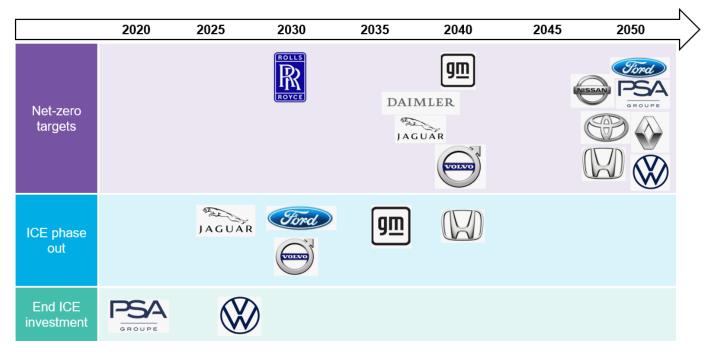


Source: Africa Automotive Data Network, BNEF

National and regional ICE vehicle phase-out targets



Automakers' drivetrain development targets



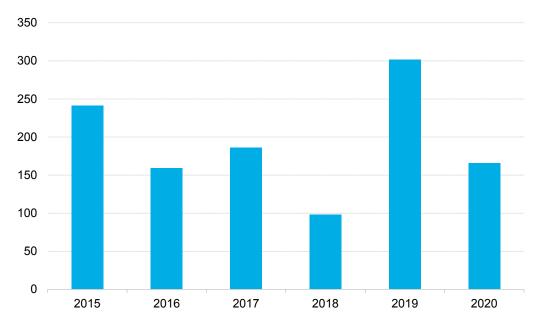
Source: BNEF. Note: Honda and Ford ICE phase-out targets are for Europe only.

Africa's opportunity 2

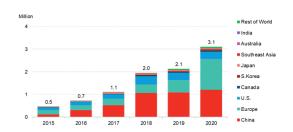
Demand

Africa has low electric vehicle sales

EVs sold per year in Africa

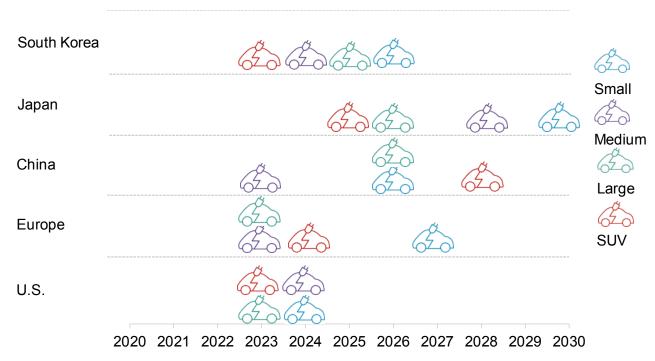


Global electric vehicle sales



Source: BNEF, Marklines. Totals include BEVs and PHEVs. Includes highway-capable passenger vehicles. Excludes low-speed EVs, buses and other commercial vehicles. South Korean EV sales prior to 2016 are excluded. The excluded data does not have a material impact on the results.

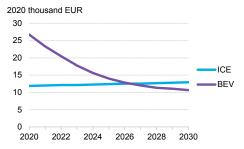
Year of expected upfront price parity for BEVs vs. ICEs



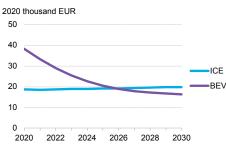
Source: BNEF. Note: Includes direct manufacturing cost and additional cost. Tax not included. Might vary by country depending on local policy.

Estimated pre-tax retail prices for ICE and BEV in Europe

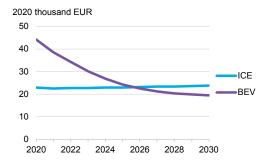
B-segment



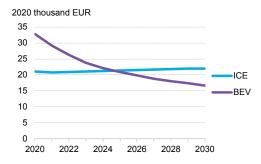
C-segment



SUV-C



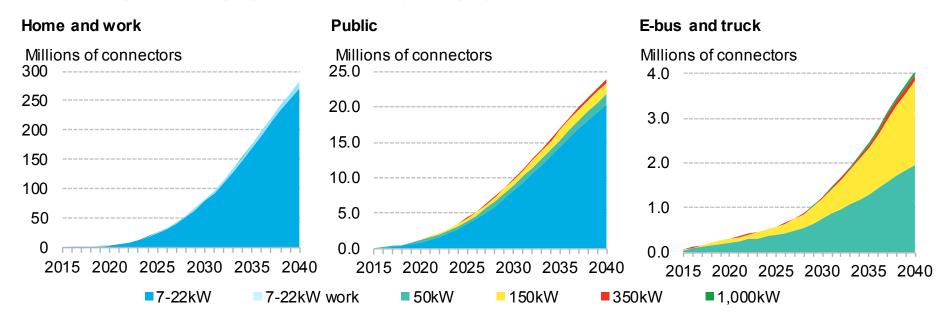
Light van



Source: BNEF. Note: Includes direct manufacturing cost and additional cost (see figure 12). Tax not included. Might vary by country depending on local policy.

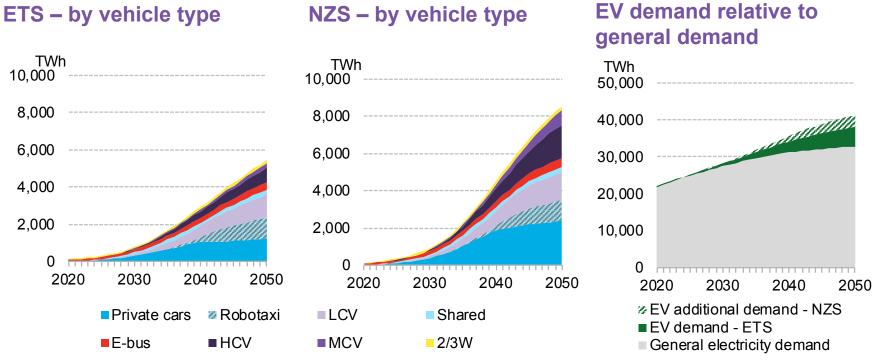
309 million electric vehicle chargers required by 2040

Cumulative global charging infrastructure by category – ETS



Source: BNEF. Note: Light commercial EVs are considered within home and public infrastructure.

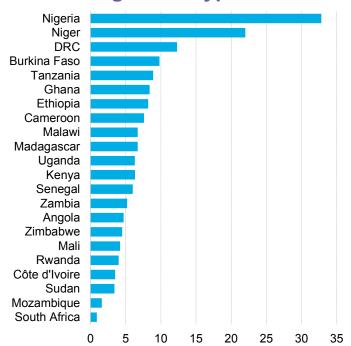
EV Electricity demand is 14~24% of global electricity demand by 2050



Source: BNEF. Note: General electricity demand is from BNEF's 2020 New Energy Outlook. 'Shared' is shared mobility vehicles.

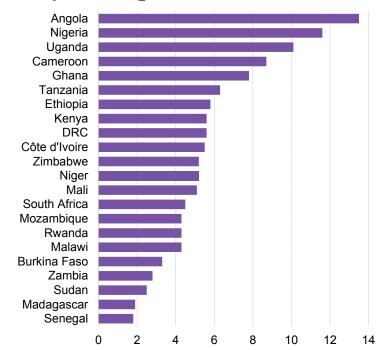
Electricity is unstable in Africa

Number of outages in a typical month

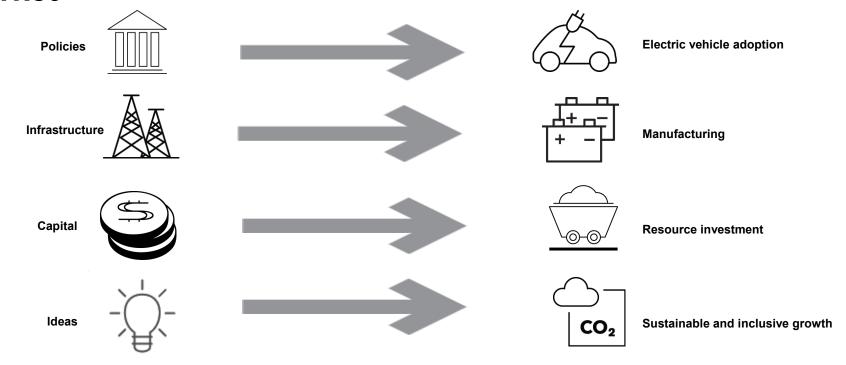


Source: World Bank, BNEF. Note: Data refers to latest available for country.

Hours per outage



Capitalizing on the next trillion-dollar market



Copyright and disclaimer

Copyright

© Bloomberg Finance L.P. 2021. This publication is the copyright of Bloomberg Finance L.P. in connection with BloombergNEF. No portion of this document may be photocopied, reproduced, scanned into an electronic system or transmitted, forwarded or distributed in any way without prior consent of BloombergNEF.

Disclaimer

The BloombergNEF ("BNEF"), service/information is derived from selected public sources. Bloomberg Finance L.P. and its affiliates, in providing the service/information, believe that the information it uses comes from reliable sources, but do not guarantee the accuracy or completeness of this information, which is subject to change without notice, and nothing in this document shall be construed as such a guarantee. The statements in this service/document reflect the current judgment of the authors of the relevant articles or features, and do not necessarily reflect the opinion of Bloomberg Finance L.P., Bloomberg L.P. or any of their affiliates ("Bloomberg"). Bloomberg disclaims any liability arising from use of this document, its contents and/or this service. Nothing herein shall constitute or be construed as an offering of financial instruments or as investment advice or recommendations by Bloomberg of an investment or other strategy (e.g., whether or not to "buy", "sell", or "hold" an investment). The information available through this service is not based on consideration of a subscriber's individual circumstances and should not be considered as information sufficient upon which to base an investment decision. You should determine on your own whether you agree with the content. This service should not be construed as tax or accounting advice or as a service designed to facilitate any subscriber's compliance with its tax, accounting or other legal obligations. Employees involved in this service may hold positions in the companies mentioned in the services/information.

The data included in these materials are for illustrative purposes only. The BLOOMBERG TERMINAL service and Bloomberg data products (the "Services") are owned and distributed by Bloomberg Finance L.P. ("BFLP") except (i) in Argentina, Australia and certain jurisdictions in the Pacific islands, Bermuda, China, India, Japan, Korea and New Zealand, where Bloomberg L.P. and its subsidiaries ("BLP") distribute these products, and (ii) in Singapore and the jurisdictions serviced by Bloomberg's Singapore office, where a subsidiary of BFLP distributes these products. BLP provides BFLP and its subsidiaries with global marketing and operational support and service. Certain features, functions, products and services are available only to sophisticated investors and only where permitted. BFLP, BLP and their affiliates do not guarantee the accuracy of prices or other information in the Services. Nothing in the Services shall constitute or be construed as an offering of financial instruments by BFLP, BLP or their affiliates, or as investment advice or recommendations by BFLP, BLP or their affiliates of an investment strategy or whether or not to "buy", "sell" or "hold" an investment. Information available via the Services should not be considered as information sufficient upon which to base an investment decision. The following are trademarks and service marks of BFLP, a Delaware limited partnership, or its subsidiaries: BLOOMBERG, BLOOMBERG ANYWHERE, BLOOMBERG MARKETS, BLOOMBERG NEWS, BLOOMBERG PROFESSIONAL, BLOOMBERG TERMINAL and BLOOMBERG.COM. Absence of any trademark or service mark from this list does not waive Bloomberg's intellectual property rights in that name, mark or logo. All rights reserved. © 2021 Bloomberg.

BloombergNEF (BNEF) is a strategic research provider covering global commodity markets and the disruptive technologies driving the transition to a low-carbon economy.

Our expert coverage assesses pathways for the power, transport, industry, buildings and agriculture sectors to adapt to the energy transition.

We help commodity trading, corporate strategy, finance and policy professionals navigate change and generate opportunities.

Get the app



On IOS + Android about.bnef.com/mobile

BloombergNEF

Kwasi Ampofo

kampofo1@bloomberg.net

Client enquiries:

Bloomberg Terminal: press < Help> key twice

Email: support.bnef@bloomberg.net

Learn more:

about.bnef.com | @BloombergNEF