

Table of Contents

- 3. Techniques to Practice
- 4. How to Make a Wire Animal
- 5. How to Make a Wire Person
 - 6. How to a Wire Chain
 - 7. Wire Jewelry Basics
- 8. Wire Jewelry Symmetry Basics
- 9. How to Make A Simple Wire Cross
 - 10. Wire Pendants with Extras
 - 11. Wire Pendants-Other
- 12. Wire Pendants Attaching Objects
 - 13. Make a Simple Safe Wire Ring

14.

15.

The information and techniques in this book are only a beginning.

Use your observation skills and imagination to design your own lessons.

Be safe! Have fun!



Getting Wired_Basic Wire Sculpture Techniques ♥ Copyright © All Rights reserved ♥"Mo" M.C.Gillis

This may be copied for personal use & sharing, not for commercial use.

Contact artist, mo@expandingheart.com, to give feedback or negotiate commercial & non-profit agreements.

More downloads at www.expandingheart.com & www.awesomeartists.com.

Wire Techniques to Practice.



Please practice safety when using wire. Never use wire near electricity.



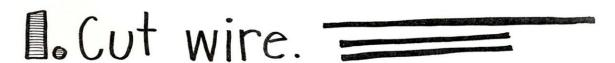
I never put wire near my eyes, ears, nose or mouth.



I never tie or wrap wire on my body.



How to Make a Wire Animal

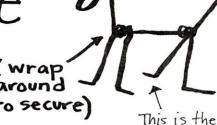


2. Bend wire to shape body.




Wrap legs around the body until secure (tight enough to stand).

5. Twist wire together. (wrap to secure)



Coptional:
Add more

detail and Volume.



This is a simple start. Double wires and twist together to make strongeror add more wires to the frame.

Please practice safety when using wire. Never use wire near electricity.



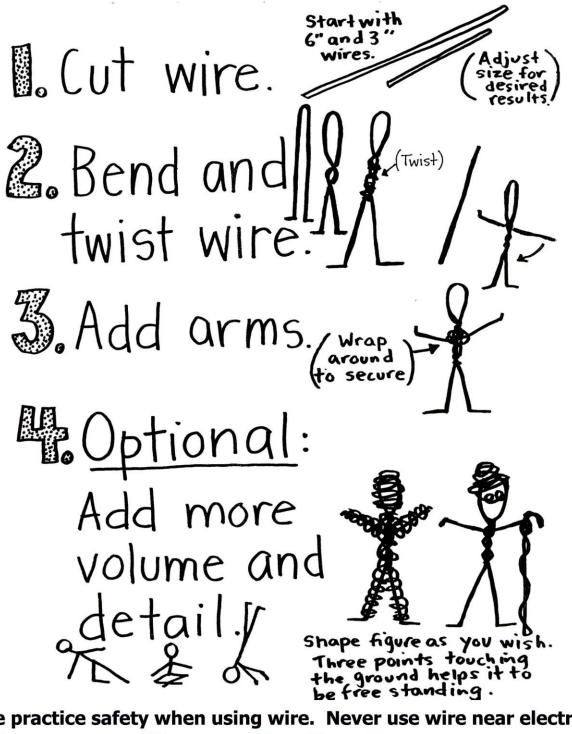
I never put wire near my eyes, ears, nose or mouth.



I never tie or wrap wire on my body.



How to Make a Wire Person



Please practice safety when using wire. Never use wire near electricity.



I never put wire near my eyes, ears, nose or mouth.

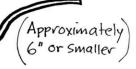


I never tie or wrap wire on my body.



How to Make a Wire Chain.


Cut wire.

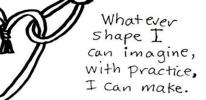


2. Twist ends together.

3. Bend to the shape you want.







Please practice safety when using wire. Never use wire near electricity.



I never put wire near my eyes, ears, nose or mouth.




I never tie or wrap wire on my body.

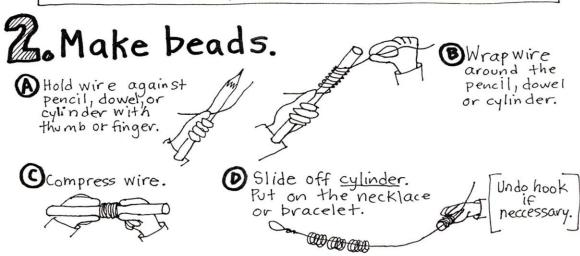


Wire Jewelry Basics.

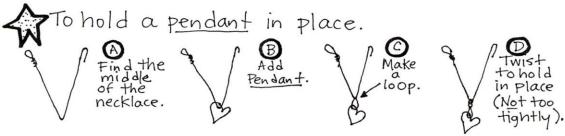
Make a necklace or bracelet using the hook and eye method.



Affirmation for safety: I will not tie wire to my body. I will use the hook and I method because I practice safety.



Continue making and adding beads.
Consider color scheme. See color wheel.



Please practice safety when using wire. Never use wire near electricity.



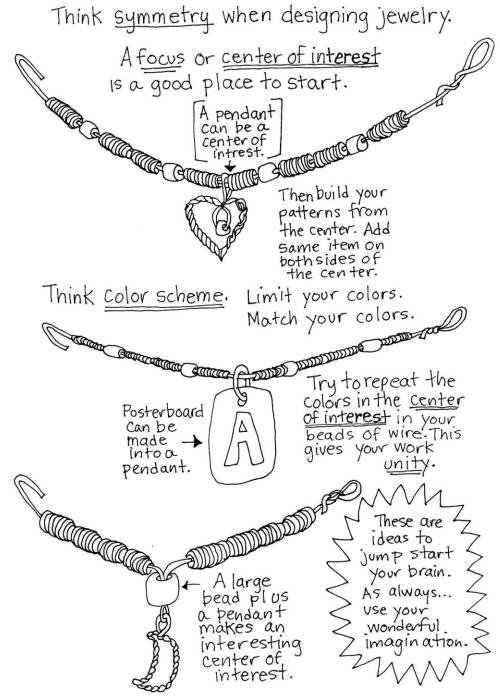
I never put wire near my eyes, ears, nose or mouth.



I never tie or wrap wire on my body.



Wire Jewelry Symmetry Basics.



Please practice safety when using wire. Never use wire near electricity.



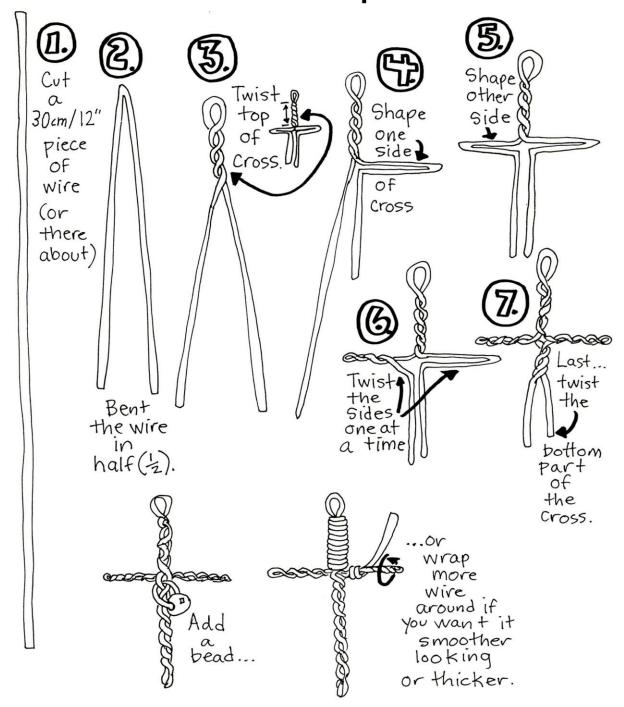
I never put wire near my eyes, ears, nose or mouth.



I never tie or wrap wire on my body.



How to Make A Simple Wire Cross



Please practice safety when using wire. Never use wire near electricity.



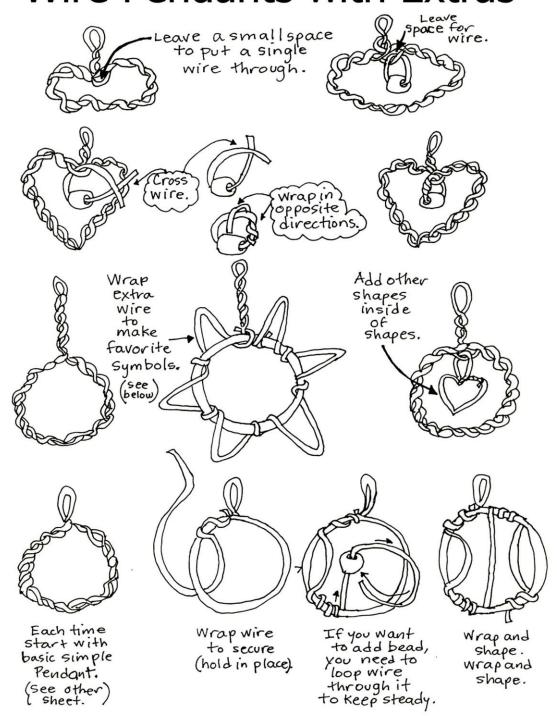
I never put wire near my eyes, ears, nose or mouth.



I never tie or wrap wire on my body.



Wire Pendants with Extras



Please practice safety when using wire. Never use wire near electricity.













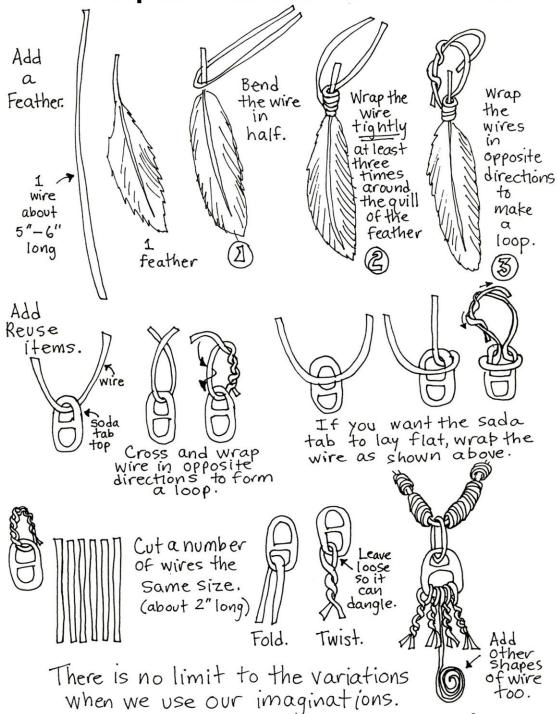




I never put wire near my eyes, ears, nose or mouth.

I never tie or wrap wire on my body.

Simple Pendants - Other



Please practice safety when using wire. Never use wire near electricity.



I never put wire near my eyes, ears, nose or mouth.

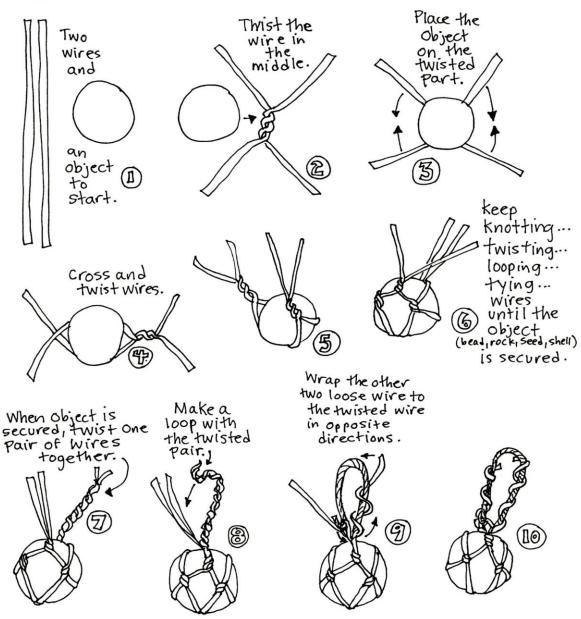


I never tie or wrap wire on my body.



Wire Pendants - Attaching Objects

If there's no hole... and nothing soft to wrap wire around or attach to, we need to make a tight net to hold our object.



Please practice safety when using wire. Never use wire near electricity.



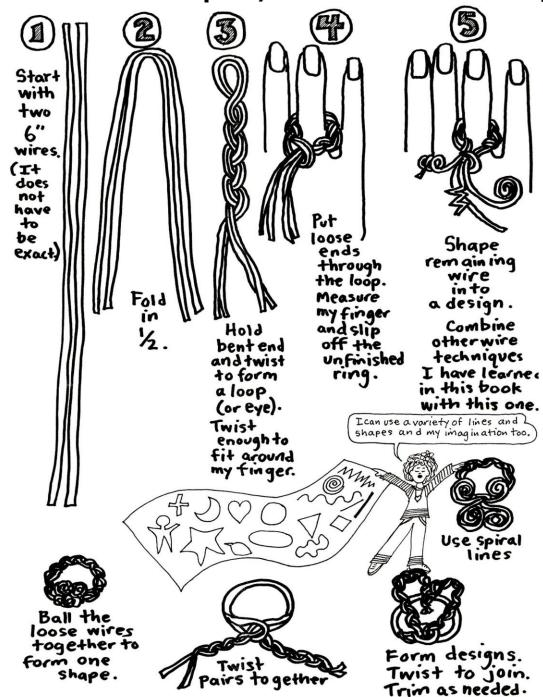
I never put wire near my eyes, ears, nose or mouth.



I never tie or wrap wire on my body.



Make a Simple, Safe Wire Ring



Please practice safety when using wire. Never use wire near electricity.



I never put wire near my eyes, ears, nose or mouth.



I never tie or wrap wire on my body.

