
#### **Terrific Tactile Texture**

Texture is an Element of Art, of Design. With a board or hard surface, glue, and a collection of reuse items you can Make Your Own Texture Boards. The size & shape is up to you.



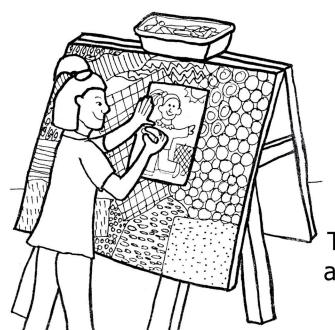


Terrific, Tactile Texture ♥ Copyright © All Rights reserved ♥"Mo" M.C.Gillis

This may be copied for personal use & sharing, not for commercial use.

Contact artist, mo@expandingheart.com, to give feedback or negotiate commercial & non-profit agreements.

More downloads at www.expandingheart.org.



How to Use a

# TEXTURE BOARD

There are many ways to add texture to an image.
This is just one idea.
Make up your own.

#### Draw an image.

Learn how to draw a better image by using the ABCs of Art, also known as the elements & principles of design. Find this & other essential information for artists at <a href="https://www.awesomeartists.com">www.awesomeartists.com</a>.



### Add texture.

Place your paper on top of a textured object or a texture board, and color. A soft writing instrument will work; crayon works best. Some textured objects work better than others. Why not experiment?





Terrific, Tactile Texture ♥ Copyright © All Rights reserved ♥ "Mo" M.C.Gillis

This may be copied for personal use & sharing, not for commercial use.

Contact artist, mo@expandingheart.com, to give feedback or negotiate commercial & non-profit agreements.

More downloads at www.expandingheart.org.

## Drawing with Texture 1. I picture in my mind (visualize) what I want to draw.

- 2. I place a paper on top of the texture I want to use, and hold firmly.
- 3. I draw and color. I can use one or many textures in the same drawing.





Give Paper a Texture Treatment

1. Place paper on top of texture. Color (rub) the whole paper to create a uniform, even textured surface.

2. Remove paper from texture board or item, and place on a smooth work area.

3. Draw a line design or write a message on the textured paper.





Terrific, Tactile Texture 

Copyright © All Rights reserved 


"Mo" M.C.Gillis

This may be copied for personal use & sharing, not for commercial use.


Contact artist, mo@expandingheart.com, to give feedback or negotiate commercial & non-profit agreements.

More downloads at www.expandingheart.org.

### HOW MANY DIFFERENT WAYS CAN YOU APPLY TEXTURE SAMPLERS???



TEXTURED PAPER CAN BE PREPARED AND USED FOR COLLAGE AND CARDS.



Terrific, Tactile Texture ♥ Copyright © All Rights reserved ♥"Mo" M.C.Gillis

This may be copied for personal use & sharing, not for commercial use.

Contact artist, mo@expandingheart.com, to give feedback or negotiate commercial & non-profit agreements.

More downloads at www.expandingheart.org.