

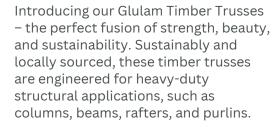
AKAKYA®

www.fitoutz.com



PERGOLAS & GAZEBOS

A K A K Y A



Our glulam timber trusses are an architect's dream. Their versatility makes them the perfect complement to a wide array of designs, from traditional to contemporary. Whether you're crafting a cozy gazebo, an inviting pergola, a lively brewery, a charming bar, or a picturesque restaurant, our trusses will enhance the aesthetic while providing a robust foundation.

Imagine your space adorned with the rich, grainy textures of wood, basking in its natural glow. Picture a structure that not only stands strong against the elements but also embodies the essence of nature in every line and curve.



















INTRODUCING OUR VISIONARY DIRECTOR


Ar Ann James

Leading our company with unmatched expertise is Ar. Ann James, an acclaimed architect known for her attention to detail and innovative approach to design and build. Ann's mastery in working with timber, particularly glulam timber, allows her to create structures that are not only visually stunning but also robust and enduring.

Ann's architectural journey is marked by her exceptional ability to blend traditional craftsmanship with modern innovation. Her profound knowledge of glulam timber and its structural applications ensures that every project she undertakes is a masterpiece, reflecting both beauty and functionality. Under her direction, our designs stand out for their originality and precision, setting new benchmarks in the industry.

With Ann's visionary leadership, our company has excelled, consistently delivering projects that exceed expectations. Her passion, creativity, and dedication are the driving forces behind our success. We are privileged to have such a talented and inspiring woman leading our team, shaping the future of timber in architecture & solutions.

www.fitoutz.com







AKAKYA Series – 'Elegance Meets Security in Every Detail'

Experience the ultimate combination of aesthetic appeal and safety with the AKAKYA Series. Our premium lift-slide TIMBER doors, crafted from the finest timber selections, bring unparalleled luxury and adaptability to your abode. Redefine your space with our exquisite range designed for both grand and cozy environments.

Product Features:

Premium Material Quality: Each door is meticulously carved from top-grade timber, ensuring a natural and elegant appearance.

Size Versatility: With options ranging from 2 to 11 feet in width, AKAKYA PLUS doors accommodate any space, large or small

Heavy-Duty Performance: Designed to support up to 500 kilograms, these doors withstand substantial weight without compromising on style.

Ergonomic Handle Placement: Choose from various handle heights for a door that not only looks good but feels right.

Advanced Functionality:

Self-Cleaning Rollers & Adjustable Bogie Wheels: Guaranteeing smooth operation time after time.

Soft Close Function: No more slamming doors, just smooth, silent closure.

Night Vents: Enjoy a gentle breeze with our easy-to-use night vents.

AEROMAT flex System: For superior indoor air quality without compromising security.

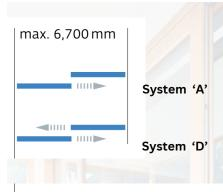
Security Feature: Lockable handles on both inside and outside, providing extra safety and control.

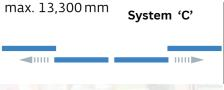
AKAKYA PLUS doors are more than an entrance; they're a statement. Our doors are designed for seamless integration into your smart home ecosystem, allowing you to control access with the push of a button. The advanced technology ensures that your home stays well-insulated from noise and weather, while offering an elegant, natural look that elevates the overall design of any room.





Product overview.






Opening type	Lift-Slide
Profile	Timber
Sash width in mm	650 - 3335
Sash height in mm	1175 - 3325
Sash weight in kg maximum	150, 250, 400 & 500
Handle position	Variable
SOFT CLOSE function	Available
Night vent	Available
AEROMAT flex	Available
Motorised drives	Available except 150 Kgs

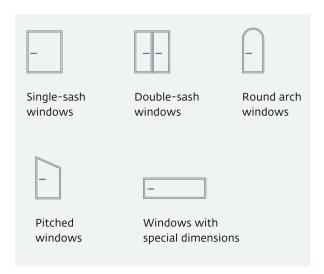






Product overview

Countless possibilities with Tilt & Turn



Elevate the essence of modern architectural design with **AKAKYA Tilt & Turn** Window Systems. Our sophisticated solutions upgrade the conventional concept of windows by combining timeless timber with innovative functionality. AKAKYA systems bring unparalleled room comfort to timber tilt and turn windows, ensuring resilience, user-friendly operation, and all-around protection.

Product Features:

Security: Featuring robust locking points for heightened protection against forced entry, your home's safety is significantly enhanced.

Energy Efficiency: Expertly engineered sealing technology keeps warmth inside, augmenting your home's comfort and energy conservation.


Ease of Operation: Our advanced mechanisms, ensure consistently smooth operation with automatic adjustments for a perfect seal every time.

Elegant Design: AKAKYA systems offer a refined aesthetic with hardware that seamlessly integrates into the timber profiles, maintaining the beauty of your windows.

Smart Home Integration: Ready for the future, our systems are compatible with smart home technology, allowing for app-based monitoring and effortless fingertip control.


Longevity: Built to last, the robust construction of our systems is suited for heavy-duty use, ensuring that your timber windows remain a lasting feature of your home.

Select **AKAKYA Tilt & Turn** Window Systems for your timber windows to infuse your living space with elegance, advanced functionality, and fortified security, all while championing environmental consciousness.



www.fitoutz.com









+91 98 86 70 00 75, sk@fitoutz.com, Bangalore, KA, INDIA