
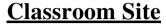


# Eyelash Technology 2024



# We are Approved By:

- The State of Connecticut Department of Health Services 410 Capitol Ave. Hartford, CT. 06134 Phone: 860-509-7569
- The State of Connecticut Office of Higher Education 450 Columbus Boulevard, Suite 707 Hartford, CT 06103-1841 Phone:860-947-1816
- Licensed by Ledge Light Health District 216 Broad Street New London, CT 06320. Phone: 860-448-4882






Salon • Academy • Boutique

153 Bank Street New London, CT. 06320 860-449-3566 lashesbylee528@gmail.com

### **Main Campus**

190 State Street
New London, CT. 06320
860-694-8338
kmurphy@bravadoacademy.com
www.Bravadoacademy.com



We offer LashTech <u>Licensing</u>
Program, which is required to
become a <u>Licensed Lash Tech</u> vs a
certificate program, which does not
meet the criteria for CT. Licensing

# **Lash Instructor**



Certified Lash Trainer for 6 years, dual licensed Lash Technician and Tattoo Artist/PMU. 5x certified in Lash Extensions and Master lash artist with Lavish Lashes, LLC and Bravado Academy teaching Basic/Advanced Classic lash extensions and Classic Mastery-Volume Blends/Advanced Volume and Lash Lift & Tint.

# **Admission Requirements**

- Registration Fee- \$100.00 Non-Refundable.
- **Down payment** \$1,000.00 Non-Refundable.
- Completed application form
- Proof of Identification
  - Copy of Social Security Card
  - If you have HSD from a foreign country, you must submit notarized translation and copy of the original of your HSD
  - If you changed your maiden name, you must submit copy of Marriage Certificate
  - Proof of address
  - Photo Identification
  - Passport
  - Green Card (both sides)

#### **ENROLLMENT PROCESS**

- Submit application.
- Pay invoiced \$100.00 registration fee. (non-refundable)
- Pay invoiced \$1,000.00 for books & equipment. (non-refundable)
- Sign enrollment agreement
- Receive your welcome letter with online access code and class syllabus via EMAIL.
- Kits are received on the first day of in-person class.



# **Tuition and Fees**

• Tuition: \$2,440.00

• Registration: \$100.00

• Books: \$50.00

• Equipment: \$650.00

Total: \$3,240.00

# Financial Assistance

Bravado Academy is a private school and therefore, is unable to accept government. financial aid.

We do offer payment plans.

Grants may be available to those who qualify.

For more information on applying for WIOA Grants,

Please contact:

American Job Center
WIOA Program
Workforce Innovation and Opportunity Act
https://www.dol.gov/agencies/eta/reentry
Phone: 860-263-6000

## **Payment Plan:**

After making your payment of \$100.00 for registration and \$1,000.00 down payment at enrollment, the remaining balance of \$2,140.00 is due.

The balance can be paid as followed:

Day Program: Two weekly installments of \$1,070.00

Evening Program: Three weekly installments of \$713.33

BALANCE MUST BE PAID BEFORE THE LAST DAY OF CLASS IN ORDER TO RECEIVE YOUR DIPLOMA.





# **Class Start Dates**

Applicants must enroll at least 2 weeks in advance

#### **Day Program**

Monday to Friday 9:30 - 3:30 (25 hours a wk.)

Week One - Online Theory Week Two -In person

#### 2024 Day Program Start Dates

Jan 22nd Feb 5th Feb 26th March 18th April 1st April 15th April 29th May 13th June 3rd June 17th July 1st July 15th July 29th August 12th August 26th Sept 9th Sept 23rd

Oct 7th

Oct 21st

Nov 4th

Nov 18th Dec 2nd

Dec 9th

#### Content Area 50 Hours

- Eye and Eyelash Anatomy and Physiology 2
- Eye and Eyelid Diseases and Disorders of the Eye 2
- Cosmetic chemistry Ingredients and Product Knowledge 2
- Sterilization, Sanitation and Bacteriology 2
- Management, Laws, Communication and Ethics 2
- Eye & Eyelash 2
- Application of False Eyelash and Sales Product Knowledge 2
- Lash Lifts Lash Tints, Lash Perms, Applications and Chemistry 5
- Classic, Volume, Stacking, Hybrid Lash Application 5
- Clinical Evolution of client, Record Keeping, and Treatment
- Procedure & Clinic Hours 25

## Classes are available in English and Spanish

#### Custom schedule are also Available

#### **Evening Program**

Monday to Friday 5:00pm-9:30pm (20 hours a wk.)

Week One- Online Theory only Week Two- In-Person Week Three- In-Person (Monday to Wednesday.)

#### **2024 Evening Program Start Dates**

Jan 2nd Jan 22nd Feb 12th March 4th March 25th April 15th May 6th May 28th June 17th July 8th July 29th Aug 19th Sept 16th Sept 30th Oct 21st Nov 12th Dec 2nd

#### Week I:

Orientation, History + Opportunities, Professional Image, Life Skill, Communication, Infection Control. Anatomy

+ Physiology

#### Week II:

Eye and Eyelash Diseases + Disorders, Lash Lift Lash Tints, Lash Per, Volume, Stacking, Salon Business, Business Planning, Clinic

#### Week III:

Clinical Toxicology of Lash Products and Adhesive's, Lash Enhancements, Seeking Employment, Resume

#### Week IV:

Client theory, Creative Touch, Clinic

#### Week IV:

State Laws Ethics', practices, surrounding Eyelash, On the Job, Portfolio Development, Final Exams This program is delivered in a hybrid system. Theory instruction is done partly online and partly in class. All clinical instruction is residential (in class)



Due to the inherent risks associated when working around the eyes, safely applying eyelash extensions requires you to meet the following physical requirements:

#### **Good Dexterity and Steady Hands**

Most people are not accustomed to manipulating sharp objects (like the tweezers used in apply eyelash extensions) with both hands at the same time, so you will need to train your hands to maintain good control at all times in order to apply eyelash extensions safely.

#### **Keen Eyesight (Both Acuity and Depth Perception**

Please keep in mind magnification can distort your depth perception and it is possible that it may not compensate for a lack of keen vision. We highly recommend you have your vision checked for acuity and depth perception prior to taking a class and applying

#### **Good Visual Spatial Ability**


Spatial ability a cognitive skill and the innate ability to interpret and visualize the relationship of one object to another. Applying eyelash extensions require the ability to perceive and visualize various angles where you can pick up and attach the eyelash extensions with precision that are becoming. Our exemplary training will provide you with the theory and technical training needed to perform the intricate eyelash extensions application process. Ideal candidates for learning the lash extensions procedure should possess the physical requirements above, as well as patience, great attention to detail and a commitment to practicing.




# What's in my Lash kit?

- 1 Lavish Lashes Roll-Up Bag
- 1 Case of Bold Minks Sample Case
- .15 Thickness, Light Brown (Classic Curl 11mm)
- .15 Thickness, Black, Mixed Length (Glamour Curl 8mm, 9mm, 10mm, 11mm, 12mm, 13mm, 14mm, 15mm)
- .15 Thickness, Black, Lower Lashes (Classic Curl 6mm, 7mm)
- 1 Salinaax Eyewash Irrigation Solution
- 1 Lavish Lashes Contact Lenses Case
- 1 Lavish Lashes Lash and Brow Cleanser (1 fl. oz)
- 1 Lavish Lashes Gel Pen
- 1 Lavish Lashes Mini Pocket Mirror
- 1 Lavish Lashes Compact Capped Lash Brush/Comb
- 1 pack of Lavish Lashes Sugar Free Wintergreen Mints
- 1 Lavish Lashes Hand Sanitizer (0.5 oz)
- 1 3M Surgical Tape
- 1 Dynarex Gentle Tape
- 1 3M Silicone Tape
- 1 pack of Lavish Lashes Anti-Wrinkle Fiberless Gel Patches w/ Aloe Vera (1 application, 2 eye patches)
- 1 Lavish Lashes Perfect Form Lash & Lid Patches Rosehip Gel Formula
- (1 application, 2 eye patches, 1 for upper eye+1 for lower eye)
- 1 Lavish Lashes Perfect Form 2 Lash and Lid Patches Aloe Gel Formula (2 applications, 4 eye patches)
- 1 Lavish Lashes Perfect Form Upper Eyelid Patches Aloe Gel Formula (2 applications, 4 eye patches)
- 1 Lavish Lashes Disposable Applicator Variety Pack (50 ct.)
- 1 Lavish Lashes Tweezer Sleeve (Clean/Dirty Pouch)
- 1 Lavish Lashes SwipePoint<sup>TM</sup> Straight Tweezer (SWP-ST-12) + 1 Disposable Tip
- 1 Lavish Lashes Curved Tweezer (LL-CU-14)
- 1 Lavish Lashes Glass Curved Lash & Adhesive Platform \*NEW
- 1 Lavish Lashes Mini Curved Scissors
- 3 Disposable Adhesive Ring Cups (Small Cup, Large Cup, & Dual Ring Cup)
- 1 Lavish Lashes Elite Bond (3 ml)
- 1 Lavish Lashes Pro Adhesive Remover (5 ml)
- 1 Lavish Lashes Lash Tray Replacement Backing Card







# Graduation

# Graduation Requirements

- 80% GPA.
- Completion of 50 hours
- Complied with all tuition financial obligations

## What happens when you graduate

Student will receive a diploma and have the necessary requirements to become a Connecticut Licensed an Eyelash Technician.

The student is responsible for applying for their license with the CT Dept of Health and the license fee of \$100.00













