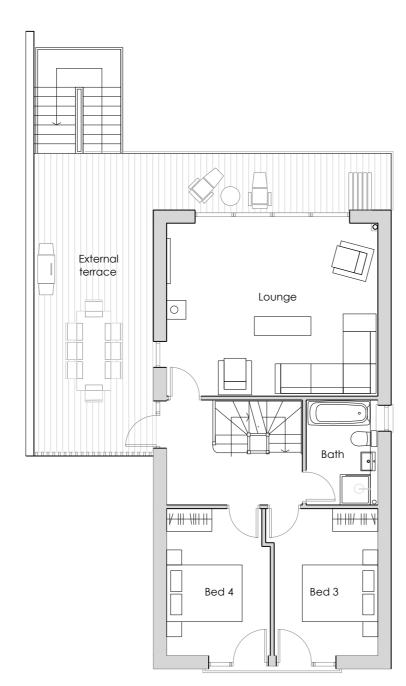


GROUND FLOOR PLAN

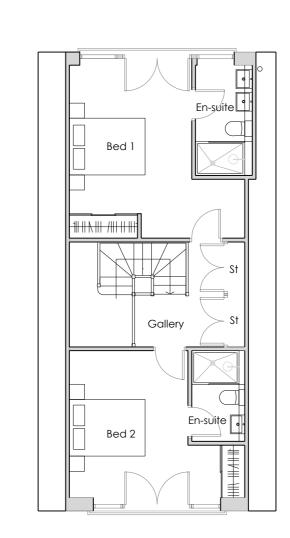


FRONT ELEVATION





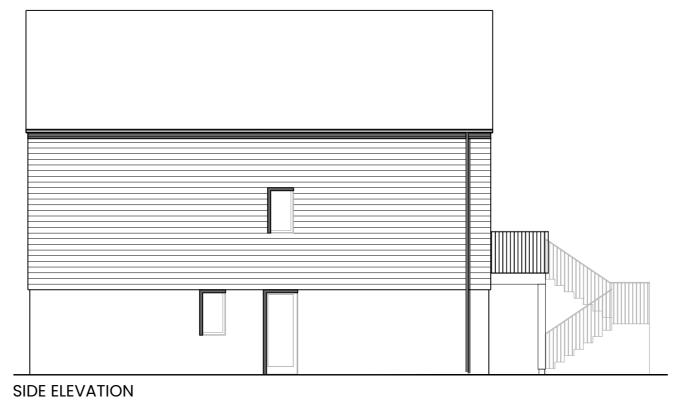
FIRST FLOOR PLAN



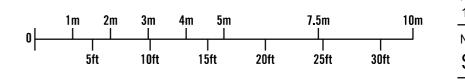
SECOND FLOOR PLAN



SIDE ELEVATION



AS: 6 OPP: 5



Rev Date By Chk Description
P01 23.06.2023 SC CG First Issue

This line should measure 60mm when printed correctly

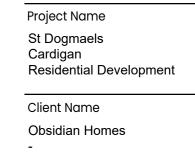
This drawing is the copyright of Roberts Limbrick Ltd and should not be reproduced in whole or in part or used in any manner whatsoever without their written permission.

Responsibility is not accepted for errors made by others in scaling from this drawing. Use only figured dimensions and report any discrepancies or omissions to the Architect immediately.



03333 405 500 mail@robertslimbrick.com robertslimbrick.com

Registered Office: England No. 06658029



Drawing Title
Type A
Plans & Elevations

1/100- • A2

Scale Project No.

Status S1	Purpose Of Issue Issued for co-ordination
, 0	Vol Level Form Role • XX • ZZ • DR • A
Number SCH10	Revision P01

10498