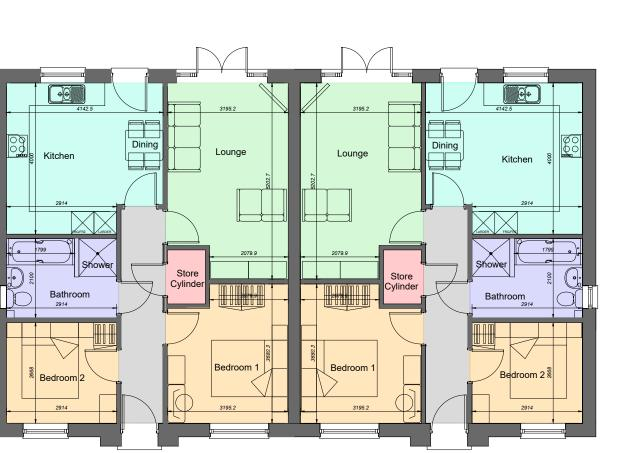
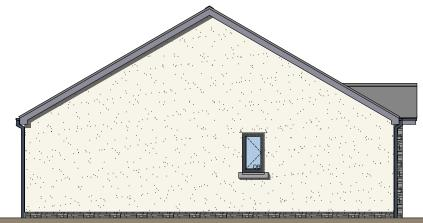


Front Elevation





Rear Elevation




Side Elevation

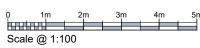


HOUSE TYPE AREA				
M² =	67	Ft² =	721	
	sured betw sterboard integra		ides any	

Ground Floor Plan







CLIENT		
Ateb Gro	up	
JOB TITLE	<u>~P</u>	
	Park, Lamphey.	
DRAWING TITLE	· · ·	
2 Bed 4 F	Person Bungalow	
[67sqm] /	AS & OP	
SCALE @ A3	DATE	DRAWN BY
1:100	Feb '23	WC
JOB NO.	DRAWING NO.	REVISION
2286	4P2B-B-03	-
k	homm Architectural Ltd	
	Architectural Ltd	
10 Gold Tops		
	Architectural Ltd	01633 84497
10 Gold Tops Newport NP20 4PH	Architectural Ltd	01633 84497 ammond-ltd.co.u

subcontractors and suppliers must verify all dimensions on site before commencing any work or making any workshop drawings.