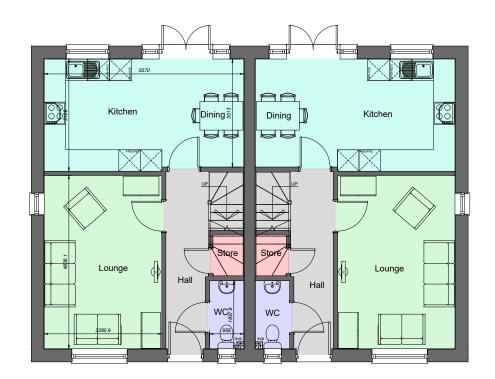
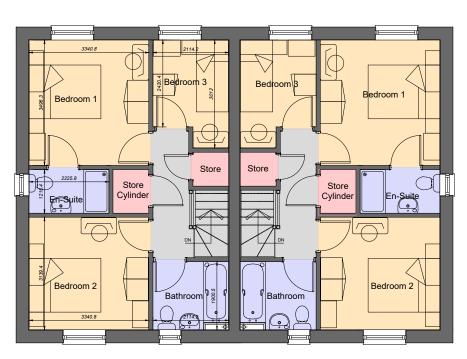


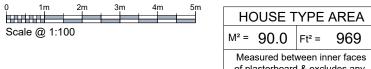
Front Elevation Side Elevation Rear Elevation



Ground Floor Plan



First Floor Plan



Side Elevation

Plots	
2, 3, 43, 44, 45, 46, 58, 59, 60, 61	
58, 59, 60, 61	

Н	DUSE 1	ГҮРЕ	AREA
M² =	90.0	Ft² =	969
	asured bet		

integral garage

REV. DESCRIF	PTION	DATE		
CLIENT Ateb Grou	p			
JOB TITLE Cleggars Park, Lamphey.				
3 Bed 5 Person Semi-Detached House [90sqm]				
SCALE @ A3	DATE	DRAWN BY		
1:100/200	Feb '23	WC		
JOB NO.	DRAWING NO.	REVISION		
2286	5P3B-SDH-01	-		



10 Gold Tops Newport NP20 4PH

t. 01633 844970 e. info@hammond-ltd.co.uk

www.hammond-ltd.co.uk

© Hammond Architectural Limited 2023 Figured dimensions must be taken in preference to scaled dimensions and any discrepancies are to be referred to Hammond Architectural Ltd. Contractors, subcontractors and suppliers must verify all dimensions on site before commencing any work or making any workshop drawings.