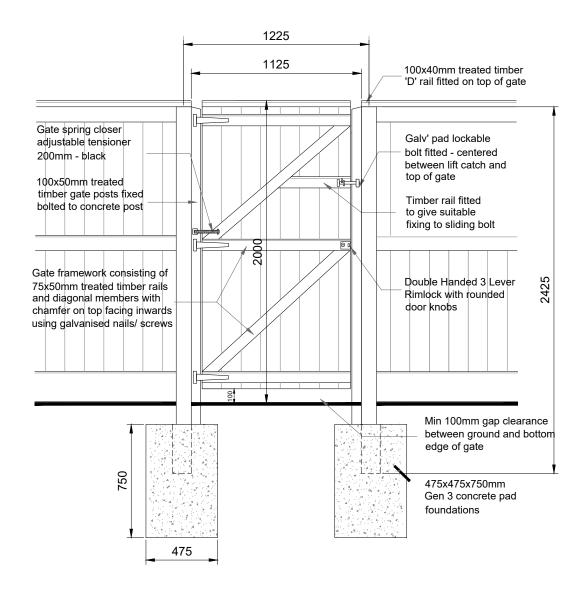
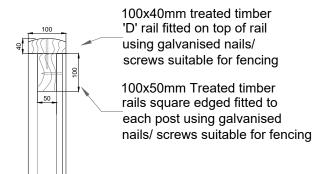
### TYPICAL TIMBER GATE DETAILING & FENCING FIXING SPECIFICATION

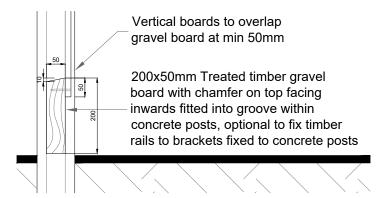


## Typical Timber Gate Detail Scale: 1:25

Note: Contractor to provide details of pre-cast reinforced concrete post type including fixing method




'D' Rail Detail Scale:1:10



### Gravel Board Detail Scale:1:10

Galvanised nails/ screws to be fixed to each timber board onto timber rail and not to be fixed to board behind - to allow expansion of timber boards

# Shiplap Fixing Detail Scale:1:10



Rail Detail Scale:1:10

Note: Drawings to be read in conjunction with the Schedule of Employer's Requirement's as part of the NBS Specification- All fencing/ gates to comply with Secured by Design requirements

Notes

### TIMBER GATE SPECIFICATION TO B.S 1722-5: 2006 CONCRETE POST SPECIFICATION TO BS EN 12839: 2012

Overall Gate Height: 1855mm.

Boards laid vertically: 150x15mm (1855mm lengths)
25mm overlapping on each board, Tops cut square.
Timber Rails: 75x50mm with chamfered edge to centre rail.
'D' Rail Capping: 100x40mm fitted on top of boards, rail.
Timber Posts: 100x50mm bolt fixed to concrete posts
Preservative Measures: Treated timber suitable for fencing / gates

Fixings: Galvanized ironmongery, nails, screws suitable for gates.

REV. DESCRIPTION DATE CLIENT **Obsidian Developments** DRAWING TITLE **External Details** 2m Close Board Fence with Concrete Posts SCALE DRAWN BY 1:20/1:5@A3 April '25 HA Ltd DRAWING NO. REVISION TYPE 2445-D05 PLN



10 Gold Tops Newport NP20 4PH

t. 01633 844970 e. info@hammond-ltd.co.uk

#### www.hammond-ltd.co.uk

© Hammond Architectural Limited 2025 Figured dimensions must be taken in preference to scaled dimensions and any discrepancies are to be referred to Hammond Architectural Ltd. Contractors, subcontractors and suppliers must verify air dimensions on site perfore commencing any work or making any workshop drawings.