Insect Game Board

This game includes:


- 2 options for the game board (1 smaller and 1 bigger)
- Movement cards and die
- Playing pieces

Prep Instructions:

- Smaller game board- print the single page game board on card stock.
- Larger game board- print the 2 pages on card stock and tape the 2 pieces together with clear tape.
- Print the playing pieces, cards, and/or die.

How To Play:


- Each player selects a playing piece.
- The first player rolls the movement die/picks a card and moves their playing piece to the first available flower of that color.
- The next player does the same.
- If another player is already on the color flower you roll, you
 move your playing piece to the next available flower of that
 color.
- The first one to the flower garden wins!












www.teacherspayteachers.com/Store/Elizabeth-Mccarter


Instructions for Making the Playing Pieces:

- 1. Print on card stock.
- 2. Cut out each playing piece.
- 3. Fold along the middle line.
- 4. Fold the bottom tabs.
- 5. Glue the bottom tabs to each other.



Instructions


- 1. Print 2 copies double-sided on card stock.
- 2. Cut out each playing card.
- 3. Laminate if desired.



www.teacherspayteachers.com/Store/Elizabeth-Mccarter

Instructions

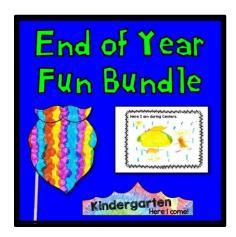
- 1. Print 2 copies double-sided on card stock.
- 2. Cut out each playing card.
- 3. Laminate if desired.

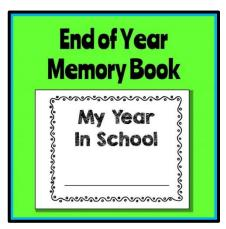


www.teacherspayteachers.com/Store/Elizabeth-Mccarter



End of Year Products












Literacy Products





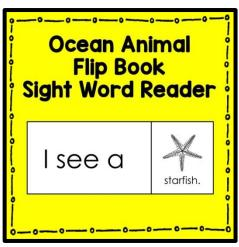








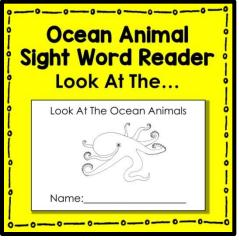




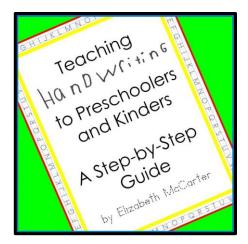











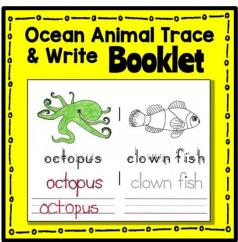
Handwriting Products














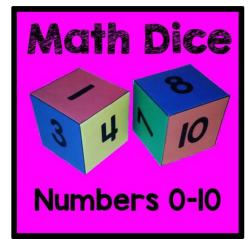
Math Products




















Literacy & Math Products






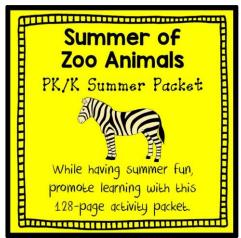







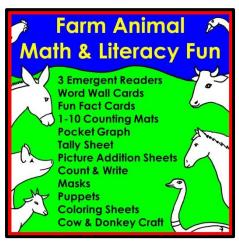














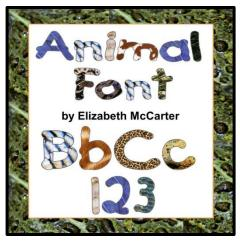
Font Clip Art Products



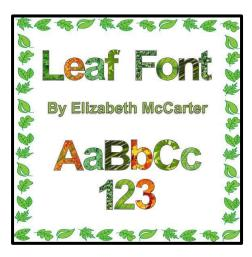


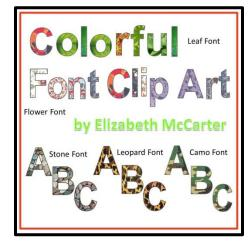






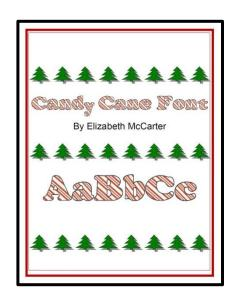





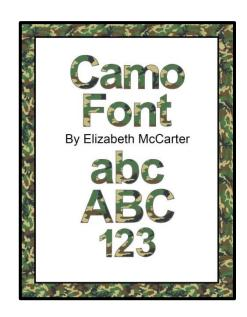





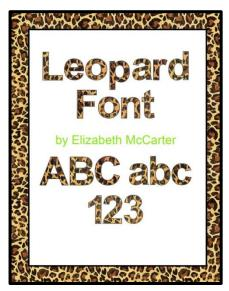
Font Clip Art Products (continued)

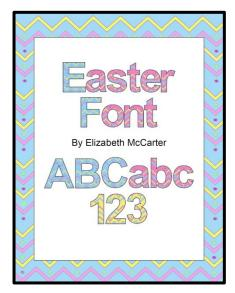














Native American Studies Products


























Native American Studies Products (continued)













Animal Clip Art Products

















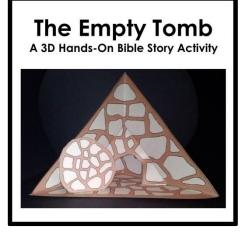




Bible Craft Products




























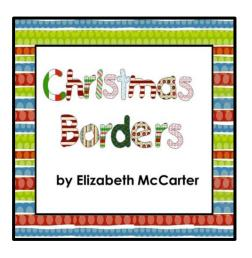


Miscellaneous Products















I would like to thank some skilled font artists for their fabulous fonts!





ZBKidLetters

http://guindo.pntic.mec.es/jmag0042/ZBfonts.html