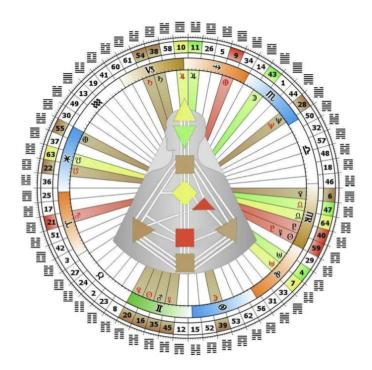
## What Is Human Design?

Human Design is a leading-edge personality assessment tool that shows you your best decision- making strategy, your unique gifts and talents, where you carry your pain, and where you have the greatest potential for great wisdom. It shows you the energetic configuration you were born with. And it reveals the magnificent being you are designed to be.

Understanding your Design will improve your success and effectiveness in the world, and increase your sense of confidence, ease and fulfillment. It can also improve your relationships, your career and business success, and your health.

Human Design is a synthesis of Eastern and Western Astrology, the Chinese l'Ching, The Kabbalah (Tree of Life), the Hindu Chakra System and modern Quantum Physics.

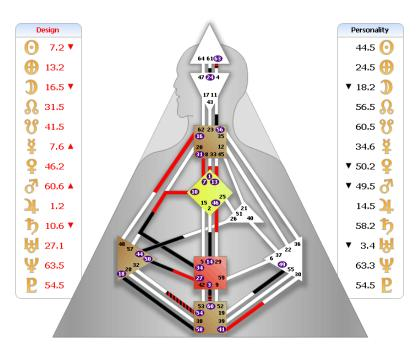


Your Human Design Chart is calculated using your birth date, time and place. An accurate birth time will help ensure an accurate Chart, but if you don't know your exact birth time please request your Chart anyway. Simply indicate as much as you know (if anything) about your birth time.

Even without precise accuracy, your Chart can still be very useful to you. If you wish to have a Full Reading but do not have accurate birth time, I will run your Chart every few hours during your birth date and together we will select the Chart that best fits you.

# What Is A Human Design Chart?

A Human Design Chart (called a Body Graph) represents a snapshot of the astronomical influences present at your precise moment of birth. It is these influences that determine your personality characteristics, the themes in your life, and your chosen path.



It essentially shows the "DNA" of your personality. In that way it is similar to the fixed biological structure we are all born with which is determined by our genetic DNA.

While our environment can affect our nature in many ways, certain characteristics never change. If you have brown eyes, for example, you will always have brown eyes. If you are

male you will always be male (barring surgery). Your genes, in other words, do not change over time. Similarly, your Human Design Chart—which shows the energy configuration you were born with—does not change over time, although the way you express your energies and potentials can change.

Your Human Design Body Graph is a blueprint of the way you uniquely process energy and interact with the world—in other words...the blueprint of who you are.

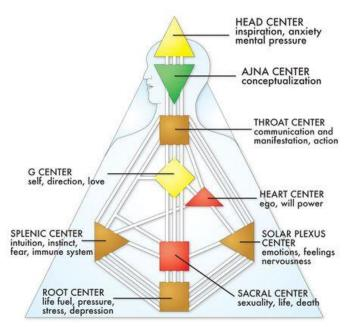
With that in mind, let's take a look at the components of your free Chart and how to understand them. If you haven't requested your free personal Human Design Chart from me yet, click here.

## The Nine Energy Centers

One of the first things you will notice when you look at the large triangular shape on your Chart is that there are nine smaller geometric shapes within that large triangle. There are several triangles and squares, and one diamond shape in the middle of the Chart.

These shapes are called the Nine Centers. Each center carries and manages a certain frequency of energy and relates to specific themes in our lives.

You may notice that some of the centers are colored in and some of them are white. The centers that are colored in are called defined or fixed. Having a center defined means that you have a specific and consistent way of processing that kind of energy in your life.



For example, if you have the diamond in the center of your Chart colored in (it will be yellow) then you have a defined or fixed Identity Center. When your Identity Center is defined, you have a specific and consistent way of thinking about yourself and where you are going with your life.

The white centers are called open or undefined. When you have an open center it means that you don't have a fixed or specific way of processing that energy. Your open centers are your greatest teachers and the deepest source of your wisdom. In your open centers you can process that center's type of energy in many, many different ways. Your experience and understanding of the energy of that center may be unlimited.

For example, the small triangle on the right middle of the chart is called the Will Center. The Will Center is about processing the energy that brings things forth onto the material plane. When you have an Open Will Center, it means that you don't have a specific way of thinking about money and material resources. The gift the open Will Center gives you is the ability to become very wise about making money and knowing what is truly valuable in life.

The significance of YOUR open centers and defined centers, and how their combination forms your unique personality, is explained thoroughly to you during a full Human Design Reading with me.

Here is a brief overview of the Centers, from the top:

Top Triangle – Head Center: Ideas and inspiration

Next Triangle – Ajna Center: Concrete thinking and data processing

Next Square – Throat Center: Communication and manifestation into form

Next Diamond – Identity Center: Love, direction, identity, and place Small

Triangle – Will Center: Will power, value and material things

Large Triangle Right –Solar Plexus Center: Emotional energy

Large Triangle Left – Spleen Center: Intuition, time, and immune system

Square Between Them – Sacral Center: Life force and work force energy

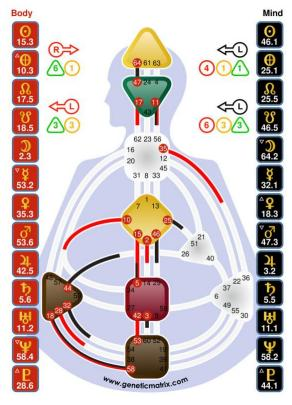
Bottom Square – Root Center: Adrenaline energy

### The Channels and Gates

The next thing you may notice on your Chart is that it is covered with lines, some of them colored red, some black, some half red and black, and some totally white. Lines that span all the way between two centers are called channels. If you have a channel that is completely colored in (any combination of red, black, or half of each) then the centers on either end of

the channel will be defined (colored in). An open (white) center has no fully colored channels attached to it.

There are 36 channels in the Human Design body graph. Each channel has two halves called gates. There are a total of 64 gates (some gates are part



of more than one channel). The 64 gates correlate to the 64 hexagrams in the Chinese l'Ching. Each gate that is active (colored in) on your Chart adds a different "flavor" to your personality.

Gates colored black carry personality traits that you are consciously aware of. For example, if you have the gate 11, The Gate of Ideas, (coming from the lower right side of the Ajna Center towards the Throat) colored black, then you would be consciously aware that you have a lot of ideas! The black gates are derived from the column of black numbers on your body graph Chart, which is calculated from your actual birth date and birth time.

Some of the gates on your body graph are colored red. The red gates are derived from the column of red numbers on your body graph. You may notice that the date above those red numbers is not your actual birth date. This is the date of your "unconscious" personality design. It is 88 astrological degrees earlier than your actual birth date (approximately 3 months). According to Human Design theory, this is the time when your soul fully entered your body before you were born, and when your unconscious personality was formed.

Your red or unconscious gates represent personality traits that you may or may not be consciously aware of. These are traits that many of discover as we travel along the journey of life but, for the most part, we are not always conscious of acting out these personality traits. Unconscious personality traits are completely innocent in their expression through us. You may not be able to control or manipulate your unconscious personality traits.

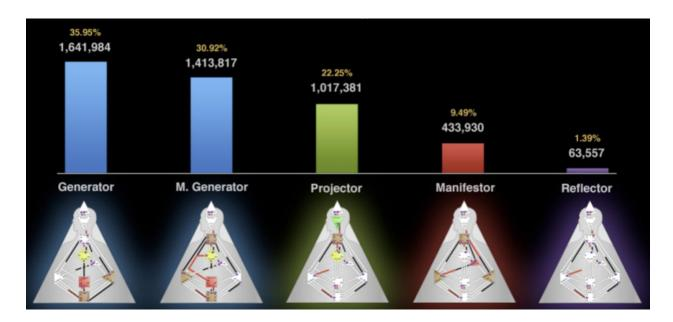
So, for example, if you have the gate 13, The Gate of the Witness, (coming from the upper right side of the Identity Center towards the Throat) as unconscious (red), then you may not be aware that your energy field communicates to others that they are safe to share their secrets with you. You probably have no idea why people come up to you, out of the blue, and tell you their deepest, darkest secrets. But you are also not able to use this gift in a deliberate or manipulative way.

If you have half red and black gates, you express those particular personality aspects both in your conscious and unconscious definition.

A white line or gate simply means that you have that gate open. You will always take in the energy of that gate from the world around you, but its expression through you will be inconsistent and will depend on your environment (specifically....the people around you).

When you look at the numbers on the left side of the body graph, you will see that each gate number has a small raised number next to it. For each gate there are six possible small numbers, or "lines" (1-6). Each line is a further expression of your uniqueness. The lines of the gates do not show on the body graph itself. The meaning of YOUR defined gates and lines is revealed to you during a Human Design Reading. You can also refer to the traditional Chinese I'Ching to gain more insight into each particular gate.

The Types



When you look at the bottom half of your Chart, you will see your type listed. There are five types in the Human Design system. Each type has a specific strategy for making powerful decisions and taking correct action in life. Your type is determined by the definition (channels and centers) in your Chart. Since your type determines your strategy, it is essential that you understand this feature of your design.

Each type plays a critical role in the interaction of the human species. Generators and Manifesting Generators have powerful internal motors to churn out work, Projectors have vision and projective energy to guide, lead and manage, Manifestors are stirring the pot, creating and initiating action to create and manifest new things. Reflectors act as a mirror to society to show us how and what we are doing. If everyone on this planet lived their type and strategy of the design they were given, there would be a lot less struggle and discontentment in the world.

Generators – The Generator has the Sacral motor, the most powerful motor in the Human Design system. This is consistent energy. The motor turns on each morning and runs all day until it burns out at night. The Generator is here to do work. This can be manual work and or creative work and the energy is there to work for long periods of time in a sustained manner. The motor burns out each night and is recharged at night to begin a new each day. The motor needs some degree of physical production to help it burn out by the end of the day or it may be restless at night. This can

interrupt sleep and the recharging process. For the Generator there can be many types of work, the trick is to find work that is inspiring.

**Generator Strategy** – Wait to respond

**Theme: Frustration** 

Manifesting Generators – The Manifesting Generator, like the Generator has the powerful sacral motor that provides consistent energy everyday. This is sustainable energy to work and produce. This production can be manual or creative in nature. It is the consistency and duration that sets the Manifesting Generator and Generators apart from the rest. The difference from a generator is that the Manifesting Generator has a defined and motorized throat. The throat is motorized by energy flowing in a defined channel or series of channels from one of the four centers that are motors. The 4 motor centers are the Sacral, the Will, the Solar Plexus and the Root. This motorized throat adds a degree of initiative and creative energy to the power of the Manifesting Generator. It also adds a degree of speed to the energy. Some Manifesting Generators are very quick to act and respond and get bored if there is not enough going on. Their Manifesting energy is at times pushy and pushes them into thinking they are a Manifestor. They are not a Manifestor, they are a Manifesting Generator.

Manifesting Generator Strategy – Respond, envision, reprocess, inform, act Much like the Generator, Manifesting Generators need to respond to events and occurrences in their reality. The difference is the Manifesting Generator can push the gray area of initiation a little bit. In some situations they may respond, repeatedly so quickly that it appears more of initiation than a response. But to truly maximize the energetic return they need to be responding.

**Theme: Frustration** 

**Projector –** The Projector is here to mange, guide, direct and lead. They are here to project thoughts, ideas, patterns, solutions and inspiration. Like a movie or overhead projector, this energy is outwardly expressed to society and the universe. It lights the way to a more organized or better way of doing things. The Projector does not have the sacral motor so their energy is not sustainable for work over long periods of time. They need to rest and take breaks. A projector is best suited to work a flexible schedule that allows for this rest, and perhaps even an afternoon nap. The Projector should go to bed half an hour before they intend to sleep in order to discharge the sacral energy that they have picked up and amplified during the day.

#### Projector – wait to be invited

The Projector must be invited in order for the energy to flow properly.

**Theme: Bitterness** 

Manifestor – The Manifestor is here to create, initiate, and manifest. The manifesting energy is quick and flows to the throat center through channel(s) from one or more motor centers within the design. The throat center is all about the creative and initiative expression. The Manifestor uses this energy to create opportunity for themselves and others. As a society we depend on the Manifestors to get things started or get things going. Once initiated, it is the other types, Manifesting Generators, Generators, Projectors and Reflectors, that come in and help the creation of the Manifestor to truly manifest.

#### Manifestor Strategy – Inform before you act

The manifestor energy is fast and that is the beauty and the flame in the creative process.

Theme: Anger

**Reflector** – The Reflector is the mirror of the energies and actions within society. A Reflector has no defined centers. All of the centers in the chart are white. They are like crystals able to amplify and reflect the energies around them. Reflectors can be highly sensitive to their environment. Reflectors do not have sustainable energy. Because of their open design they are significantly influenced by the energetic gates created by the cycles of the moon.

#### Reflector Strategy - Simply wait 28 days

The strategy for the reflector is to ride their lunar cycle and make the big decisions only after experiencing their full 28 days.

**Theme: Disappointment** 

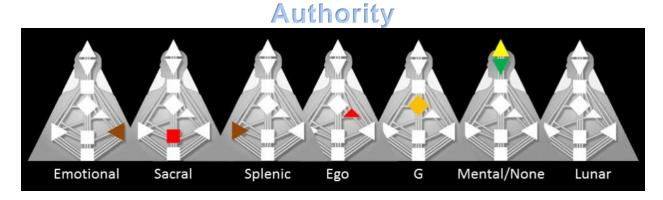
## The Strategies

Your decision-making and action-taking strategy comes from your type.

Strategy is the most important knowledge offered by your Human Design Chart. It gives you key information about how to operate your human vehicle in the world, how to make the right decisions for you, and how to recognize when you are on the right path in life. Following your strategy

offers you the opportunity to experience events and circumstances that are correct for you.

Not following the strategy for your type brings events and experiences into your life that may not be correct for you.



Authority refers to an aspect of your design that influences your decision-making. Although decision-making is tied directly to your strategy, your authority will flavor the way you make your decisions. Authority is determined by certain centers in your personal body graph that have the most powerful influence on decision-making. Not all centers carry authority, so your personal authority will depend on your type and your defined centers.

Authority also is affected by your "conditioning" (the influence of others on your life) and by your level of emotional well-being. When you receive a Human Design Reading, you will understand the learned patterns of pain and coping behaviors that may be keeping you from living the full expression of who you really are. With awareness of these old patterns, you begin to heal and transform those energies into deep sources of wisdom. The more you clear your old energy patterns, the more effectively

your natural decision making skills (and your inner authority) will function. You can then begin to fully use your authority along with your strategy to help you make smarter, more effective decisions in your life.

# **Personality Profiles**

Profiles tell you about the major life themes that you will experience, and they illustrate another way in which your personality interacts with the world. Everyone comes into the world with a specific profile and purpose. Knowing your profile can help you understand the themes that you will encounter as you move toward fulfilling your purpose.

There are twelve different profiles in the Human Design system. Each of the two numbers in a profile has a specific meaning. The first number in your profile is a major element of your personality that you will be consciously aware of. The second number in your profile is a significant unconscious element of your personality that may be more hidden from you and not within your direct control.

Each profile number is a number 1 through 6. Each of these numbers is called a "line" (the same as the lines of the gates). As with the gates, each of these six lines represents a different archetype or style of behavior.

Line 1 - Investigator

Line 2 - Hermit

Line 3 - Martyr

Line 4 - Opportunist

Line 5 - Heretic

Line 6 - Role Model

The twelve profiles come from specific combinations of two of these lines—the first line is your conscious archetype, and second is your unconscious archetype.

Your profile explains your particular archetypes, the themes associated with those archetypes, the significance of your combination of two archetypes, and your conscious and unconscious learning styles.

Here are the twelve Human Design profiles:

1/3 Investigator/Martyr

1/4 Investigator/Opportunist 2/4 Hermit/Opportunist

2/5 Hermit/Heretic

3/5 Martyr/Heretic

3/6 Martyr/Role Model 4/6 Opportunist/Role Model 4/1 Opportunist/Investigator 5/1 Heretic/Investigator 5/2 Heretic/Hermit 6/2 Role Model/Hermit 6/3 Role Model/Martyr

A Human Design Reading explains in great detail what types of themes YOU can expect to encounter in your life based on your specific profile.

### Conclusion

Your Human Design Body Graph Chart contains an amazing amount of personal, practical, and profound information about YOU. This ebook only begins to scratch the surface of what you can learn!

Much of the Information contained within is from the teachings of: Karen Curry of karencurry.com Ra Uru Hu of Jovian Archive Corporation