# ARLINGTON (LPD 24)

#### September 2011 CDR Brett C. Hershman



#### **Our Namesake**





#### **Our Namesake Today**


















#### Heritage





### How ARLINGTONs Compare







<u>AP-174 (1942-1946)</u> Displacement: 10,120 tons Length: 418' Beam: 60' Draft: 22' 3" Speed: 14.7 knots

<u>AGMR-2 (1966-1970)</u> Displacement: 14,500 tons Length: 684' Beam: 115' Draft: 28' Speed: 33 knots

LPD 24 Displacement : 25,900 tons Length: 684' Beam: 105' Draft: 23 ft. Speed: 22 knots





#### **Amphibious Ready Group**





	LPD 17	LPD 4	LHD1	<u>LSD 41</u>
			<u>,† i</u> .	
LENGTH (FT)	684	570	844	610
BEAM (FT)	105	84	106	84
FULL LOAD DRAFT (FT)	23	23	26.7	19.5
FULL LOAD DISPL. (LT)	24,900	16,905	40,533	15,745
PROPULSION PLANT	DIESEL	STEAM	STEAM	DIESEL
SUSTAINED SPEED (KTS)	22	21	22	22
VEHICLE SQUARE (FT)	25K	11.8K	20.9K	13.5K
CARGO VOLUME (FT)	36K	38.3K	125K	5.1K
TROOPS	799	788	1686	454
LCAC	2	1	3	4
AVIATION SPOTS	6	4	45	1
MEDICAL CAPABILITY	CRTS 4 BEDs/2 ORs	6 BEDs/1 OR	CRTS 64 BEDs/6 ORs	6 BEDs/1 OR
MOGAS CAPABILITY (GAL)	10,000	22,300	0	0



Where We Stand Today

**Translation to Drydock:** Launched: **Christening: Delivery**: Sail Away: **Commissioning:** 1 1 **Commissioning Site:** 

14 Nov 2010 23 Nov 2010 26 March 2011 **30 April 2012** 30 July 2012 July/August 2012 Norfolk, Virginia



### **Modular Shipbuilding**





#### **Translation to Dry Dock**





Vehicle & Aircraft Capacity



#### Vehicles: 25k sq ft Cargo: 36k sq ft

Well Deck: 2 LCAC or 1 LCU









#### **USMC & USN Aircraft**











### Weapons Systems



#### Rolling Airframe Missile





### **Advanced Command & Control**



ship Warfighting Environments



#### **Rigid Hull Inflatable Boats**



#### 11 Meter – Max Capacity: 21



#### 7 Meter Max Capacity: 18

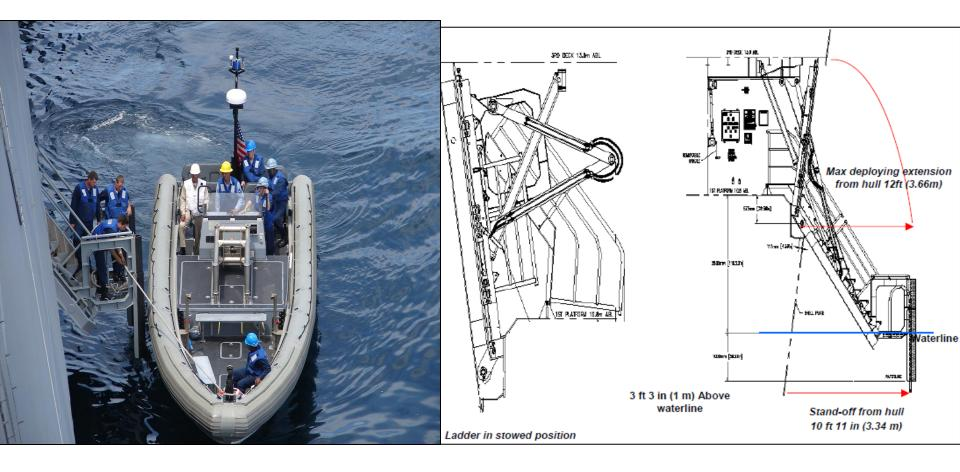


#### Knuckleboom Crane





#### **Accommodation Ladder**





#### Sideport Ramp





### **Quality of Life**





#### Sit-up Racks



## Comfort for 374 crew and 700 (799 surge) USMC personnel



#### Christening – 26 March 2011






### Mast Stepping





### Symbolism



**SHIELD:** Dark blue and gold are the colors traditionally used by the Navy. The pentagon shaped shield, representing the Department of Defense, has a border or façade the color of limestone buff except the red section of the Southwest wall. The red section symbolizes the area of the Pentagon where American Airlines Flight 77, commandeered by terrorists, was targeted and crashed into the building on September 11, 2001. The laurel wreath is symbolic of honor and high achievement, and commemorates the heroism of the first responders at the Pentagon. The trident, representing sea prowess, underscores USS Arlington's mission to support the embarkation, transportation, and deployment of the Marine Corps landing force to conduct amphibious warfare missions. The Pentagon's location in Arlington County is highlighted by the Arlington House adapted from the Arlington County seal.

**<u>CREST</u>**: The thirteen stars between the rays are from the Department of Defense seal. The two benches with the trees represent two of the 184 illuminated benches of the Pentagon Memorial, a permanent outdoor memorial to the lives lost in the Pentagon and on American Airlines Flight 77. The bald eagle, embodiment of strength, vigilance and resolve, is long associated with the United States of America and our Armed Forces. It is soaring above, bowing its head in respect for the fallen. The eagle's wings echo the shape of the Memorial Benches.

**SUPPORTERS:** The crossed Navy Officer sword and Chief Petty Officer cutlass, and Marine Corps Officer and Non-Commissioned Officer swords symbolize the teamwork of the Navy-Marine Corps war fighting team of the amphibious assault warship, USS Arlington.









### **Underway Replenishment**

