SPECIAL EDUCATION

SELF-ADVOCACY



GORDON MORRISS



WHY SPECIAL EDUCATION?



SUMMATIVE ASSESSMENT SCORES

Unsatisfactory rates 34% worse than state levels.



READING SCORES 6TH GRADE

12% Higher than the state averages of unsatisfactory.



MATH SCORES 6TH GRADE

26% Higher than state averages of unsatisfactory.

Data Comparison

		State	District	Special
	3017	AE87	370/	4307
All Grades All Subjects				200
At Approaches Grade Level or Above	2018	77%	71%	
	2017	75%	67%	43%
At Meets Grade Level or Above	2018	48%	41%	41%
	2017	45%	36%	32%
At Masters Grade Level	2018	22%	17%	28%
	2017	20%	14%	8%
				9%

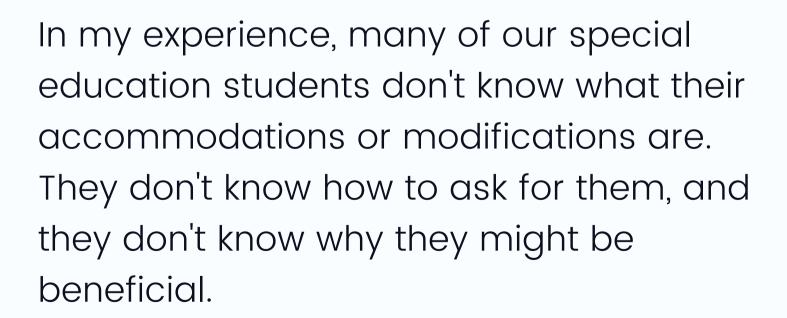
	State	District	RTH	RTH SPED
Unsatisfactory	23%	29%	31%	57%
Approaches	77%	71%	69%	43%
Meets	48%	41%	36%	32%
Masters	22%	17%	14%	8%

2018 6th grade Reading/Math Special Ed (solely) Results sources: RTH Data packet (my data portal), TEA

		State	RTH	Difference
6th Reading	DNM	77%	89%	+12%
	Approaches	23%	11%	-12%
	Meets	7%	0%	-7%
	Masters	3%	0%	-3%
6th Math	DNM	57%	83%	+26%
	Approaches	43%	17%	-26%
	Meets	12%	0%	-12%
	Masters	3%	0%	-3%

Special Education Comparisons

WHAT YOU DON'T KNOW CAN'T HURT YOU?





KNOWLEDGE IS POWER

THE PLAN



PRE-TEST TO TEST SELF AWARENESS

Are students aware of their learning disabilty

TEACH STUDENTS ABOUT THEIR IEP

What are their specific modifications/accommodations

BE A PART OF THEIR OWN LEARNING

Have students join ARD meetings, understand them

HAVE STUDENTS SPEAK UP

Ask for their accommodations/modifications

THE TIMELINE

OCTOBER 14-18

Pre Test administered to 32 6th grade SPED students.

OCTOBER 21-NOV 8

Meetings with students about their accommodations and modifications

NOVEMBER 11-18

Post Test administered.

THE TEAM

Ms. Butler, Mr. Morriss

THE SUBJECTS

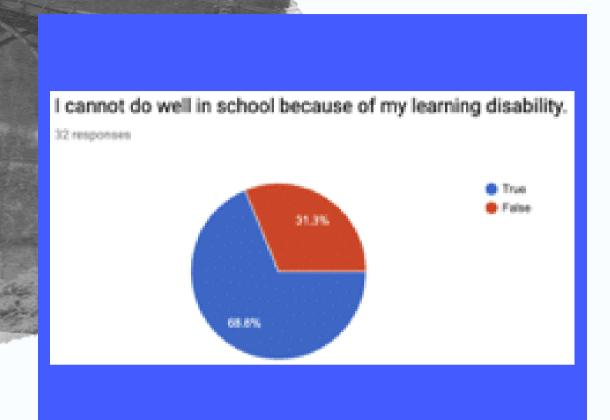
6th grade SPED students.

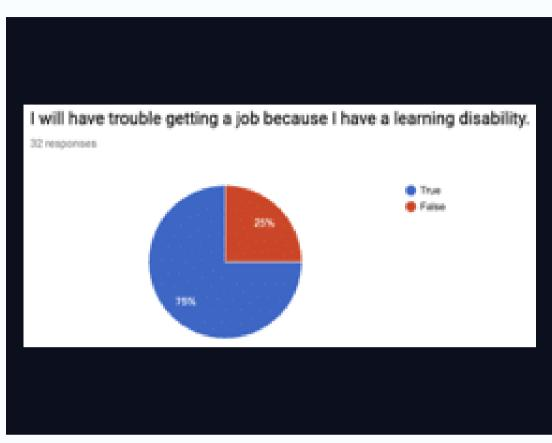
THE ROLLOUT

Through meetings with Ms. Butler or Mr. Morriss, students will be learn more about their accommodations. Take a pre-Test. Learn how to ask for their accommodations.

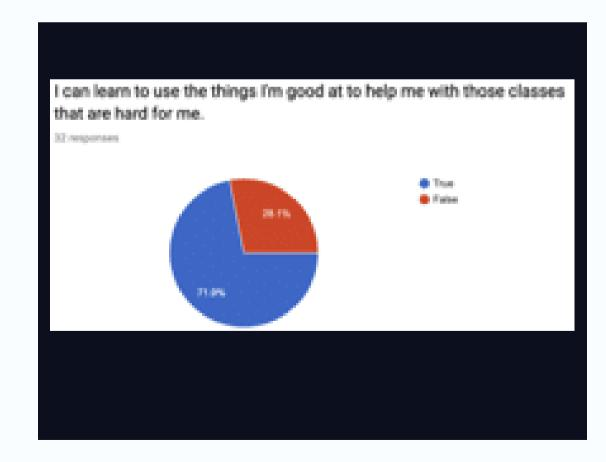
accommodations. Take a prefor their accommodations.

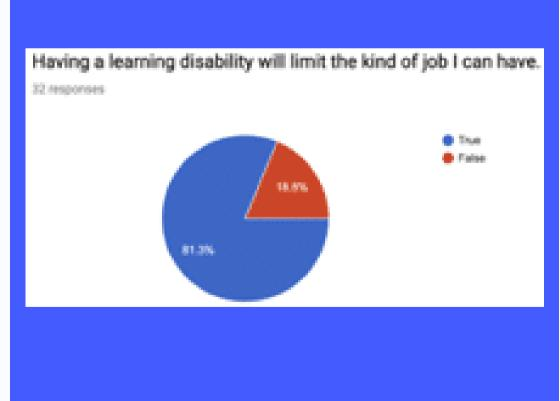
Pre-Test Results

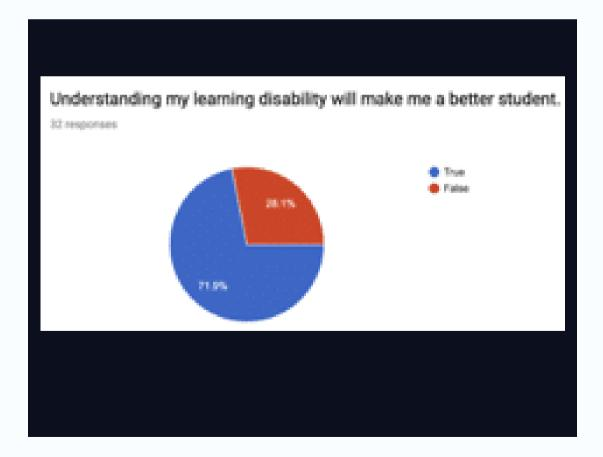














TESTING DATA (C.A. & STAAR RESULTS)

Will scores improve from CA to CA?
Will STAAR scores get closer to state scores?

HOW IS SUCCESS MEASURED?

PRE-TEST TO POST-TEST

Will students see their learning disability differently?

DID STUDENTS ADVOCATE FOR THEMSELVES?

Do they know their accommodations, and speak up when they aren't receiving them?





TIME

Dedicated to creation and implementation.

REFLECTION: STRONG PROJECT, POOR PLANNING



THE TEAM

With an updated plan, include all special education department, counselors, and teachers.

BUY IN

From myself, and from others. Teacher's are hesitant to support a program that may show that they are not following directives.

LESSON LEARNED

Any undertaking this large needs ample planning and people power. Distributive leadership is imperative for success. In the future, tasks must be carried out with fidelity to ensure that you see a positive outcome.

This particular project could be more successful when joined with SEL strategies.

