

Countertop Estimation Worksheet

Use this worksheet to complete a preliminary measurement of your solid surface and stone countertops and obtain and estimate of your project. The price of your counter-tops will vary depending on when our sales associate completes a template and compiles a final list of project options that you have selected.

 Customer Name:
 Phone:


Step 1. Record the surface(s) and group(s) that you are interested in.

Email

 Surface Type:
 Color Group:
 Edge Group:

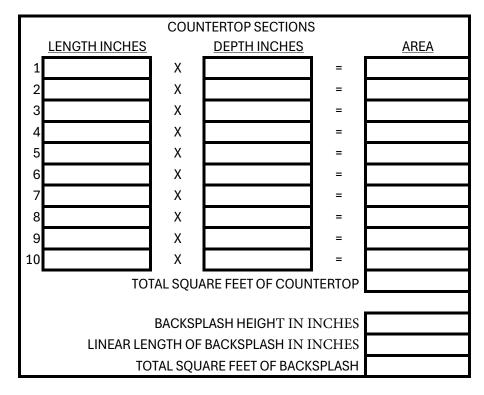
Surface Type: _____ Color Group: ____ Edge Group: _____

Step 2. Draw a representation of your countertops in the grid below. islands, bar tops, peninsulas and backsplashes, labeling them as separate sections.

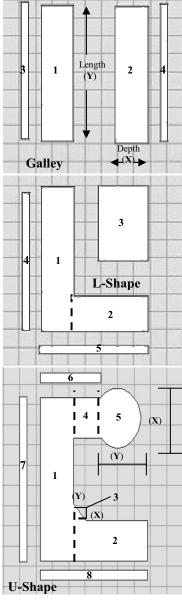


Step 4. Compute Square Footage.

- Measure each countertop section and record the length and depth dimensions of the sections (in inches, rounded to the nearest inch).
- Compute the area of each section. +



Sample Kitchen Configurations

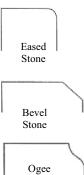




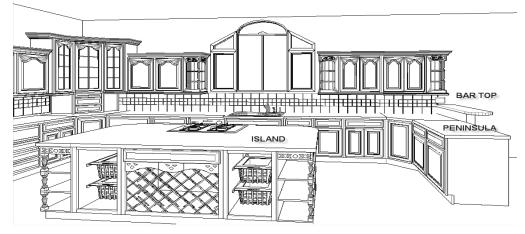




Bevel Solid Surface



Stone



Elevated Surfaces includes the following in the Basic Price of a Countertop:

- In home inspection to verify the layout, measurements, special installation requirements and template
- Delivery and normal installation of the countertop
- Drilling of up to 4 faucet holes
- Cutout for one sink or cooktop (unpolished top mount)

Project Options:

(Available at an Additional Cost)

- Coved Backsplash and Side Splash (Corian only)
- Radius Corners/End larger than 3/4"
- Additional sink/cooktop cutouts
- Additional faucet holes
- Outlet cutouts
- Integral bowl or undermount sinks
- Removal of existing countertops and haul away
- Plumbing & Electrical Disconnect/Reconnect
- Design and Functionality Options (e.g. drainboards, inlays, etc)