

## **Building Energy Data Analytics: Current Status and Future Directions**

Brock Glasgo, Postdoctoral Research Associate 7<sup>th</sup> Annual High Performance Buildings Summit Cincinnati, OH | October 4, 2018



# **Motivation**

- Buildings generate more data than operators can process
  - Vendors and consumers have confused data with information
- Analytics and technologies are now catching up to all of that data
  - These methods can be overwhelming
- Goal: Provide a high-level introduction to the data, methods, and applications of those methods

# **Learning objectives**

What are the main sources of building and energy data?

What are the methods being used to translate that data into actionable information?

How are these datasets and methods being applied today?

Where is building energy data analysis headed in the future?



## Where's this data coming from?

## Bldg. characteristics

- Building information models
- Tax records
- Property asset mgmt. records

• Audits

- Surveys
- Benchmarking databases
- Sensor networks
- Building mgmt. / control systems
  - Internet of Things

## Energy performance

- Billing data
  - Advanced metering infrastructure

# **Advanced metering infrastructure: "The Smart grid"**

- Smart meters now serve ~50% of US customers
- Utilities' focus has been on transmission and distribution analytics
  - Quickly identifying and responding to outages
  - Power quality analytics to identify faulty equipment
- Application to buildings lags behind the technology
  - Online dashboards
  - Time-of-use pricing
  - Load control
  - Targeting and M&V of efficiency interventions
- Burden for extracting value is left to customers

Carnegie Mellon University

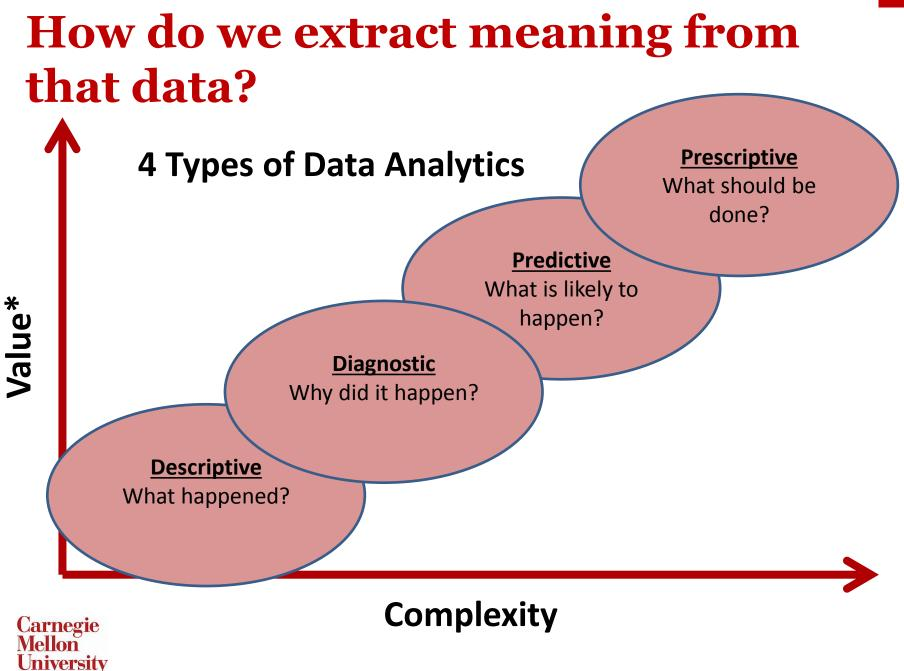
Source(s): Gartner

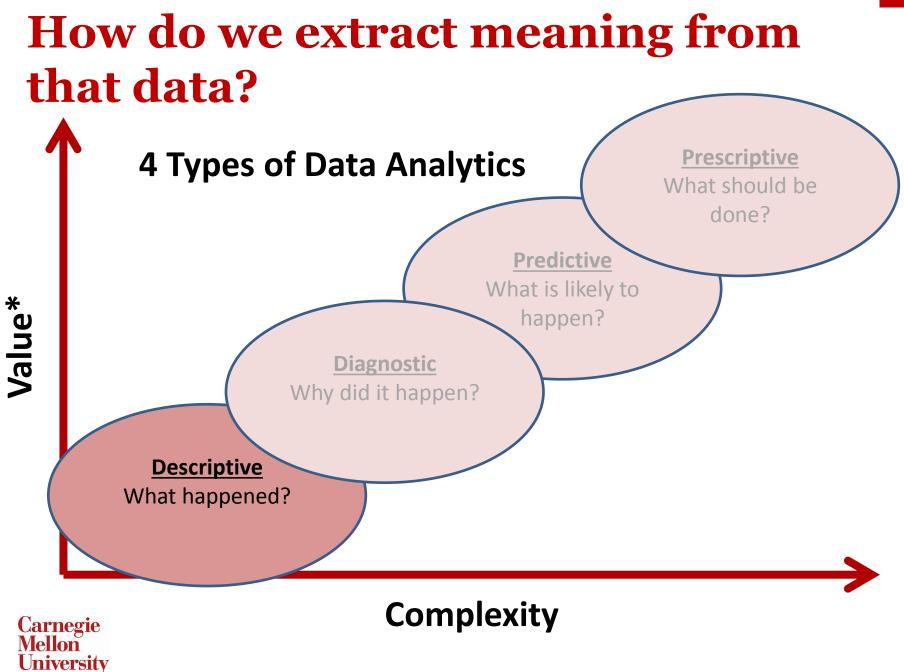
# **The Internet of Things (IoT)**

- Essentially the movement toward connecting more devices to the internet
- 6.4 billion connected devices in 2016, expected to increase to over 20 billion by 2020

Category	2016	2017	2018	2020
Consumer	3,963.0	5,244.3	7,036.3	12,863.0
Business: Cross- Industry	1,102.1	1,501.0	2,132.6	4,381.4
Business: Vertical- Specific	1,316.6	1,635.4	2,027.7	3,171.0
Grand Total	6,381.8	8,380.6	11,196.6	20,415.4
			·	

- The future of IoT is uncertain, but some things are clear
- Connectivity will:
  - 1. Make more devices remotely controllable
  - 2. Generate more data about how devices operate
  - 3. Create more opportunities for understanding and optimizing that operation





## **Descriptive analytics: What happened?**

Honeywell

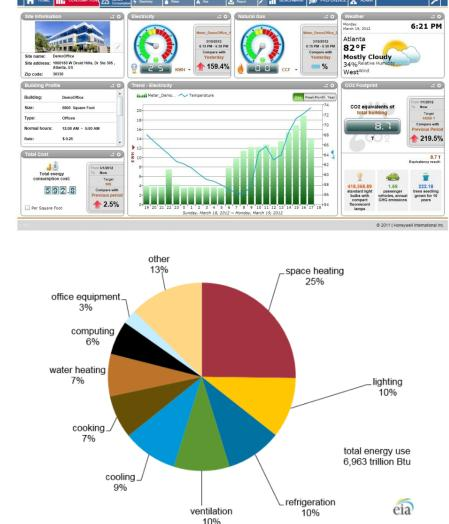
- Key questions:
  - How much energy is my building consuming?
  - When and where is that energy being consumed?
- Data involved:
  - Historic energy use data
  - Building and system characteristics
- Methods:

Carnegie

University

Mellon

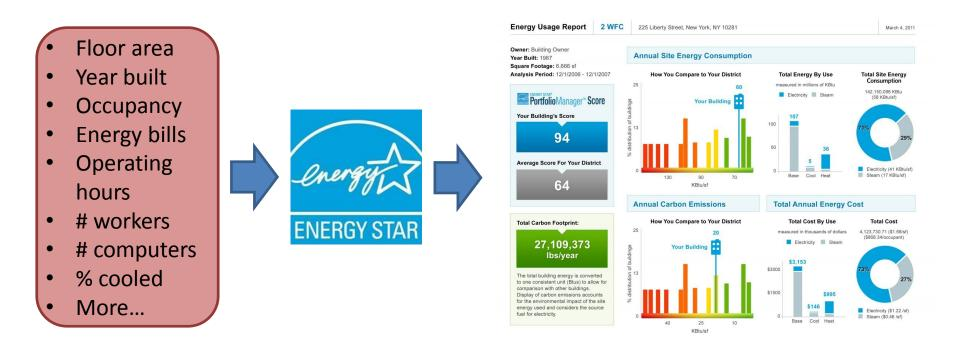
- Summary statistics
- Applications:
  - Baselining and benchmarking
  - Simple dashboards



### Source(s): Northwest Mechanical, CBECS

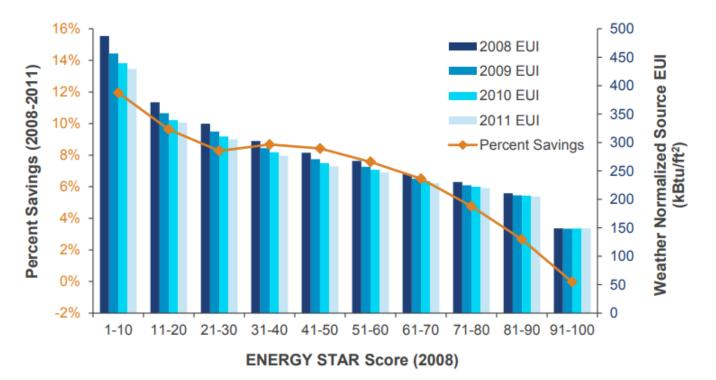
## Case Study #1 – ENERGY STAR Portfolio Manager

• Online tool to simplify and standardize building energy baselining and benchmarking



## Case Study #1 – ENERGY STAR Portfolio Manager

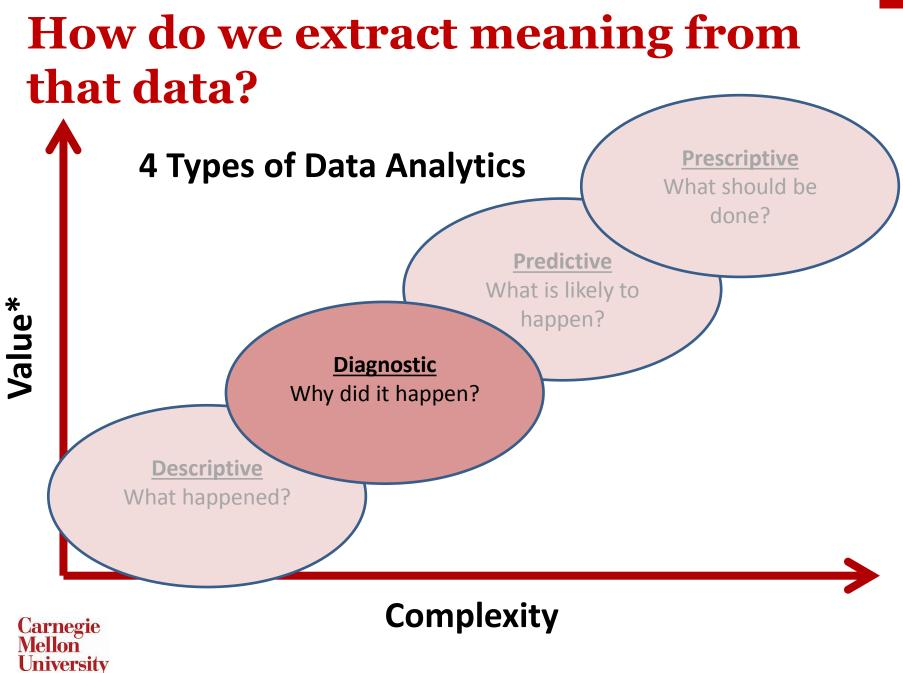
• Buildings that benchmark are saving energy



• 26 cities and 12 states have mandatory benchmarking laws

Carnegie Mellon University

Source(s): EPA



## **Diagnostic analytics: Why did it happen?**

- Key questions:
  - How is my building's energy use affected by weather, occupancy, time of day, production output, efficiency measures, operational changes, and other variables?
- Data involved:
  - Interval data
  - Operational data
  - Weather data
- Methods:
  - Regression
  - Machine learning
- Applications:
  - Identifying key drivers of energy use
  - M&V of efficiency measures
  - Load disaggregation

## **Diagnostic analytics: Regression**

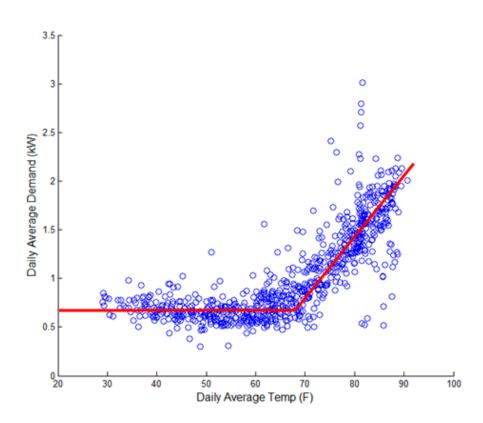
• Generally follow the form:

$$y = \beta_0 + \beta_n \cdot X_n + \mu$$

 ${f y}$  is the variable being described (energy use or demand)

 ${f X}$  are predictor variables (weather, occupancy, time of day, etc.)

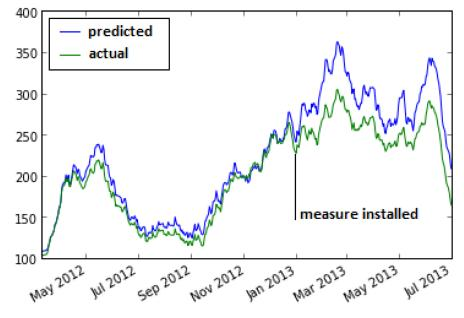
 $\boldsymbol{\beta}$  are the strengths of effects



## Case Study #2: M&V of ECMs

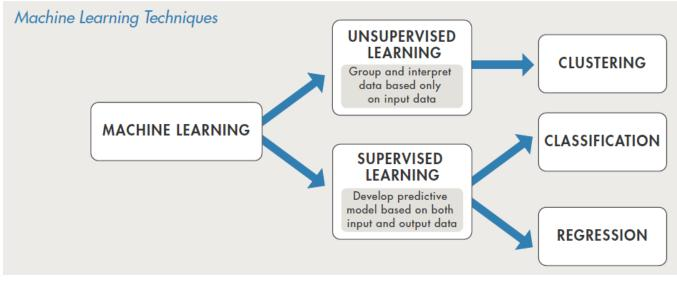
- Regression is a widely accepted metric for M&V of efficiency measures
- Steps

- 1. Identify all predictor variables
- 2. Collect data before and after the measure was implemented
- 3. Estimate the  $\beta$ 's from data before the ECM
- Calculate predicted energy consumption (based on existing operation)
- Compare predicted consumption to actual consumption after the measure was installed



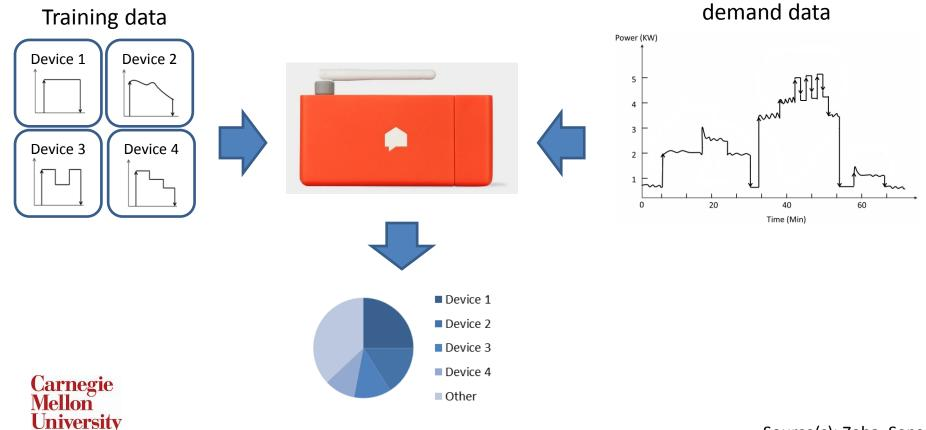
## **Diagnostic analytics: Machine Learning**

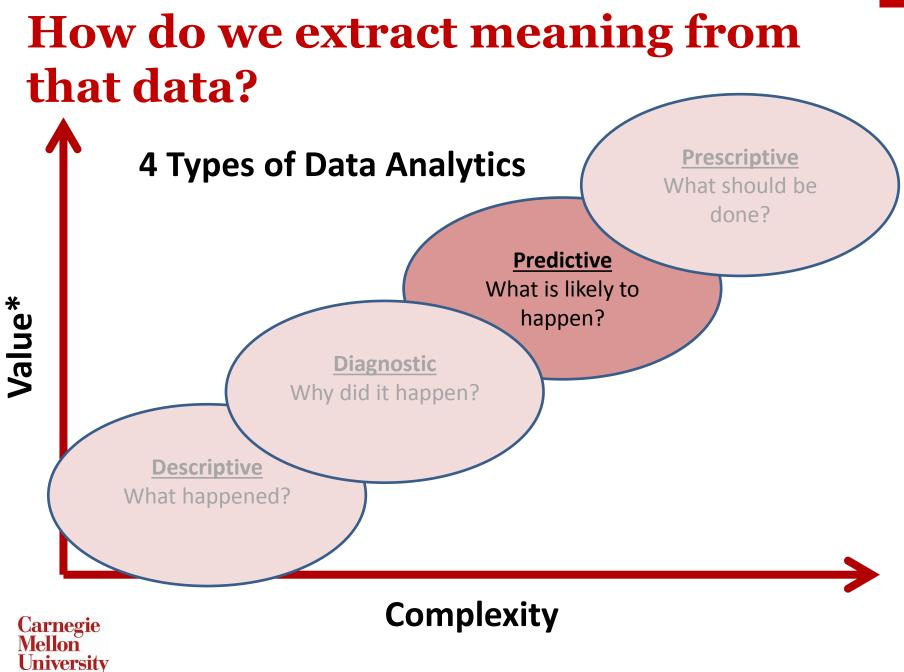
- Regression: specify a model, then add data
- Machine learning methods start with data and estimate the underlying model
- Useful when a problem has a large amount of data, and messy/no equations defining relationships



# **Case Study #3: Load disaggregation**

 Supervised learning is the basis for most disaggregation platforms
Real-time, kHz frequency



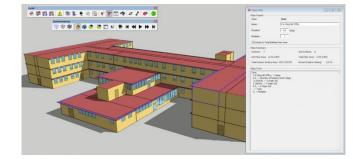


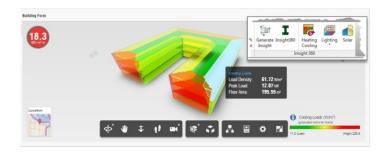
# **Predictive analytics: What is likely to happen?**

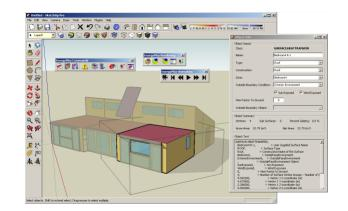
- Key questions:
  - How will a certain design decision affect a future building's energy performance?
  - How will an equipment or operational change affect energy performance?
- Data involved:
  - Detailed building characteristics
  - Historic energy data
  - Forecast data: weather, occupancy, production output, etc.
- Methods:
  - Physics-based building simulation
  - Regression
  - Statistical simulation
  - Machine learning
- Applications:
  - Evaluating design options
  - Estimating savings from ECMs

# **Case Study #4: Building energy simulation**

- Building energy simulation models EnergyPlus, eQuest, Trane Trace, etc. – are seeing increased use across building sectors
- Take inputs of detailed building characteristics, materials, location, occupancy, simulate energy performance
- More user-friendly + less computationally intensive = increased use
  - Residential sector
  - Energy code analysis, design, and verification







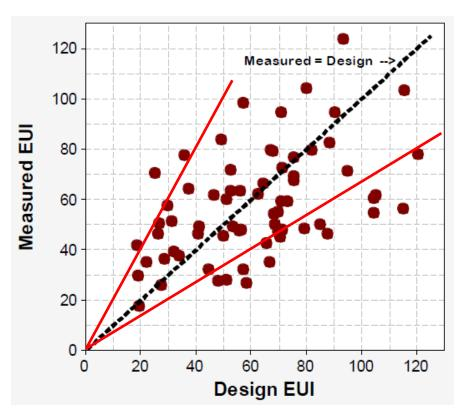
Source(s): EERE, Crawley

## 20

## **Case Study #4: Building energy simulation**

- Tools are improving, but accuracy is not
- Attention is now turning to increasing the accuracy of these models through validation and calibration
  - Simulations for retrofits and renovations validated using historical data
  - Simulations for new buildings should present uncertainty
- ASHRAE Guideline 14 lays out metrics and tolerance limits to define a calibrated simulation

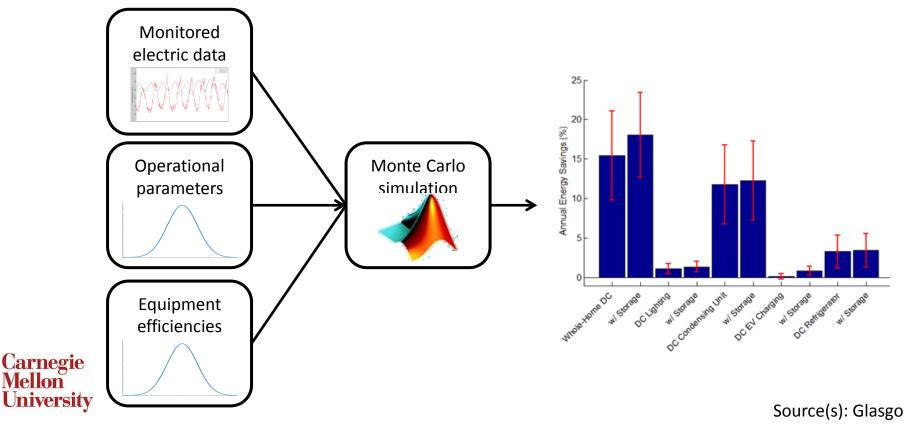
Carnegie Mellon University

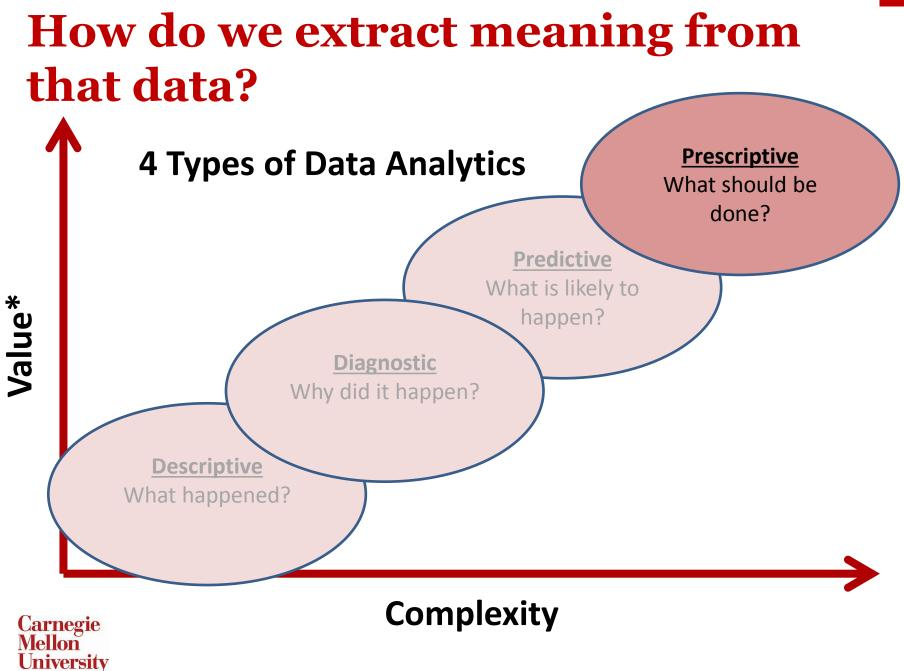


## Source(s): Turner

## **Case Study #5: Statistical simulation**

- When detailed historical demand data is available, estimates of existing and proposed equipment operating parameters can be used to simulate interventions
- Monte Carlo simulation methods handle uncertainty





# **Prescriptive analytics: What should be done?**

- Key questions:
  - How should a building operate to optimize its energy performance?
- Data involved:
  - Multiple, large datasets
  - Controls system trend data
  - Indoor and outdoor environmental sensor data
  - Submeter power data
  - Energy cost data
- Methods:
  - Supervised machine learning
- Applications:
  - Building control optimization

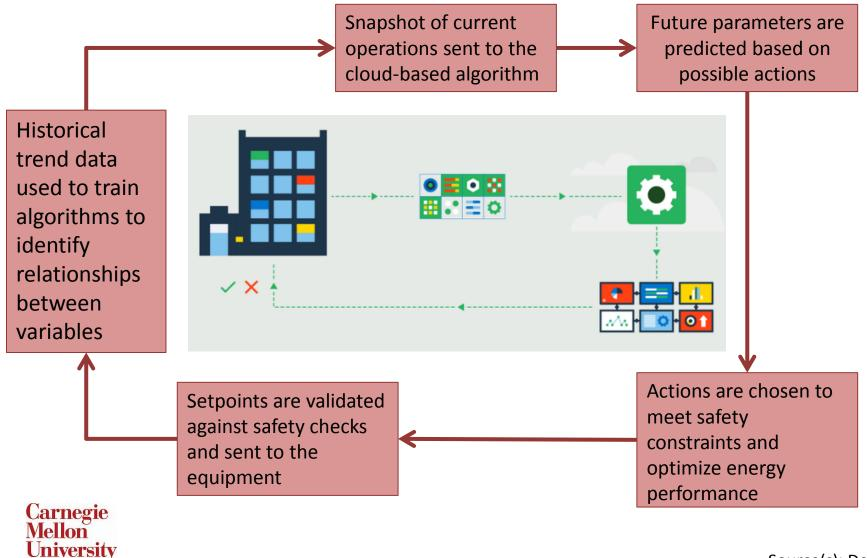
## **Case Study #6: DeepMind**

- Machine learning firm DeepMind running Google's data centers
- Google's data centers were already efficient
  - PUE of 1.12 (12% overhead energy)
  - Industry average is around 1.7 (70% overhead)



Source(s): DeepMind

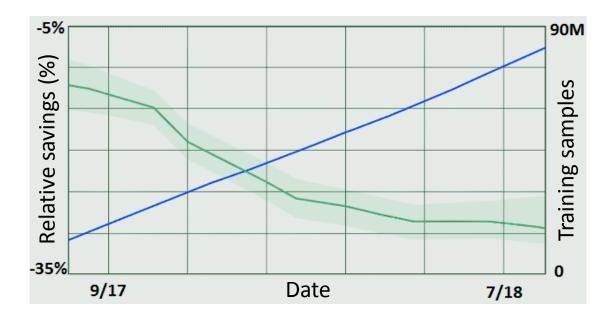
## **Case Study #6: DeepMind**



Source(s): DeepMind

## **Case Study #6: DeepMind**

- Over time, added training data improves performance
  - Relative savings increase from 12% to around 30%



• Long-term plans to expand beyond data centers

Carnegie Mellon University

Source(s): DeepMind

## What's next?

## **Machine learning advances**

- Real-time control optimization
- Load disaggregation
- Fault detection and diagnostics
- Automated building energy model calibration

## **Open source BMS**

- Existing building management systems limit custom analytics and innovation potential
  - Equipment, networks, and software are owned and controlled by vendors
  - Different control systems don't integrate well
    - Lighting controls vs HVAC controls
- More flexible, open source platforms that allow for communication, data sharing, and programming between networks, system types, and technologies
  - Allow third party research, analytics, and innovation



## **Transactive energy**

- New form of coordinated control of grid supply and demand
  - Elements of direct load control and price response control
- Uses dynamic energy pricing as operational parameter to control flexible demand and generation
- Enables consumers to produce, buy, and sell electricity using automated control
- Benefits:
  - Reduce peak demand and grid constraints
  - Wholesale price purchases by utilities
  - Building energy cost savings

# THANK YOU. QUESTIONS?

Contact: Brock Glasgo bpglasgo@gmail.com 513.519.1008

## Resources

- 1. The Edison Foundation Institute for Electric Innovation. *Electric Company Smart Meter Deployments: Foundation for a Smart Grid.* 2017.
- 2. Gartner. Press release: Gartner says 8.4 Billion Connected "Things" Will Be in Use in 2017, Up 31 Percent From 2016. <u>https://www.gartner.com/en/newsroom/press-releases/2017-02-07-gartner-says-8-billion-connected-things-will-be-in-use-in-2017-up-31-percent-from-2016</u>
- 3. Northwest Mechanical. Automation and Controls. <u>https://www.northwestmech.com/automation-controls/energy-advice/</u>
- 4. Taylor Consulting and Contracting. *Use ENERGYSTAR Portfolio Manager*. <u>https://www.taylorcc.com/use-energy-star-portfolio-manager/</u>
- 5. EPA. ENERGYSTAR Portfolio Manager. <u>https://www.energystar.gov/buildings/facility-owners-and-managers/existing-buildings/use-portfolio-manager?s=mega</u>
- 6. Mathworks. *Introducing Machine Learning*. 2018.
- 7. Zoha, et al. Non-Intrusive Load Monitoring Approaches for Disaggregated Energy Sensing: A Survey. Sensors, 2012.
- 8. Turner et al. *Energy Performance of LEED for New Construction Buildings*. New Buildings Institute, 2008.
- 9. Glasgo et al. How much electricity can we save by using direct current circuits in homes?. Applied Energy.
- 10. EERE. Buildings Technologies Office. <u>https://www.energy.gov/eere/buildings/building-technologies-office</u>
- 11. Crawley et al. *Energy Design Plugin: An EnergyPlus Plugin for Sketchup*. 2008. https://www.nrel.gov/docs/fy08osti/43569.pdf
- 12. DeepMind. Safety-first AI for autonomous data center cooling and industrial control. <u>https://deepmind.com/blog/safety-first-ai-autonomous-data-centre-cooling-and-industrial-control/</u>
- 13. Weng. Building Depot 2.0: An Integrated Management System for Building Analysis and Control. Buildsys '13.
- 14. PNNL. Transactive System Part 1: Theoretical underpinnings of payoff functions, control decisions, information privacy, and solution concepts. 2017. <u>https://www.pnnl.gov/main/publications/external/technical\_reports/PNNL-27235Part1.pdf</u>