

# PRODUCT SPECIFICATION GUIDE







# BEAUTIFUL **FUNCTIONAL EASY TO INSTALL**

ECO-FRIENDLY

stewardship and

family continues to

and craftsmanship.

Sauder Cabinetry **EVOLVE Product Specification Guide** Version: v1 // 02/2024 908194

# **TABLE OF CONTENTS**

- 04. WHY CHOOSE SAUDER Design and Ordering KCMA Tested
- **EVOLVE EXPLANATION** 06.

#### 08. **CABINET SPECS** Style and Color

High Quality Cabinets High Quality Drawers

- **DESIGN INSTALLATION SPECS** 12. 14. **CABINET DIMENSIONS**
- 16. **CONSTRUCTION SPECS**

#### 17. **BASE CABINETS**

Base / Base Double Door Base Full Height Door / Double Door Drawer Base / Knee Base Tray Base / Microwave Base Sink Base / Farmhouse Sink Base Easy Reach Corner Base Blind Corner Base

#### 24. WALL CABINETS

Wall 12" High / Wall 15" High Wall 18" High Wall 21" High Wall 24" High Wall 30" High Single Door / Double Door Wall 36" High Single Door / Double Door Wall 42" High Single Door / Double Door Blind Wall Wall Diagonal / Wall Microwave

#### 33. **OVEN CABINETS**

34. LINEN CABINETS Linen Single Door / Double Door

35. **UTILITY CABINETS** 

Utility Single Door / Double Door

#### 36. **VANITY CABINETS**

Vanity Sink Base Single Door / Double Door Vanity Sink Drawer & Door Base / Drawer Base Vanity Base / Drawer Base Combo Vanity Cabinets

#### **CABINETS ONLY** 40.

No Fronts Option

#### **ADA COMPLIANT CABINETS** 41.

Base ADA / Base Double Door ADA Drawer Base ADA / Base Full Height Single Door ADA Base Full Height Double Door ADA Easy Reach Corner ADA Sink Base W/Removable Front ADA / Sink Base ADA Vanity Base ADA / Vanity Drawer Base ADA Vanity Sink Base Single Door ADA / Double Door ADA

#### **END PANELS** 44.

Base End / Vanity Base End Opening/Narrow Base End Island End Wall End / Linen & Utility End Dishwasher End / Refrigerator End / Large End

- 48. MOLDINGS
- 49. ACCESSORIES
- 51. **MODIFICATIONS**
- 52. **CARE & CLEANING**
- 53. **INSTALLATION SUGGESTIONS**
- 54. WARRANTY

# WHY CHOOSE **SAUDER?**





#### **ABOUT OUR COMPANY**

For over 85 years, we've been making furniture with the same integrity, craftsmanship, and care. Sauder is a family owned (third-generation) company based in Archbold, Ohio. With some of the most technologically advanced equipment in the world, our facility (located on the same site pictured above circa 1937) features nearly 4 million square feet of manufacturing space, 1.2 million square feet of warehouse space, and employs about 1,400 workers. We pride ourselves on excellent customer service and fast turn-around time.

Sauder Cabinetry is a part of Sauder Building Products, our division committed to providing value, quality and environmentally conscious interior laminate products to the professional building materials market.



# SAUDER CABINETRY DETAILS



#### DESIGN

Sauder Cabinetry can be priced and designed in the industry-leading 2020 Design software. Visit saudercabinetry.com to download our 2020 Design catalog. 2020 Design License required for use.



#### **KCMA ENVIRONMENTAL STEWARDSHIP CERTIFICATION**

At Sauder, we support and encourage responsible forest management practices that promote sustainability and result in long-term economic and environmental benefits. The KCMA Environmental Stewarship Certification proves our commitment to the intelligent use of our natural resources.

#### 5 Benefits of KCMA Environmental Stewardship Certification

- Safe Air Quality & Pollution Prevention .
- Sustainable Product Resource Management
- Waste Minimization
- Environmental Stewardship
- Community Service

4 About

#### **ORDERING**

#### **ONLINE DEALER PORTAL**

Sauder's online Dealer Portal allows customers to place orders, track shipments, lookup invoices, download our 2020 Design catalog, and other marketing and specification details. New customers will be given a login at the time accounts are setup.

#### SET UP AN ACCOUNT

Work with your local sales rep or contact us at saudercabinetry@sauder.com or (419) 446-3429 to set up an account.

#### EMAIL ORDERS

Email saudercabinetry@sauder.com. Email orders can be accepted 24 hours a day; however, email orders received after 3:00PM will not be processed until the next business day.

When submitting email orders, Sauder Cabinetry prefers the following formats:

- 20/20 generated CSV output
- Provided Microsoft Excel<sup>®</sup> form

#### FAX ORDERS

Fax orders to (419) 446-4911.

#### SHIPPING

Cabinets ship fully assembled and ready for install. Freight can be arranged by the customer or by Sauder Cabinetry.



# **EVOLVE COLLECTION**

### THE NEXT STEP IN FRAMELESS CABINETRY

Evolve, an unparalleled product line that embodies sophistication, durability and cutting-edge design. With a commitment to excellence, Sauder Cabinetry has created Evolve to meet the evolving needs of developers, builders and contractors alike.

#### **EXCEPTIONAL CRAFTSMANSHIP**

Each component in the Evolve collection is crafted with precision and attention to detail, ensuring longevity and enduring beauty.

#### **INNOVATIVE DESIGN**

Evolve brings a fresh perspective to builder grade; featuring modern aesthetics and versatile styles that effortlessly complement any kitchen or bath.

#### **DURABLE MATERIALS**

Sauder Cabinetry understands the importance of durability in high-traffic areas. Evolve cabinets are constructed with Sauder Cabinetry's DuraGuard<sup>™</sup> finish, guaranteeing resilience against daily wear and tear.

#### **MORE CHOICES**

Evolve wall cabinets, base cabinets, linen cabinets, vanity cabinets and utility cabinets come in four woodgrain and four solid color finishes.

#### **INSET LOOK**

Coordinated end panels in each finish complete the inset appearance of this cabinetry and allow for easy finish changes later.

#### **FLEXIBILITY FOR THE FUTURE**

Evolve gives developers and homeowners the fastest and least expensive way to refresh a kitchen in the future. Swap out end panels and fronts with a new color without having to remove or modify any cabinetry.





# **STYLE AND COLOR**



# **SLAB STYLE DOOR & DRAWER FRONTS**

Featuring modern aesthetics that complement any kitchen or bath style.

Door and drawer fronts are 360° wrapped with DuraGuard<sup>™</sup> laminate. DuraGuard<sup>™</sup> electron beam cured coatings are engineered to exceed KCMA stain test standards.

## **STANDARD FINISH OPTIONS**



# **PREMIUM WOODGRAIN FINISH OPTIONS**







Hudson Oak



Ashton Oak

## **STANDARD CABINET DIMENSIONS**

WALL CABINETS	12" Depth	12" / 15" / 18" / 21" / 30" / 36" / 42" Height
BASE CABINETS	24" Depth	34 1⁄2" Height
LINEN CABINETS	21" Depth	84" Height
UTILITY CABINETS	24" Depth	84" / 90" / 96" Height
VANITY CABINETS	21" Depth	34 ½" Height





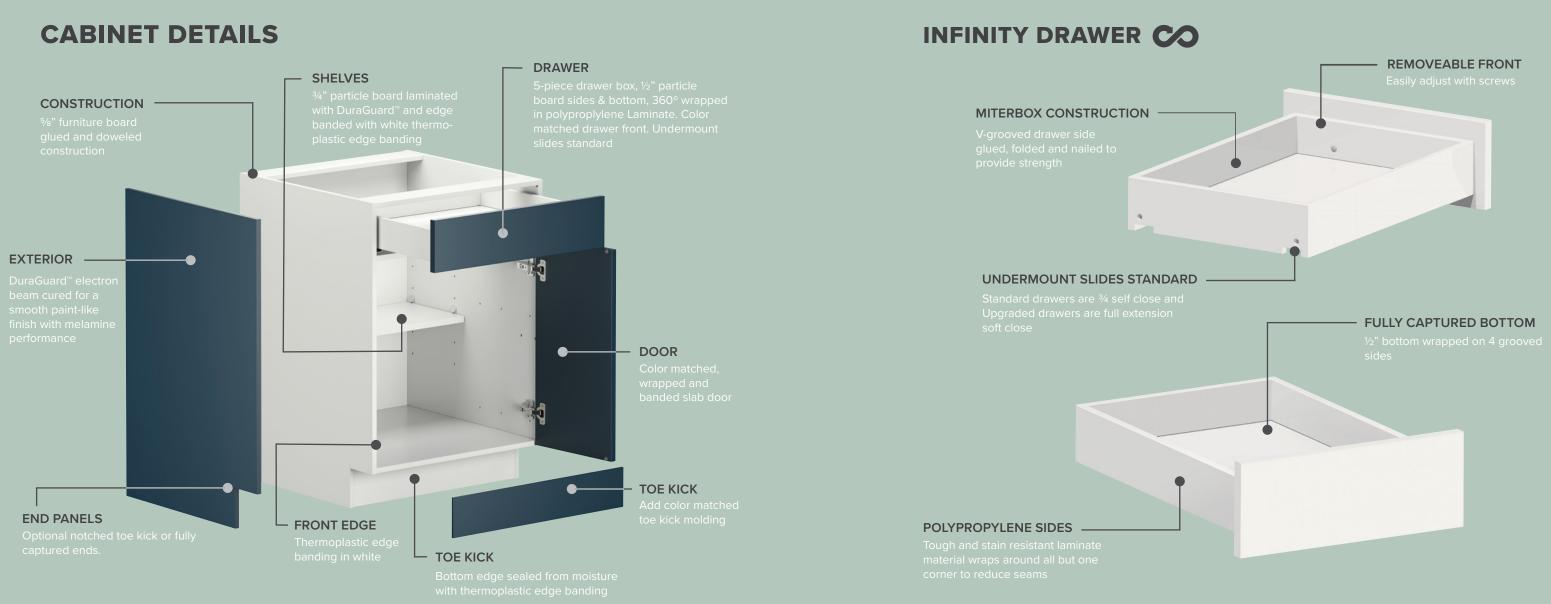


# **HIGH QUALITY CABINETS**

We took more than 85 years of manufacturing and furniture experience and developed a high quality, full access cabinet with premium details not found in other similarly priced cabinets. This means more finished edges, fewer visible seams, and our DuraGuard™ laminate finish with the appearance of a painted cabinet. In addition, KCMA's rigorous, in-laboratory compliance program measures the integrity of our cabinets through tests covering cabinet structure, door and drawer operation, and cabinetry finish.

# HIGH QUALITY DRAWERS

Using a unique automated manufacturing system developed in house we created our Infinity Drawer. Why the Infinity Drawer? Because its front, sides and back are 1 piece wrapped around, fully capturing, a 1/2" drawer bottom to create a very strong drawer with a clean exterior look. Undermount slides even for our standard drawer are yet another feature Sauder Cabinetry offers at a value price point



# **DESIGN INSTALLATION SPECIFICATIONS**



#### **USE FULL SIZE END PANELS TO CAP CABINETS AND CREATE AN INSET LOOK**

#### END PANEL INSTALLATION IS USED ON BASE CABINETS AND WALL CABINETS

- Clamp the panel in place near the screw.
- Screw from inside into the panel. Specific screw- white wafer head- 1" long. 4 screws per panel. 2 front and 2 back.
- Use existing holes or predrill.
- Make sure panel is flush to the drawer and door fronts.
- Wall-aligning the bottom to be flush with the cabinet.

#### **USE NARROW END PANELS TO CAP AREAS AROUND APPLIANCES**

#### NARROW PANEL INSTALLATIONS- APPLIANCE CAVITY: **OVENS, DISHWASHERS, ETC.**

- Clamp the panel in place.
- Same wafer head screw. 2 screws is sufficient.
- Make sure it's flush to the drawer and door fronts.





#### **DOUBLE END PANELS CAP TWO SIDED ISLANDS**

#### **ISLAND PANELS**

Large (back to back base cabinets) and small (back to back vanities) 8 total screws per end panel.

#### **CORNER CONFIGURATIONS**

#### L-SHAPED FILLER PANELS

• L-Shaped filler offered for Evolve to finish cabinets that end at walls or to create "dead space" corner configurations.

#### **FINISH BRIDGE CABINETS WITH PRE-CUT BRIDGE PANELS**

#### **BRIDGE CABINETS**

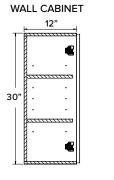
- Most bridges are 24, 30, 36, 39. Use the appropriate height side panels and install horizontally to match the cabinet width.
- Installation- Install a side panel horizontally to the underside of the bridge cabinet. Cut to height side panels to finish adjacent cabinets.
- Option to put a shelf under the refrigerator bridge cabinet or not.

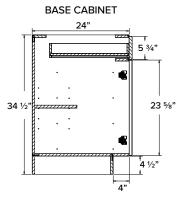
#### **OTHER WALL CABINET INSTALLATION TIPS**

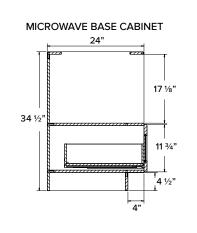
#### **MICROWAVES (TWO OPTIONS)**

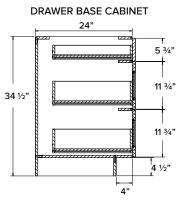
- 1. Full panel between the bridge cabinets.
- 2. Or cut a small panel below it.

# **CABINET DIMENSIONS**









ADA DRAWER BASE CABINET

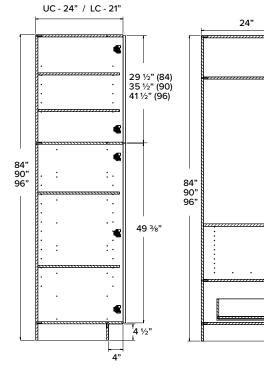
24"

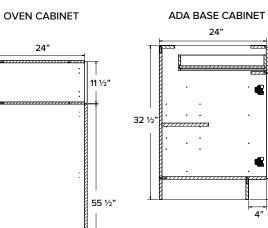
5 <sup>3</sup>⁄4"

4 1/2"

Δ"

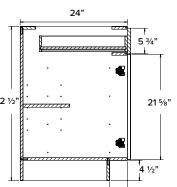
TALL CABINET





11 3/4'

4"

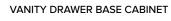


4"

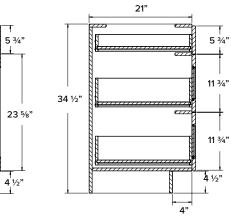
VANITY BASE CABINET 21"

\_\_\_\_

**34** ½"



**32** ½"



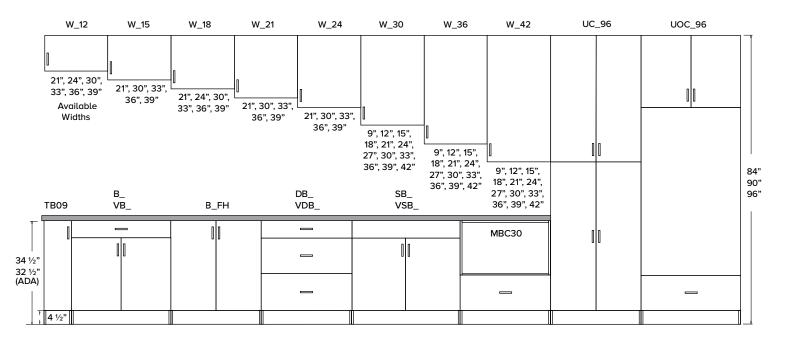
• ADA Height 32.5"H Vanity Base Cabinets also available

4 1/2

4'

5 ¾"





Sauder Cabinetry —

# CONSTRUCTION SPECIFICATIONS

#### **FRAMELESS CONSTRUCTION**

All cabinets are frameless, with full access and full overlay styling. Panels and rail components are joined with engineered dowels, glue, screws or a combination of those components appropriate to the typical use of the cabinet. All frameless case construction is made from commercial grade furniture board with DuraGuard™ laminated, water resistant surfaces. Filler is recommended for all cabinet runs to allow for tolerance stack up.

#### **CABINET CONSTRUCTION**

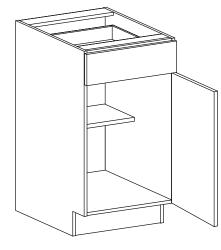
Back	5⁄%" furniture board; DuraGuard™ laminate
Side Panels	5%" furniture board; DuraGuard™ laminate exterior and white front edge, white interior
Top/Bottom	5⁄8" furniture board; DuraGuard™ laminate exterior and white front edge, white interior
Stretcher	5⁄%" furniture board; DuraGuard™ laminate
Toe Kick	5⁄%" furniture board; DuraGuard™ laminate
Shelves	Half depth adjustable ¾" furniture board; DuraGuard™ laminate
Hinges	6 way adjustable, fully concealed soft close steel hinges
Interior	White DuraGuard™ laminate finish
End Panels	1/2" thick furniture board, DuraGuard <sup>™</sup> double sided and laminate with color matched 4 side plastic edgeband

#### **DRAWER CONSTRUCTION**

	STANDARD DRAWER	UPGRADED DRAWER
Guides	Self close, ¾ extension, undermount, 75 lb rating	Soft close, full extension, undermount, 100 lb rating
Sides	<sup>1</sup> ⁄2" furniture board; polypropylene laminate, miterfold	½" furniture board; polypropylene laminate, miterfold
Bottom	<sup>1</sup> / <sub>2</sub> " furniture board; polypropylene laminate, captured in a groove, glued from underneath	<sup>1</sup> /2" furniture board; polypropylene laminate, captured in a groove, glued from underneath
Back	<sup>1</sup> ⁄2" furniture board; polypropylene laminate, miterfold	1⁄2" furniture board, polypropylene laminate, miterfold
Drawer Front	Separate, attached with wafer screws	Separate, attached with wafer screws
Adjustment	Adjustable via wafer screws	Adjustable via wafer screws

BASE						Upgraded Soft Close Drawer		
CODE	DESCRIPTION	FT <sup>3</sup>	ST PRICE	PR PRICE	UD CODE	UD ST PRICE	UD PR PRICE	
B12	Base Cabinet 12" Wide	6.6	\$219.00	\$226.00	B12UD	\$258.00	\$267.00	
B15	Base Cabinet 15" Wide	8.2	\$231.00	\$238.00	B15UD	\$271.00	\$281.00	
B18	Base Cabinet 18" Wide	9.7	\$245.00	\$253.00	B18UD	\$285.00	\$295.00	
B21	Base Cabinet 21" Wide	11.3	\$261.00	\$269.00	B21UD	\$301.00	\$312.00	

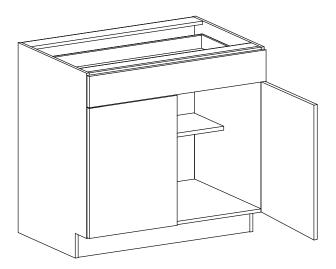
BASI	E DOUBLE DO	Upgraded Soft Close Drawer					
CODE	DESCRIPTION	FT <sup>3</sup>	ST PRICE	PR PRICE	UD CODE	UD ST PRICE	UD PR PRICE
B24	Base Cabinet 24" Wide	12.9	\$318.00	\$328.00	B24UD	\$357.00	\$369.00
B27	Base Cabinet 27" Wide	14.5	\$330.00	\$340.00	B27UD	\$369.00	\$382.00
B30	Base Cabinet 30" Wide	16.0	\$342.00	\$353.00	B30UD	\$381.00	\$394.00
B33	Base Cabinet 33" Wide	17.6	\$369.00	\$381.00	B33UD	\$408.00	\$422.00
B36	Base Cabinet 36" Wide	19.2	\$377.00	\$389.00	B36UD	\$416.00	\$430.00
B39	Base Cabinet 39" Wide	20.7	\$398.00	\$410.00	B39UD	\$436.00	\$450.00
B42	Base Cabinet 42" Wide	22.3	\$433.00	\$446.00	B42UD	\$449.00	\$463.00



#### BASE

- Comes standard with one half-depth adjustable shelf
- Shipped with hinges on right, can be changed in the field

\* ST- Standard solid colors



#### **BASE DOUBLE DOOR**

• Comes standard with one half-depth adjustable shelf

PR- Premium Wood Grain colors

CABINETS

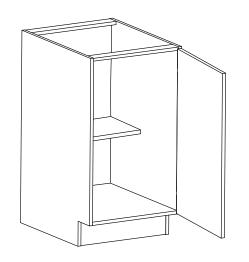
BASE

# BASE FULL HEIGHT DOOR

CODE	DESCRIPTION	FT <sup>3</sup>	ST PRICE	PR PRICE
B12FH	Full Height Door Base Cabinet 12" Wide	6.6	\$185.00	\$191.00
B15FH	Full Height Door Base Cabinet 15" Wide	8.2	\$199.00	\$205.00
B18FH	Full Height Door Base Cabinet 18" Wide	9.7	\$209.00	\$216.00
B21FH	Full Height Door Base Cabinet 21" Wide	11.3	\$221.00	\$228.00

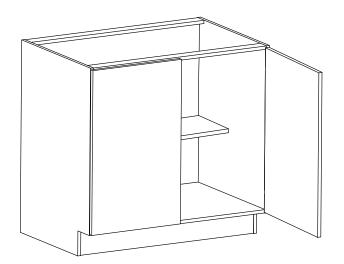
# BASE FULL HEIGHT DOUBLE DOOR

CODE	DESCRIPTION	FT <sup>3</sup>	ST PRICE	PR PRICE
B24FH	Full Height Door Base Cabinet 24" Wide	12.9	\$279.00	\$288.00
B27FH	Full Height Door Base Cabinet 27" Wide	14.5	\$284.00	\$293.00
B30FH	Full Height Door Base Cabinet 30" Wide	16.0	\$296.00	\$305.00
B33FH	Full Height Door Base Cabinet 33" Wide	17.6	\$308.00	\$318.00
B36FH	Full Height Door Base Cabinet 36" Wide	19.2	\$320.00	\$330.00
B39FH	Full Height Door Base Cabinet 39" Wide	20.7	\$359.00	\$370.00
B42FH	Full Height Door Base Cabinet 42" Wide	22.3	\$372.00	\$384.00



#### **BASE FULL HEIGHT DOOR**

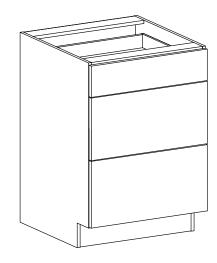
- Comes standard with one half-depth adjustable shelf
- Shipped with hinges on right, can be changed in the field



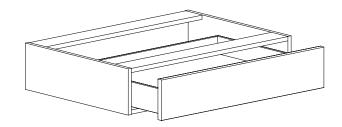
#### **BASE FULL HEIGHT DOUBLE DOOR**

• Comes standard with one half-depth adjustable shelf

DRAWER BASE					Upgraded Soft Close Drawer		
CODE	DESCRIPTION	FT <sup>3</sup>	ST PRICE	PR PRICE	UD CODE	UD ST PRICE	UD PR PRICE
DB312	Drawer Base Cabinet 12" Wide	6.6	\$346.00	\$357.00	DB312UD	\$470.00	\$488.00
DB315	Drawer Base Cabinet 15" Wide	8.2	\$362.00	\$373.00	DB315UD	\$487.00	\$506.00
DB318	Drawer Base Cabinet 18" Wide	9.7	\$380.00	\$392.00	DB318UD	\$505.00	\$524.00
DB321	Drawer Base Cabinet 21" Wide	11.3	\$396.00	\$408.00	DB321UD	\$522.00	\$542.00
DB324	Drawer Base Cabinet 24" Wide	12.9	\$415.00	\$428.00	DB324UD	\$540.00	\$560.00
DB327	Drawer Base Cabinet 27" Wide	14.5	\$423.00	\$436.00	DB327UD	\$549.00	\$569.00
DB330	Drawer Base Cabinet 30" Wide	16.0	\$447.00	\$461.00	DB330UD	\$573.00	\$594.00



KNEE BASE						Upgraded Soft Close Drawer		
CODE	DESCRIPTION	FT <sup>3</sup>	ST PRICE	PR PRICE	UD CODE	UD ST PRICE	UD PR PRICE	
KSD30	Knee Base Drawer 30" wide	3.0	\$160.00	\$165.00	KSD30UD	\$202.00	\$210.00	
KSD36	Knee Base Drawer 36" wide	3.6	\$173.0	\$179.0	KSD36UD	\$215.00	\$223.00	



• Cabinets are 21" deep

#### TRAY BASE CODE DESCRIPTION FT<sup>3</sup> ST PRICE

тв09

<ul><li>No shelve</li><li>Shipped v</li></ul>

Full Height Door Base Cabinet 9" Wide

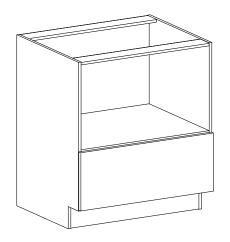
- ves
- with hinges on right, can be changed in the field

5.0

\$194.00

# MICROWAVE BASE CABINET

CODE	DESCRIPTION	FT <sup>3</sup>	ST PRICE	PR PRICE
MBC30	Microwave Base Cabinet 30" Wide	15.5	\$435.00	\$449.00



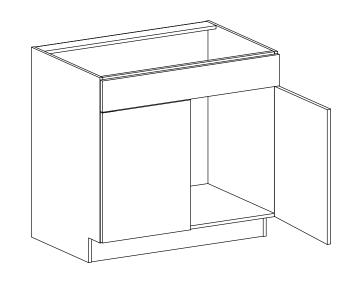
- Rough opening for microwave is 17"tall x 28.75" wide
- Interior and banding of microwave cavity color matched to fronts

# SINK BASE

CODE	DESCRIPTION
SB24	Sink Base Cabinet 24" Wide
SB27	Sink Base Cabinet 27" Wide
SB30	Sink Base Cabinet 30" Wide
SB33	Sink Base Cabinet 33" Wide
SB36	Sink Base Cabinet 36" Wide
SB39	Sink Base Cabinet 39" Wide
SB42	Sink Base Cabinet 42" Wide

# FARMHOUSE SINK BASE

CODE	DESCRIPTION
FSB30	Farmhouse Sink Base Cabinet 30" Wide
FSB33	Farmhouse Sink Base Cabinet 33" Wide
FSB36	Farmhouse Sink Base Cabinet 36" Wide



#### SINK BASE

• Sink Base False Front removeable

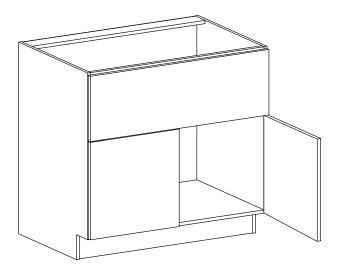
PR PRICE

\$200.00

FT <sup>3</sup>	ST PRICE	PR PRICE
14.0	\$290.00	\$299.00
15.0	\$295.00	\$304.00
16.0	\$318.00	\$328.00
17.6	\$326.00	\$336.00
19.2	\$350.00	\$361.00
20.7	\$358.00	\$369.00
22.0	\$373.00	\$385.00

FT <sup>3</sup>	ST PRICE	PR PRICE
15.8	\$430.00	\$443.00
17.3	\$440.00	\$454.00

18.9



\$450.00

\$464.00

#### FARMHOUSE SINK BASE

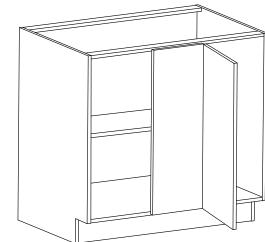
• Farmhouse Sink Base False front removeable

## EASY REACH CORNER BASE

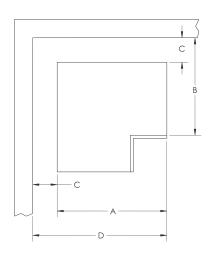
CODE	DESCRIPTION	FT <sup>3</sup>	ST PRICE	PR PRICE
BER36	BER36 Base Easy Reach Corner Cabinet	17.9	\$600.00	\$618.00
LS36	LS36 Lazy Susan Cabinet (Includes 2 Tray Kits)	17.9	\$840.00	\$866.00
LZSTK	Lazy Susan Tray Kit (Includes 1 Tray)	2.5	\$100.00	\$100.00

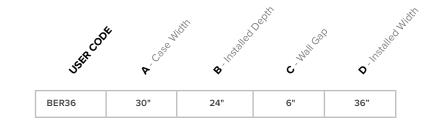
- BER36 comes standard with one adjustable shelf. Holes predrilled to accept Lazy Susan Tray Kit (LZSTK).
- Lazy Susan Tray Kit (LZSTK) comes with one Lazy Susan tray; if two are desired, a quantity of two must be purchased

UNI	VERSAL BLIND CORNER BASE			
CODE	DESCRIPTION	FT <sup>3</sup>	ST PRICE	PR PRICE
UBB39	Blind Base 39"	18.9	\$450.00	\$464.00
UBB42	Blind Base 42"	20.4	\$465.00	\$479.00
UBB45	Blind Base 45"	22.0	\$480.00	\$495.00

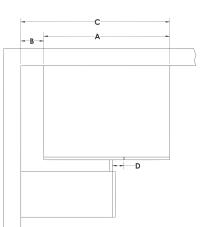


#### DIMENSIONS





#### SUGGESTED DIMENSIONS



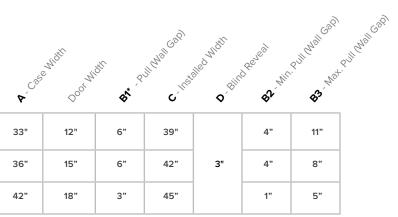
USER CODE BB39 33" BB42 36" BB45 42"

\* Must be installed using the "Suggested Pull B1" to achieve the stated size in the User Code. If installed using less than the "Suggested Pull B1," the "Blind Reveal" will be less than 3" and door swing clearance for adjacent items is restricted.

• Universal Blind Bases can be installed either right hand or left hand. They will ship with the door on the right side of the cabinet, but the door can be moved in the field with no drilling.

• Comes standard with one half-depth adjustable shelf .

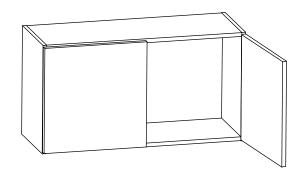
BB39 R- Blind Base 36" Right Hand pictured



WALL	. 12" HIGH			
CODE	DESCRIPTION	FT <sup>3</sup>	ST PRICE	PR PRICE
W2112	Wall Cabinet 21" Wide 12" High	2.2	\$123.00	\$127.00
W2412	Wall Cabinet 24" Wide 12" High	2.5	\$160.00	\$165.00
W3012	Wall Cabinet 30" Wide 12" High	3.1	\$172.00	\$178.00
W3312	Wall Cabinet 33" Wide 12" High	3.4	\$179.00	\$185.00
W3612	Wall Cabinet 36" Wide 12" High	3.7	\$183.00	\$189.00
W3912	Wall Cabinet 39" Wide 12" High	4.0	\$187.00	\$193.00
W3012/24	Wall Cabinet 30" Wide 12" High 24" Deep	4.9	\$203.00	\$232.00
W3312/24	Wall Cabinet 33" Wide 12" High 24" Deep	4.9	\$207.00	\$214.00
W3612/24	Wall Cabinet 36" Wide 12" High 24" Deep	7.0	\$210.00	\$217.00
W3912/24	Wall Cabinet 39" Wide 12" High 24" Deep	7.6	\$225.00	\$232.00

# WALL 15" HIGH

CODE	DESCRIPTION	FT <sup>3</sup>	ST PRICE	PR PRICE
W2115	Wall Cabinet 21" Wide 15" High	2.7	\$128.00	\$132.00
W3015	Wall Cabinet 30" Wide 15" High	3.9	\$178.00	\$184.00
W3315	Wall Cabinet 33" Wide 15" High	4.2	\$187.00	\$193.00
W3615	Wall Cabinet 36" Wide 15" High	4.6	\$192.00	\$198.00
W3915	Wall Cabinet 39" Wide 15" High	5.0	\$195.00	\$201.00
W3015/24	Wall Cabinet 30" Wide 15" High 24" Deep	6.0	\$212.00	\$237.00
W3315/24	Wall Cabinet 33" Wide 15" High 24" Deep	7.9	\$217.00	\$224.00
W3615/24	Wall Cabinet 36" Wide 15" High 24" Deep	8.7	\$221.00	\$228.00
W3915/24	Wall Cabinet 39" Wide 15" High 24" Deep	9.4	\$230.00	\$237.00



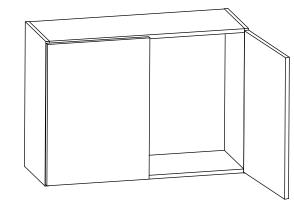
No shelf included

• 21" wide cabinet has only one door

W3012 12" high pictured

# WALL 18" HIGH

CODE	DESCRIPTION
W2118	Wall Cabinet 21" Wide 18" High
W2418	Wall Cabinet 24" Wide 18" High
W3018	Wall Cabinet 30" Wide 18" High
W3318	Wall Cabinet 33" Wide 18" High
W3618	Wall Cabinet 36" Wide 18" High
W3918	Wall Cabinet 39" Wide 18" High
W3018/24	Wall Cabinet 30" Wide 18" High 24" Deep
W3318/24	Wall Cabinet 33" Wide 18" High 24" Deep
W3618/24	Wall Cabinet 36" Wide 18" High 24" Deep
W3918/24	Wall Cabinet 39" Wide 18" High 24" Deep



WALL CABINETS

FT <sup>3</sup>	ST PRICE	PR PRICE
3.2	\$136.00	\$141.00
3.7	\$173.00	\$179.00
4.6	\$185.00	\$191.00
5.0	\$197.00	\$203.00
5.5	\$202.00	\$209.00
5.9	\$212.00	\$219.00
8.6	\$222.00	\$229.00
9.4	\$228.00	\$235.00
10.3	\$234.00	\$242.00
11.1	\$242.00	\$250.00

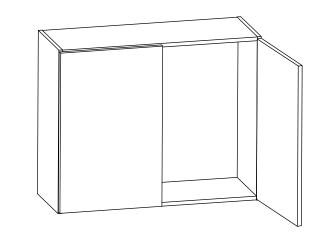
No shelf included

• 21" wide cabinet has only one door



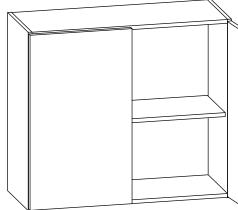
# WALL 21" HIGH

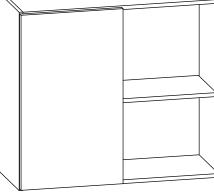
CODE	DESCRIPTION	FT <sup>3</sup>	ST PRICE	PR PRICE
W2121	Wall Cabinet 21" Wide 21" High	4.0	\$143.00	\$148.00
W3021	Wall Cabinet 30" Wide 21" High	5.3	\$197.00	\$203.00
W3321	Wall Cabinet 33" Wide 21" High	5.8	\$205.00	\$212.00
W3621	Wall Cabinet 36" Wide 21" High	6.3	\$214.00	\$221.00
W3921	Wall Cabinet 39" Wide 21" High	6.8	\$219.00	\$226.00
W3021/24	Wall Cabinet 30" Wide 21" High 24" Deep	9.9	\$234.00	\$242.00
W3321/24	Wall Cabinet 33" Wide 21" High 24" Deep	10.9	\$240.00	\$248.00
W3621/24	Wall Cabinet 36" Wide 21" High 24" Deep	11.9	\$247.00	\$255.00
W3921/24	Wall Cabinet 39" Wide 21" High 24" Deep	12.9	\$257.00	\$265.00



- No shelf included
- 21" wide cabinet has only one door

CODE	DESCRIPTION
W2124	Wall Cabinet 21" Wide 24" High
W2424	Wall Cabinet 24" Wide 24" High
W3024	Wall Cabinet 30" Wide 24" High
W3324	Wall Cabinet 33" Wide 24" High
W3624	Wall Cabinet 36" Wide 24" High
W3924	Wall Cabinet 39" Wide 24" High
W3024/24	Wall Cabinet 30" Wide 24" High 24" Deep
W3324/24	Wall Cabinet 33" Wide 24" High 24" Deep
W3624/24	Wall Cabinet 36" Wide 24" High 24" Deep
W3924/24	Wall Cabinet 39" Wide 24" High 24" Deep





T

FT <sup>3</sup>	ST PRICE	PR PRICE
4.2	\$158.00	\$163.00
4.9	\$193.00	\$199.00
5.8	\$216.00	\$223.00
6.0	\$226.00	\$233.00
6.9	\$232.00	\$239.00
7.5	\$242.00	\$250.00
11.3	\$252.00	\$260.00
12.4	\$260.00	\$268.00
13.5	\$268.00	\$277.00
14.6	\$279.00	\$288.00

- Comes standard with one adjustable shelf
- 21" wide cabinet has only one door

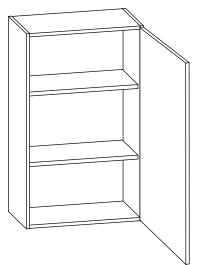


# WALL 30" HIGH SINGLE DOOR

CODE	DESCRIPTION	FT <sup>3</sup>	ST PRICE	PR PRICE
W930	Wall Cabinet 9" Wide 30" High	2.3	\$133.00	\$137.00
W1230	Wall Cabinet 12" Wide 30" High	3.0	\$144.00	\$149.00
W1530	Wall Cabinet 15" Wide 30" High	3.7	\$154.00	\$159.00
W1830	Wall Cabinet 18" Wide 30" High	4.4	\$165.00	\$170.00
W2130	Wall Cabinet 21" Wide 30" High	5.2	\$177.00	\$183.00

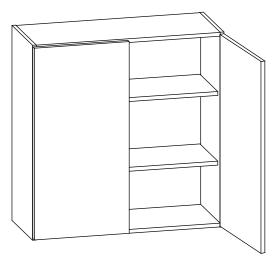
# WALL 30" HIGH DOUBLE DOOR

CODE	DESCRIPTION	FT <sup>3</sup>	ST PRICE	PR PRICE
W2430	Wall Cabinet 24" Wide 30" High	6.0	\$223.00	\$230.00
W2730	Wall Cabinet 27" Wide 30" High	6.6	\$233.00	\$240.00
W3030	Wall Cabinet 30" Wide 30" High	7.3	\$244.00	\$252.00
W3330	Wall Cabinet 33" Wide 30" High	8.1	\$254.00	\$262.00
W3630	Wall Cabinet 36" Wide 30" High	8.7	\$267.00	\$276.00
W3930	Wall Cabinet 39" Wide 30" High	8.8	\$295.00	\$304.00
W4230	Wall Cabinet 42" Wide 30" High	9.4	\$314.00	\$324.00



#### SINGLE DOOR

- Comes standard with two adjustable shelves
- Reversible for right hand & left hand by flipping upside down



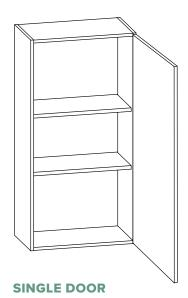
#### **DOUBLE DOOR**

- Comes standard with two adjustable shelves
- 39" and 42" W cabinets have center stile

WALL 36" HIGH SINGLE DOOR						
CODE	DESCRIPTION	FT <sup>3</sup>	ST PRICE	PR PRICE		
W0936	Wall Cabinet 9" Wide 36" High	2.5	\$178.00	\$184.00		
W1236	Wall Cabinet 12" Wide 36" High	3.3	\$175.00	\$181.00		
W1536	Wall Cabinet 15" Wide 36" High	4.3	\$187.00	\$193.00		
W1836	Wall Cabinet 18" Wide 36" High	5.4	\$197.00	\$203.00		
W2136	Wall Cabinet 21" Wide 36" High	5.8	\$218.00	\$225.00		

# WALL 36" HIGH DOUBLE D

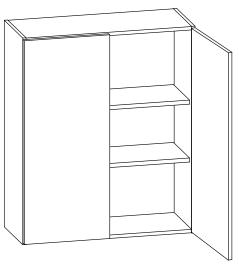
CODE	DESCRIPTION	FT <sup>3</sup>	ST PRICE	PR PRICE
W2436	Wall Cabinet 24" Wide 36" High	6.5	\$278.00	\$287.00
W2736	Wall Cabinet 27" Wide 36" High	7.5	\$286.00	\$295.00
W3036	Wall Cabinet 30" Wide 36" High	8.3	\$298.00	\$307.00
W3336	Wall Cabinet 33" Wide 36" High	9.0	\$323.00	\$333.00
W3636	Wall Cabinet 36" Wide 36" High	9.8	\$331.00	\$341.00
W3936	Wall Cabinet 39" Wide 36" High	10.8	\$334.00	\$345.00
W4236	Wall Cabinet 42" Wide 36" High	11.5	\$341.00	\$352.00



#### Comes standard with two adjustable shelves

• Reversible for right hand & left hand by flipping upside down

$\mathbf{O}\mathbf{O}$	D)



#### **DOUBLE DOOR**

Comes standard with two adjustable shelves

• 39" and 42" W cabinets have center stile

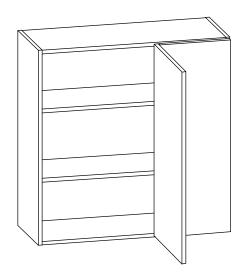
## WALL 42" HIGH SINGLE DOOR

CODE	DESCRIPTION	FT <sup>3</sup>	ST PRICE	PR PRICE
W0942	Wall Cabinet 9" Wide 42" High	1.8	\$191.00	\$197.00
W1242	Wall Cabinet 12" Wide 42" High	3	\$196.00	\$202.00
W1542	Wall Cabinet 15" Wide 42" High	4	\$209.00	\$216.00
W1842	Wall Cabinet 18" Wide 42" High	4.8	\$228.00	\$235.00
W2142	Wall Cabinet 21" Wide 42" High	5.8	\$249.00	\$257.00

# WALL 42" HIGH DOUBLE DOOR

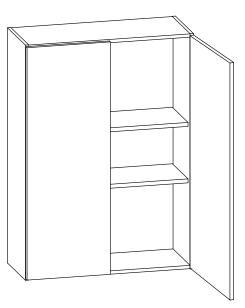
CODE	DESCRIPTION	FT <sup>3</sup>	ST PRICE	PR PRICE
W2442	Wall Cabinet 24" Wide 42" High	6.8	\$296.00	\$305.00
W2742	Wall Cabinet 27" Wide 42" High	7.8	\$304.00	\$314.00
W3042	Wall Cabinet 30" Wide 42" High	8.8	\$323.00	\$333.00
W3342	Wall Cabinet 33" Wide 42" High	9.5	\$348.00	\$359.00
W3642	Wall Cabinet 36" Wide 42" High	10.5	\$364.00	\$364.00
W3942	Wall Cabinet 39" Wide 42" High	11.5	\$366.00	\$375.00
W4242	Wall Cabinet 42" Wide 42" High	12.5	\$368.00	\$380.00

BLIND WALL CABINET						
CODE	DESCRIPTION	FT <sup>3</sup>	ST PRICE	PR PRICE		
WB3330	Wall Blind Cabinet 33" X 30" High Reversible R/L	7.3	\$373.00	\$385.00		
WB3630	Wall Blind Cabinet 36" X 30" High Reversible R/L	8.0	\$402.00	\$415.00		
WB3336	Wall Blind Cabinet 33"x 36" High Reversible R/L	8.3	\$417.00	\$430.00		
WB3636	Wall Blind Cabinet 36"x 36" High Reversible R/L	9.0	\$432.00	\$445.00		
WB3342	Wall Blind Cabinet 33"x 42" High Reversible R/L	8.8	\$445.00	\$459.00		
WB3642	Wall Blind Cabinet 36"x 42" High Reversible R/L	9.5	\$462.00	\$476.00		



#### SINGLE DOOR


- Comes standard with two adjustable shelves
- Reversible for right hand & left hand by flipping upside down



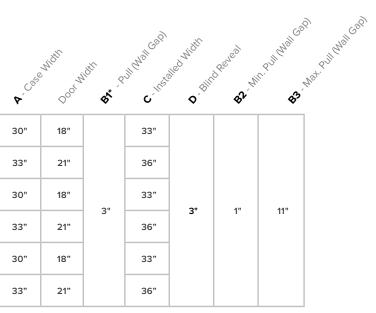
#### **DOUBLE DOOR**

- Comes standard with two adjustable shelves
- 39" and 42" W cabinets have center stile

# SUGGESTED DIMENSIONS USER CODE - - D



- Constructed with a solid, full coverage blind panel
- Comes standard with two adjustable shelves
- Reversible for right hand & left hand by flipping upside down

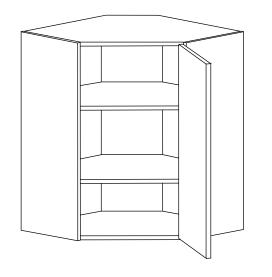


 $^*$  Must be installed using the "Suggested Pull B1" to achieve the stated size in the User Code. If installed using less than the "Suggested Pull B1," the "Blind Reveal" will be less than 3" and door swing clearance for adjacent items is restricted.

# WALL DIAGONAL CABINET

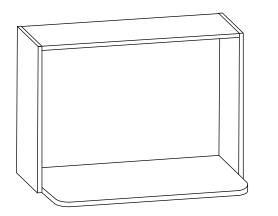
CODE	DESCRIPTION	FT <sup>3</sup>	ST PRICE	PR PRICE
WDC2430	Wall Diagonal Cabinet 24" Wide 30" High	10.6	\$386.00	\$398.00
WDC2730	Wall Diagonal Cabinet 27" Wide 30" High	12.8	\$446.00	\$460.00
WDC2436	Wall Diagonal Cabinet 24" Wide 36" High	12	\$423.00	\$436.00
WDC2736	Wall Diagonal Cabinet 27" Wide 36" High	15.3	\$441.00	\$455.00
WDC2442	Wall Diagonal Cabinet 24" Wide 42" High	10.5	\$456.00	\$470.00
WDC2742	Wall Diagonal Cabinet 27" Wide 42" High	14	\$496.00	\$511.00

UNIVERSAL OVEN CABINET			Upgra	ded Soft Close	Drawer		
CODE	DESCRIPTION	FT <sup>3</sup>	ST PRICE	PR PRICE	UD CODE	UD ST PRICE	UD PR PRICE
UOC3384	Oven Cabinet 33" Wide 84" High	41.8	\$990.00	\$1020.00	UOC3384UD	\$1,032.00	\$1,065.00
UOC3390	Oven Cabinet 33" Wide 90" High	44.8	\$1,000.00	\$1,030.00	UOC3390UD	\$1,042.00	\$1,075.00
UOC3396	Oven Cabinet 33" Wide 96" High	47.7	\$1,010.00	\$1,041.00	UOC3396UD	\$1,052.00	\$1,085.00




- Comes standard with two adjustable shelves
- 27" wide cabinets are bump-out cabinets that are 15" deep on each side

WALL MICROWAVE CABINET						
CODE	DESCRIPTION	FT <sup>3</sup>	ST PRICE	PR PRICE		
WMC3018	Wall Microwave Cabinet 30" Wide 18" High	6.5	\$303.00	\$313.00		



- Interior of cabinet matches kitchen door color
- Bottom shelf is 18" deep



• Full sheet attached with clips for cut out

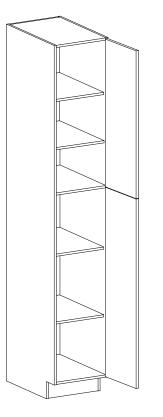


# LINEN SINGLE DOOR (21" DEPTH)

CODE	DESCRIPTION	FT <sup>3</sup>	ST PRICE	PR PRICE
LC1284	Linen Cabinet 12" Wide 84" High	17.1	\$566.00	\$583.00
LC1584	Linen Cabinet 15" Wide 84" High	17.1	\$570.00	\$588.00
LC1884	Linen Cabinet 18" Wide 84" High	19.3	\$595.00	\$613.00
LC2184	Linen Cabinet 21" Wide 84" High	19.3	\$643.00	\$663.00

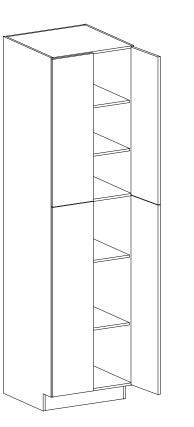
# LINEN DOUBLE DOOR (21" DEPTH)

CODE	DESCRIPTION	FT <sup>3</sup>	ST PRICE	PR PRICE
LC2484	Linen Cabinet 24" Wide 84" High	30	\$715.00	\$737.00



#### SINGLE DOOR

- Comes standard with four adjustable, full-depth shelves plus one fixed shelf
- Shipped with hinges on right, reversible
- Linen cabinet depth = 21"
- Utility cabinet depth = 24"



#### **DOUBLE DOOR**

- Comes standard with four adjustable, full-depth shelves plus one fixed shelf
- Linen cabinet depth = 21"
- Utility cabinet depth = 24"

# UTILITY SINGLE DOOR (24'

CODE	DESCRIPTION	FT <sup>3</sup>	ST PRICE	PR PRICE
UC1284	Utility Cabinet 12" Wide 84" High	14	\$568.00	\$586.00
UC1584	Utility Cabinet 15" Wide 84" High	17.5	\$592.00	\$610.00
UC1884	Utility Cabinet 18" Wide 84" High	21	\$616.00	\$635.00
UC2184	Utility Cabinet 21" Wide 84" High	24.5	\$645.00	\$665.00
UC1290	Utility Cabinet 12" Wide 90" High	15.8	\$634.00	\$654.00
UC1590	Utility Cabinet 15" Wide 90" High	19.8	\$664.00	\$684.00
UC1890	Utility Cabinet 18" Wide 90" High	23.5	\$701.00	\$723.00
UC2190	Utility Cabinet 21" Wide 90" High	27.5	\$757.00	\$780.00
UC1296	Utility Cabinet 12" Wide 96" High	16.8	\$642.00	\$662.00
UC1596	Utility Cabinet 15" Wide 96" High	21	\$675.00	\$696.00
UC1896	Utility Cabinet 18" Wide 96" High	25	\$713.00	\$735.00
UC2196	Utility Cabinet 21" Wide 96" High	29.3	\$770.00	\$794.00

# UTILITY DOUBLE DOOR (24

CODE	DESCRIPTION
UC2484	Utility Cabinet 24" Wide 84" High
UC2784	Utility Cabinet 27" Wide 84" High
UC3084	Utility Cabinet 30" Wide 84" High
UC2490	Utility Cabinet 24" Wide 90" High
UC2790	Utility Cabinet 27" Wide 90" High
UC3090	Utility Cabinet 30" Wide 90" High
UC2496	Utility Cabinet 24" Wide 96" High
UC2796	Utility Cabinet 27" Wide 96" High
UC3096	Utility Cabinet 30" Wide 96" High

9	D			

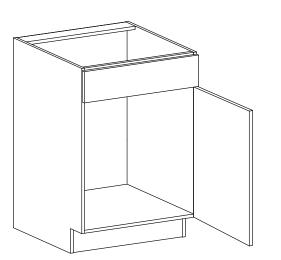
4" DEPTH)			
	FT <sup>3</sup>	ST PRICE	PR PRICE
	30.6	\$749.00	\$772.00
	34.6	\$809.00	\$834.00
	38.6	\$829.00	\$854.00
	31.3	\$844.00	\$870.00
	35.3	\$906.00	\$934.00
	39.3	\$925.00	\$953.00
	32	\$856.00	\$882.00
	36	\$914.00	\$942.00
	40	\$934.00	\$963.00

# LINEN / UTILIT)

# VANITY SINK BASE SINGLE DOOR

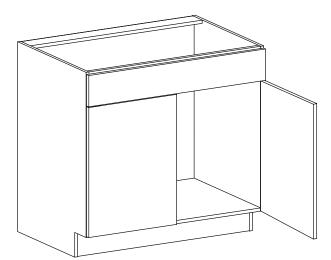
CODE	DESCRIPTION	FT <sup>3</sup>	ST PRICE	PR PRICE
VSB21	Vanity Sink Base 21" wide	6.4	\$229.00	\$236.00

VANITY SINK BASE DOUBLE DOOR								
CODE	DESCRIPTION	FT <sup>3</sup>	ST PRICE	PR PRICE				
VSB24	Vanity Sink Base 24" wide	11.2	\$282.00	\$291.00				
VSB27	Vanity Sink Base 27" wide	12.5	\$290.00	\$299.00				
VSB30	Vanity Sink Base 30" wide	13.9	\$300.00	\$309.00				
VSB33	Vanity Sink Base 33" wide	14	\$319.00	\$329.00				
VSB36	Vanity Sink Base 36" wide	17.3	\$329.00	\$339.00				
VSB39	Vanity Sink Base 39" Wide	17.7	\$366.00	\$377.00				
VSB42	Vanity Sink Base 42" Wide	18.2	\$391.00	\$402.00				



SINGLE DOOR

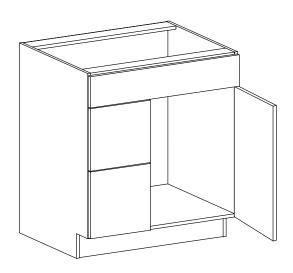
• Shipped with hinges on right, reversible



#### **DOUBLE DOOR**

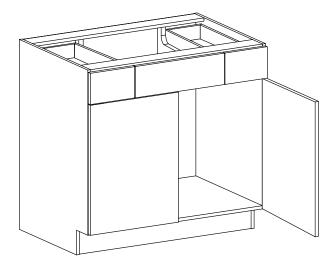
VANITY SINK DRAWER & DOOR BASE						ded Soft Close	Drawer
CODE	DESCRIPTION	FT <sup>3</sup>	ST PRICE	PR PRICE	UD CODE	UD ST PRICE	UD PR PRICE
VSBD30 R	Vanity Sink Base Drawer Cabinet 30" Wide RH	14	\$532.00	\$548.00	VSBD30UD R	\$615.00	\$636.00
VSBD30 L	Vanity Sink Base Drawer Cabinet 30" Wide LH	14	\$532.00	\$548.00	VSBD30UD L	\$615.00	\$636.00
VSBD36 R	Vanity Sink Base Drawer Cabinet 36" Wide RH	16.6	\$601.00	\$620.00	VSBD36UD R	\$685.00	\$708.00
VSBD36 L	Vanity Sink Base Drawer Cabinet 36" Wide LH	16.6	\$601.00	\$620.00	VSBD36UD L	\$685.00	\$708.00

VANITY SINK DRAWER BASE					Upgraded Soft Close Drawer		
CODE	DESCRIPTION	FT <sup>3</sup>	ST PRICE	PR PRICE	UD CODE	UD ST PRICE	UD PR PRICE
VSBD36DD	Vanity Sink Base Drawer 36" Wide w/ 2 Drawers	15.8	\$591.00	\$609.00	VSBD36DDUD	\$675.00	\$698.00
VSBD39DD	Vanity Sink Base Drawer 39" Wide w/ 2 Drawers	15.8	\$600.00	\$618.00	VSBD39DDUD	\$684.00	\$707.00
VSBD42DD	Vanity Sink Base Drawer 42" Wide w/ 2 Drawers	15.8	\$613.00	\$632.00	VSBD42DDUD	\$697.00	\$721.00



#### VANITY SINK DRAWER & DOOR

- Right hand / left hand must be specified
- 30" wide cabinet consists of two 12" wide drawers, one 18" door, and one false drawer front
- 36" wide cabinet consists of two 12" wide drawers, two 12" doors and one false drawer front
- Picture shown illustrates left handed version of cabinet



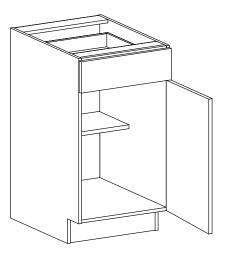
#### VANITY SINK DRAWER BASE

- Each drawer front uses a 9" drawer front.
- Inside dimension of drawer box is 5.75"

Vanity 37

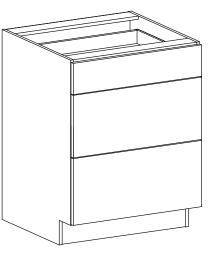
VANITY BASE					Upgraded Soft Close Drawer		
CODE	DESCRIPTION	FT <sup>3</sup>	ST PRICE	PR PRICE	UD CODE	UD ST PRICE	UD PR PRICE
VB12	Vanity Base Cabinet 12" Wide	6.5	\$211.00	\$218.00	VB12UD	\$250.00	\$259.00
VB15	Vanity Base Cabinet 15" Wide	7.5	\$223.00	\$230.00	VB15UD	\$262.00	\$271.00
VB18	Vanity Base Cabinet 18" Wide	9.6	\$235.00	\$243.00	VB18UD	\$275.00	\$285.00
VB21	Vanity Base Cabinet 21" Wide	11	\$254.00	\$262.00	VB21UD	\$296.00	\$307.00
VB24	Vanity Base Cabinet 24" Wide	13	\$286.00	\$295.00	VB24UD	\$328.00	\$339.00
VB39	Vanity Base Cabinet 39" Wide	17.7	\$391.00	\$403.00	VB39UD	\$430.00	\$445.00
VB42	Vanity Base Cabinet 42" Wide	18.2	\$425.00	\$438.00	VB42UD	\$464.00	\$480.00

VANITY DRAWER BASE					Upgraded Soft Close Drawer		
CODE	DESCRIPTION	FT <sup>3</sup>	ST PRICE	PR PRICE	UD CODE	UD ST PRICE	UD PR PRICE
VDB312	Vanity Drawer Base Cabinet 12" Wide	2.0	\$339.00	\$350.00	VDB312UD	\$464.00	\$482.00
VDB315	Vanity Drawer Base Cabinet 15" Wide	3.1	\$355.00	\$366.00	VDB315UD	\$480.00	\$498.00
VDB318	Vanity Drawer Base Cabinet 18" Wide	4.5	\$373.00	\$385.00	VDB318UD	\$498.00	\$517.00
VDB321	Vanity Drawer Base Cabinet 21" Wide	8.0	\$391.00	\$403.00	VDB321UD	\$517.00	\$536.00
VDB324	Vanity Drawer Base Cabinet 24" Wide	8.5	\$402.00	\$415.00	VDB324UD	\$528.00	\$548.00



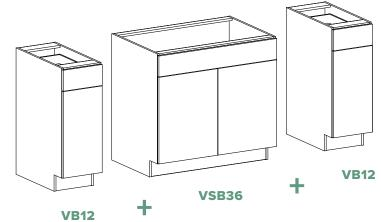
#### VANITY BASE

- Comes standard with one half-depth adjustable shelf
- Shipped with hinges on right, reversible



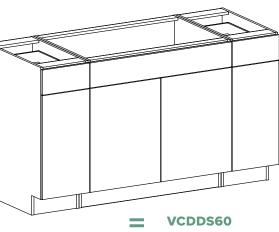
VANITY DRAWER BASE

COMBO VANITY CABINETS						Upgraded Soft Close Drawer			
CODE	DESCRIPTION	FT <sup>3</sup>	ST PRICE	PR PRICE	UD CODE	UD ST PRICE	UD PR PRICE		
VCDS60	Vanity Combo Base 60" Wide 2 Bwl (VSB24, VDB312, VSB24)	17.7	\$813.00	\$837.00	VCDS60UD	\$914.00	\$945.00		
VCDDS60	Vanity Combo Base 60" Wide 1 Bwl (VB12, VSB36, VB12)	6.1	\$676.00	\$696.00	VCDDS60UD	\$739.00	\$763.00		
VCDDS54	Vanity Combo Base 54" Wide 1 Bwl (VB15, VSB24, VB15)	13.9	\$656.00	\$676.00	VCDDS54UD	\$718.00	\$742.00		
VCDDS48	Vanity Combo Base 48" Wide 1 Bwl (VB12, VSB24, VB12)	11.9	\$634.00	\$653.00	VCDDS48UD	\$697.00	\$720.00		
VCDS72	Vanity Combo Base 72" Wide 2 Bwl (VSB30, VDB312, VSB30)	26.3	\$846.00	\$871.00	VCDS72UD	\$947.00	\$979.00		
VCDDS72	Vanity Combo Base 72" Wide 1 Bwl (VB18, VSB36, VB18 )	11	\$720.00	\$742.00	VCDDS72UD	\$784.00	\$810.00		
VCDS66	Vanity Combo Base 66" Wide 2 Bwl (VSB27, VDB312, VSB27)	21.7	\$828.00	\$853.00	VCDS66UD	\$929.00	\$960.00		
VCDDS66	Vanity Combo Base 66" Wide 1 Bwl (VB15, VSB36, VB15)	24.2	\$698.00	\$719.00	VCDDS66UD	\$761.00	\$786.00		



 Combo vanitites are made up of a combination of severa individual vanity cabinets

 Cabinets will ship individually and be installed side by side to give the appearance of a larger vanity



# **OTHER CABINET OPTIONS**

#### **CABINETS ONLY (NO DOOR/DRAWER FRONTS)**

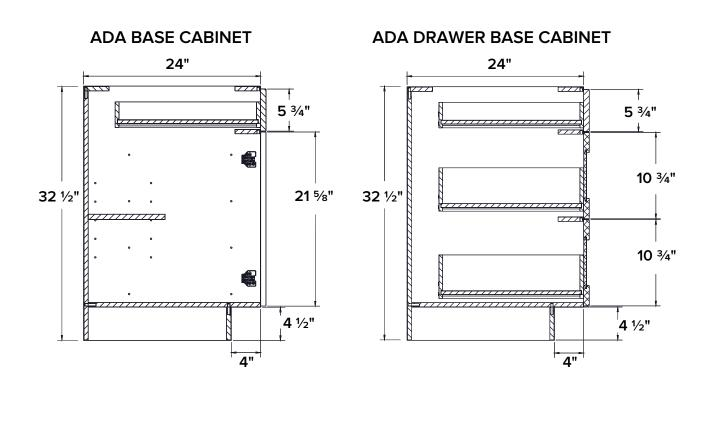
#### FULLY ASSEMBLED CABINETS WITH NO FRONTS ARE AVAILABLE.

Expand your finish options by using Sauder cabinets with your own door and drawer fronts. Sauder's three cabinet finishes (Glacier White, Modern Gray, and Slate) give flexibility to use many different door/drawer front finishes. Standard drawer only. Upgraded soft close drawer not available. Extended Lead Time

#### **ADA COMPLIANT CABINETS**

CABINETS MEET THE AMERICAN DISABILITIES ACT (ADA) GUIDELINES FOR ACCESSIBILITY. ADA specific features include an overall height of 32 <sup>1</sup>/<sub>2</sub>" on base and vanity cabinets.

# ADA COMPLIANT CABINET DIMENSIONS



# ADA COMPLIANT BASE CABINETS

BASE (	۸۵۷	Unarad	ed Soft Close D	rawer			
BASE (					opgruu		
CODE	DESCRIPTION	FT <sup>3</sup>	ST PRICE	PR PRICE	UD CODE	UD ST PRICE	UD PR PRICE
B12-ADA	Base Cabinet 12" Wide ADA Height	6.2	\$216.00	\$223.00	B12UD-ADA	\$258.00	\$267.00
B15-ADA	Base Cabinet 15" Wide ADA Height	7.7	\$229.00	\$236.00	B15UD-ADA	\$271.00	\$281.00
B18-ADA	Base Cabinet 18" Wide ADA Height	9.2	\$243.00	\$251.00	B18UD-ADA	\$285.00	\$295.00
B21-ADA	Base Cabinet 21" Wide ADA Height	10.7	\$259.00	\$267.00	B21UD-ADA	\$301.00	\$312.00
BASE D	OUBLE DOOR (ADA)	)			Upgrad	ed Soft Close D	rawer
B24-ADA	Base Cabinet 24" Wide ADA Height	12.2	\$315.00	\$325.00	B24UD-ADA	\$357.00	\$369.00
B27-ADA	Base Cabinet 27" Wide ADA Height	13.6	\$327.00	\$337.00	B27UD-ADA	\$369.00	\$382.00
B30-ADA	Base Cabinet 30" Wide ADA Height	15.1	\$342.00	\$350.00	B30UD-ADA	\$381.00	\$394.00
B33-ADA	Base Cabinet 33" Wide ADA Height	16.6	\$366.00	\$377.00	B33UD-ADA	\$408.00	\$422.00
B36-ADA	Base Cabinet 36" Wide ADA Height	18.1	\$374.00	\$386.00	B36UD-ADA	\$416.00	\$430.00
B39-ADA	Base Cabinet 39" Wide ADA Height	19.6	\$398.00	\$410.00	B39UD-ADA	\$436.00	\$450.00
B42-ADA	Base Cabinet 42" Wide ADA Height	21.1	\$433.00	\$446.00	B42UD-ADA	\$449.00	\$463.00
DRAWE	R BASE (ADA)				Upgrad	ed Soft Close D	rawer
DB312-ADA	Drawer Base Cabinet 12" Wide ADA Height	6.2	\$344.00	\$355.00	DB312UD-ADA	\$470.00	\$488.00
DB315-ADA	Drawer Base Cabinet 15" Wide ADA Height	7.7	\$361.00	\$372.00	DB315UD-ADA	\$487.00	\$506.00
DB318-ADA	Drawer Base Cabinet 18" Wide ADA Height	9.2	\$379.00	\$391.00	DB318UD-ADA	\$505.00	\$524.00
DB321-ADA	Drawer Base Cabinet 21" Wide ADA Height	10.7	\$396.00	\$408.00	DB321UD-ADA	\$522.00	\$542.00
DB324-ADA	Drawer Base Cabinet 24" Wide ADA Height	12.2	\$414.00	\$427.00	DB324UD-ADA	\$540.00	\$560.00
DB327-ADA	Drawer Base Cabinet 27" Wide ADA Height	13.6	\$423.00	\$436.00	DB327UD-ADA	\$549.00	\$569.00
DB330-ADA	Drawer Base Cabinet 30" Wide ADA Height	15.1	\$447.00	\$461.00	DB330UD-ADA	\$573.00	\$594.00

BASE (					Upgrad	ed Soft Close D	rawer
CODE	DESCRIPTION	FT <sup>3</sup>	ST PRICE	PR PRICE	UD CODE	UD ST PRICE	UD PR PRICE
B12-ADA	Base Cabinet 12" Wide ADA Height	6.2	\$216.00	\$223.00	B12UD-ADA	\$258.00	\$267.00
B15-ADA	Base Cabinet 15" Wide ADA Height	7.7	\$229.00	\$236.00	B15UD-ADA	\$271.00	\$281.00
B18-ADA	Base Cabinet 18" Wide ADA Height	9.2	\$243.00	\$251.00	B18UD-ADA	\$285.00	\$295.00
B21-ADA	Base Cabinet 21" Wide ADA Height	10.7	\$259.00	\$267.00	B21UD-ADA	\$301.00	\$312.00
BASE D	OUBLE DOOR (ADA)	)			Upgrad	ed Soft Close D	rawer
B24-ADA	Base Cabinet 24" Wide ADA Height	12.2	\$315.00	\$325.00	B24UD-ADA	\$357.00	\$369.00
B27-ADA	Base Cabinet 27" Wide ADA Height	13.6	\$327.00	\$337.00	B27UD-ADA	\$369.00	\$382.00
B30-ADA	Base Cabinet 30" Wide ADA Height	15.1	\$342.00	\$350.00	B30UD-ADA	\$381.00	\$394.00
B33-ADA	Base Cabinet 33" Wide ADA Height	16.6	\$366.00	\$377.00	B33UD-ADA	\$408.00	\$422.00
B36-ADA	Base Cabinet 36" Wide ADA Height	18.1	\$374.00	\$386.00	B36UD-ADA	\$416.00	\$430.00
B39-ADA	Base Cabinet 39" Wide ADA Height	19.6	\$398.00	\$410.00	B39UD-ADA	\$436.00	\$450.00
B42-ADA	Base Cabinet 42" Wide ADA Height	21.1	\$433.00	\$446.00	B42UD-ADA	\$449.00	\$463.00
DRAWE	R BASE (ADA)				Upgrad	ed Soft Close D	rawer
DB312-ADA	Drawer Base Cabinet 12" Wide ADA Height	6.2	\$344.00	\$355.00	DB312UD-ADA	\$470.00	\$488.00
DB315-ADA	Drawer Base Cabinet 15" Wide ADA Height	7.7	\$361.00	\$372.00	DB315UD-ADA	\$487.00	\$506.00
DB318-ADA	Drawer Base Cabinet 18" Wide ADA Height	9.2	\$379.00	\$391.00	DB318UD-ADA	\$505.00	\$524.00
DB321-ADA	Drawer Base Cabinet 21" Wide ADA Height	10.7	\$396.00	\$408.00	DB321UD-ADA	\$522.00	\$542.00
DB324-ADA	Drawer Base Cabinet 24" Wide ADA Height	12.2	\$414.00	\$427.00	DB324UD-ADA	\$540.00	\$560.00
DB327-ADA	Drawer Base Cabinet 27" Wide ADA Height	13.6	\$423.00	\$436.00	DB327UD-ADA	\$549.00	\$569.00
DB330-ADA	Drawer Base Cabinet 30" Wide ADA Height	15.1	\$447.00	\$461.00	DB330UD-ADA	\$573.00	\$594.00

BASE (	ADA)	Upgraded Soft Close Drawer					
CODE	DESCRIPTION	FT <sup>3</sup>	ST PRICE	PR PRICE	UD CODE	UD ST PRICE	UD PR PRICE
B12-ADA	Base Cabinet 12" Wide ADA Height	6.2	\$216.00	\$223.00	B12UD-ADA	\$258.00	\$267.00
B15-ADA	Base Cabinet 15" Wide ADA Height	7.7	\$229.00	\$236.00	B15UD-ADA	\$271.00	\$281.00
B18-ADA	Base Cabinet 18" Wide ADA Height	9.2	\$243.00	\$251.00	B18UD-ADA	\$285.00	\$295.00
B21-ADA	Base Cabinet 21" Wide ADA Height	10.7	\$259.00	\$267.00	B21UD-ADA	\$301.00	\$312.00
BASE	DOUBLE DOOR (ADA	)			Upgrad	ed Soft Close D	Prawer
B24-ADA	Base Cabinet 24" Wide ADA Height	12.2	\$315.00	\$325.00	B24UD-ADA	\$357.00	\$369.00
B27-ADA	Base Cabinet 27" Wide ADA Height	13.6	\$327.00	\$337.00	B27UD-ADA	\$369.00	\$382.00
B30-ADA	Base Cabinet 30" Wide ADA Height	15.1	\$342.00	\$350.00	B30UD-ADA	\$381.00	\$394.00
B33-ADA	Base Cabinet 33" Wide ADA Height	16.6	\$366.00	\$377.00	B33UD-ADA	\$408.00	\$422.00
B36-ADA	Base Cabinet 36" Wide ADA Height	18.1	\$374.00	\$386.00	B36UD-ADA	\$416.00	\$430.00
B39-ADA	Base Cabinet 39" Wide ADA Height	19.6	\$398.00	\$410.00	B39UD-ADA	\$436.00	\$450.00
B42-ADA	Base Cabinet 42" Wide ADA Height	21.1	\$433.00	\$446.00	B42UD-ADA	\$449.00	\$463.00
DRAWE	ER BASE (ADA)				Upgrad	ed Soft Close D	Prawer
DB312-ADA	Drawer Base Cabinet 12" Wide ADA Height	6.2	\$344.00	\$355.00	DB312UD-ADA	\$470.00	\$488.00
DB315-ADA	Drawer Base Cabinet 15" Wide ADA Height	7.7	\$361.00	\$372.00	DB315UD-ADA	\$487.00	\$506.00
DB318-ADA	Drawer Base Cabinet 18" Wide ADA Height	9.2	\$379.00	\$391.00	DB318UD-ADA	\$505.00	\$524.00
DB321-ADA	Drawer Base Cabinet 21" Wide ADA Height	10.7	\$396.00	\$408.00	DB321UD-ADA	\$522.00	\$542.00
DB324-ADA	Drawer Base Cabinet 24" Wide ADA Height	12.2	\$414.00	\$427.00	DB324UD-ADA	\$540.00	\$560.00
DB327-ADA	Drawer Base Cabinet 27" Wide ADA Height	13.6	\$423.00	\$436.00	DB327UD-ADA	\$549.00	\$569.00
DB330-ADA	Drawer Base Cabinet 30" Wide ADA Height	15.1	\$447.00	\$461.00	DB330UD-ADA	\$573.00	\$594.00

BASE FULL HEIGHT SINGLE DOOR (ADA)										
CODE	DESCRIPTION	FT <sup>3</sup>	ST PRICE	PR PRICE						
B12FH-ADA	Full Height Door Base Cabinet 12" Wide ADA Height	6.2	\$185.00	\$191.00						
B15FH-ADA	Full Height Door Base Cabinet 15" Wide ADA Height	7.7	\$199.00	\$205.00						
B18FH-ADA	Full Height Door Base Cabinet 18" Wide ADA Height	9.2	\$209.00	\$216.00						
B21FH-ADA	Full Height Door Base Cabinet 21" Wide ADA Height	10.7	\$221.00	\$228.00						

Sauder Cabinetrv

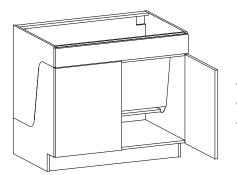
40 Options

BASE FULL HEIGHT DOUBLE DOOR (ADA)										
CODE	DESCRIPTION	FT <sup>3</sup>	ST PRICE	PR PRICE						
B24FH-ADA	Full Height Door Base Cabinet 24" Wide ADA Height	12.2	\$279.00	\$288.00						
B27FH-ADA	Full Height Door Base Cabinet 27" Wide ADA Height	13.6	\$284.00	\$293.00						
B30FH-ADA	Full Height Door Base Cabinet 30" Wide ADA Height	15.1	\$296.00	\$305.00						
B33FH-ADA	Full Height Door Base Cabinet 33" Wide ADA Height	16.6	\$307.00	\$317.00						
B36FH-ADA	Full Height Door Base Cabinet 36" Wide ADA Height	18.1	\$319.00	\$329.00						
B39FH-ADA	Full Height Door Base Cabinet 39" Wide ADA Height	19.6	\$359.00	\$370.00						
B42FH-ADA	Full Height Door Base Cabinet 42" Wide ADA Height	21.1	\$372.00	\$384.00						

# EASY REACH CORNER BASE (ADA)

BER36-ADABER36 Base Easy Reach Corner Cabinet ADA height14.3\$600.00\$618.
--

# ADA COMPLIANT SINK BASE WITH REMOVABLE FRONT



- Wall-mounted ADA compliant cabinet
- Removable front used when ADA compliance not needed
- Integrated color matched side panels

SINK BASE WITH REMOVABLE FRONT (ADA)										
CODE	DESCRIPTION	FT <sup>3</sup>	ST PRICE	PR PRICE						
SB30RF-ADA	Sink Base w/ Removable Front ADA Compliant 24" Depth 32.5" Height	14.1	\$863.00	\$889.00						
SB33RF-ADA	Sink Base w/ Removable Front ADA Compliant 24" Depth 32.5" Height	15.5	\$871.00	\$898.00						
SB36RF-ADA	Sink Base w/ Removable Front ADA Compliant 24" Depth 32.5" Height	16.9	\$884.00	\$911.00						
VSB30RF-ADA	Vanity Sink Base w/ Removable Front ADA Compliant 21" Depth 32.5" Height	12.4	\$863.00	\$889.00						
VSB33RF-ADA	Vanity Sink Base w/ Removable Front ADA Compliant 21" Depth 32.5" Height	13.7	\$871.00	\$898.00						
VSB36RF-ADA	Vanity Sink Base w/ Removable Front ADA Compliant 21" Depth 32.5" Height	14.9	\$884.00	\$911.00						

SINK BA	SINK BASE (ADA)										
SB39-ADA	Sink Base ADA Compliant 24" Depth 32.5" Height	19.6	\$358.00	\$369.00							
SB42-ADA	Sink Base ADA Compliant 24" Depth 32.5" Height	21.1	\$373.00	\$385.00							

# ADA COMPLIANT VANITY CABINETS

VANITY	BASE (ADA)	Upgraded Soft Close Drawer					
CODE	DESCRIPTION	FT <sup>3</sup>	ST PRICE	PR PRICE	UD CODE	UD ST PRICE	UD PR PRICE
VB12-ADA	Vanity Base Cabinet 12" Wide ADA Height	5.5	\$211.00	\$218.00	VB12UD-ADA	\$250.00	\$259.00
VB15-ADA	Vanity Base Cabinet 15" Wide ADA Height	6.8	\$223.00	\$230.00	VB15UD-ADA	\$262.00	\$271.00
VB18-ADA	Vanity Base Cabinet 18" Wide ADA Height	8.1	\$235.00	\$243.00	VB18UD-ADA	\$275.00	\$285.00
VB21-ADA	Vanity Base Cabinet 21" Wide ADA Height	9.4	\$254.00	\$262.00	VB21UD-ADA	\$296.00	\$307.00
VB24-ADA	Vanity Base Cabinet 24" Wide ADA Height	10.7	\$286.00	\$295.00	VB24UD-ADA	\$328.00	\$339.00
VB39-ADA	Vanity Base Cabinet 39" Wide ADA Height	17.3	\$391.00	\$403.00	VB39UD-ADA	\$430.00	\$445.00
VB42-ADA	Vanity Base Cabinet 42" Wide ADA Height	18.6	\$425.00	\$438.00	VB42UD-ADA	\$464.00	\$480.00
VANITY	DRAWER BASE (A	DA)			Upgrad	led Soft Close D	rawer
VDB312-ADA	Vanity Drawer Base Cabinet 12" Wide ADA Height	5.5	\$339.00	\$350.00	VDB312UD-ADA	\$464.00	\$482.00
VDB315-ADA	Vanity Drawer Base Cabinet 15" Wide ADA Height	6.8	\$355.00	\$366.00	VDB315UD-ADA	\$480.00	\$498.00
VDB318-ADA	Vanity Drawer Base Cabinet 18" Wide ADA Height	8.1	\$373.00	\$385.00	VDB318UD-ADA	\$498.00	\$517.00
VDB321-ADA	Vanity Drawer Base Cabinet 21" Wide ADA Height	9.4	\$391.00	\$403.00	VDB321UD-ADA	\$517.00	\$536.00
VDB324-ADA	Vanity Drawer Base Cabinet 24" Wide ADA Height	10.7	\$402.00	\$415.00	VDB324UD-ADA	\$528.00	\$548.00

VANITY	BASE (ADA)	Upgraded Soft Close Drawer					
CODE	DESCRIPTION	FT <sup>3</sup>	ST PRICE	PR PRICE	UD CODE	UD ST PRICE	UD PR PRICE
VB12-ADA	Vanity Base Cabinet 12" Wide ADA Height	5.5	\$211.00	\$218.00	VB12UD-ADA	\$250.00	\$259.00
VB15-ADA	Vanity Base Cabinet 15" Wide ADA Height	6.8	\$223.00	\$230.00	VB15UD-ADA	\$262.00	\$271.00
VB18-ADA	Vanity Base Cabinet 18" Wide ADA Height	8.1	\$235.00	\$243.00	VB18UD-ADA	\$275.00	\$285.00
VB21-ADA	Vanity Base Cabinet 21" Wide ADA Height	9.4	\$254.00	\$262.00	VB21UD-ADA	\$296.00	\$307.00
VB24-ADA	Vanity Base Cabinet 24" Wide ADA Height	10.7	\$286.00	\$295.00	VB24UD-ADA	\$328.00	\$339.00
VB39-ADA	Vanity Base Cabinet 39" Wide ADA Height	17.3	\$391.00	\$403.00	VB39UD-ADA	\$430.00	\$445.00
VB42-ADA	Vanity Base Cabinet 42" Wide ADA Height	18.6	\$425.00	\$438.00	VB42UD-ADA	\$464.00	\$480.00
VANITY	DRAWER BASE (A	DA)			Upgrad	led Soft Close Di	rawer
VDB312-ADA	Vanity Drawer Base Cabinet 12" Wide ADA Height	5.5	\$339.00	\$350.00	VDB312UD-ADA	\$464.00	\$482.00
VDB315-ADA	Vanity Drawer Base Cabinet 15" Wide ADA Height	6.8	\$355.00	\$366.00	VDB315UD-ADA	\$480.00	\$498.00
VDB318-ADA	Vanity Drawer Base Cabinet 18" Wide ADA Height	8.1	\$373.00	\$385.00	VDB318UD-ADA	\$498.00	\$517.00
VDB321-ADA	Vanity Drawer Base Cabinet 21" Wide ADA Height	9.4	\$391.00	\$403.00	VDB321UD-ADA	\$517.00	\$536.00
VDB324-ADA	Vanity Drawer Base Cabinet 24" Wide ADA Height	10.7	\$402.00	\$415.00	VDB324UD-ADA	\$528.00	\$548.00

VANITY SINK BASE SINGLE DOOR (ADA)										
CODE	DESCRIPTION	FT <sup>3</sup>	ST PRICE	PR PRICE						
VSB21-ADA	Vanity Sink Base 21" Wide ADA Height	9.4	\$229.00	\$236.00						
VANITY	SINK BASE DOUBLE DOOR (ADA)									
VSB24-ADA	Vanity Sink Base 24" Wide ADA Height	10.7	\$282.00	\$291.00						
VSB27-ADA	Vanity Sink Base 27" Wide ADA Height	12.0	\$290.00	\$299.00						
VSB30-ADA	Vanity Sink Base 30" Wide ADA Height	13.4	\$300.00	\$309.00						
VSB33-ADA	Vanity Sink Base 33" Wide ADA Height	14.7	\$319.00	\$329.00						
VSB36-ADA	Vanity Sink Base 36" Wide ADA Height	16.0	\$329.00	\$339.00						
VSB39-ADA	Vanity Sink Base 39" Wide ADA Height	17.3	\$366.00	\$377.00						
VSB42-ADA	Vanity Sink Base 42" Wide ADA Height	18.6	\$391.00	\$403.00						

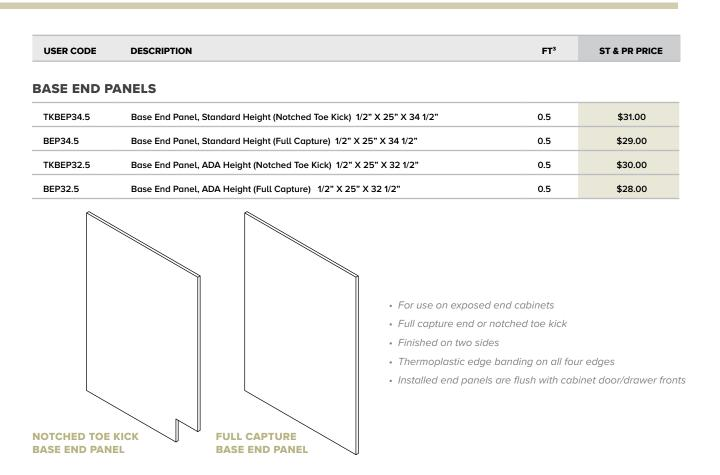
VANITY SINK BASE SINGLE DOOR (ADA)						
CODE	DESCRIPTION	FT <sup>3</sup>	ST PRICE	PR PRICE		
VSB21-ADA	Vanity Sink Base 21" Wide ADA Height	9.4	\$229.00	\$236.00		
VANITY	SINK BASE DOUBLE DOOR (ADA)					
VSB24-ADA	Vanity Sink Base 24" Wide ADA Height	10.7	\$282.00	\$291.00		
VSB27-ADA	Vanity Sink Base 27" Wide ADA Height	12.0	\$290.00	\$299.00		
VSB30-ADA	Vanity Sink Base 30" Wide ADA Height	13.4	\$300.00	\$309.00		
VSB33-ADA	Vanity Sink Base 33" Wide ADA Height	14.7	\$319.00	\$329.00		
VSB36-ADA	Vanity Sink Base 36" Wide ADA Height	16.0	\$329.00	\$339.00		
VSB39-ADA	Vanity Sink Base 39" Wide ADA Height	17.3	\$366.00	\$377.00		
VSB42-ADA	Vanity Sink Base 42" Wide ADA Height	18.6	\$391.00	\$403.00		

• ADA Vanity Bases 32.5" H and 21" deep

Sauder Cabinetry


# COMPLIANT ADA

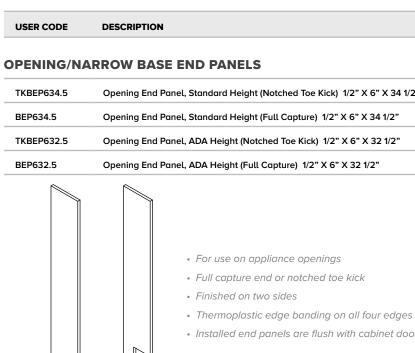
# **END PANELS**



#### VANITY BASE END PANELS

TKVEP34.5	Vanity End Panel, Standard Height (Notched Toe Kick ) 1/2" X 22" X 34 1/2"	0.5	\$29.00
VEP34.5	Vanity End Panel, Standard Height (Full Capture) 1/2" X 22" X 34 1/2"	0.5	\$27.00
TKVEP32.5	Vanity End Panel, ADA Height (Notched Toe Kick ) 1/2" X 22" X 32 1/2"	0.5	\$28.00
VEP32.5	Vanity End Panel, ADA Height (Full Capture) 1/2" X 22" X 32 1/2"	0.5	\$26.00





#### **ISLAND END PANELS**

M Island End Panel, Standard Height (Notched Toe Kick) 1/2" X 44" X 34 1/2"	0.9	\$45.00
M Island End Panel, Standard Height (Full Capture) 1/2" X 44" X 34 1/2"	0.9	\$42.00
G Island End Panel, Standard Height (Notched Toe Kick) 1/2" X 50" X 34 1/2"	1.1	\$55.00
G Island End Panel, Standard Height (Full Capture) 1/2" X 50" X 34 1/2"	1.1	\$52.00
M Island End Panel, ADA Height (Notched Toe Kick) 1/2" X 44" X 32 1/2"	0.9	\$44.00
M Island End Panel, ADA Height (Full Capture) 1/2" X 44" X 32 1/2"	0.9	\$41.00
G Island End Panel, ADA Height (Notched Toe Kick) 1/2" X 50" X 32 1/2"	1.0	\$53.00
G Island End Panel, ADA Height (Full Capture) 1/2" X 50" X 32 1/2"	1.0	\$50.00
	M Island End Panel, Standard Height (Full Capture) 1/2" X 44" X 34 1/2" E Island End Panel, Standard Height (Notched Toe Kick) 1/2" X 50" X 34 1/2" E Island End Panel, Standard Height (Full Capture) 1/2" X 50" X 34 1/2" M Island End Panel, ADA Height (Notched Toe Kick) 1/2" X 44" X 32 1/2" M Island End Panel, ADA Height (Full Capture) 1/2" X 44" X 32 1/2" E Island End Panel, ADA Height (Full Capture) 1/2" X 44" X 32 1/2" E Island End Panel, ADA Height (Notched Toe Kick) 1/2" X 50" X 32 1/2"	M Island End Panel, Standard Height (Full Capture) 1/2" X 44" X 34 1/2"       0.9         S Island End Panel, Standard Height (Notched Toe Kick) 1/2" X 50" X 34 1/2"       1.1         S Island End Panel, Standard Height (Full Capture) 1/2" X 50" X 34 1/2"       1.1         M Island End Panel, Standard Height (Full Capture) 1/2" X 50" X 34 1/2"       1.1         M Island End Panel, ADA Height (Notched Toe Kick) 1/2" X 44" X 32 1/2"       0.9         M Island End Panel, ADA Height (Full Capture) 1/2" X 44" X 32 1/2"       0.9         M Island End Panel, ADA Height (Full Capture) 1/2" X 44" X 32 1/2"       0.9         S Island End Panel, ADA Height (Notched Toe Kick) 1/2" X 50" X 32 1/2"       1.0

• For use on exposed cabinet ends on island • LG panel used in islands with back to back cabinets. SM panel for islands one cabinet deep • Full capture end or notched toe kick (full capture shown) • Finished on two sides • Thermoplastic edge banding on all four edges • Installed end panels are flush with cabinet door/drawer fronts



S

FT <sup>3</sup>	ST & PR PRICE
0.2	\$13.00
0.2	\$12.00
0.2	\$12.00
0.2	\$11.00
	0.2 0.2 0.2

• Installed end panels are flush with cabinet door/drawer fronts

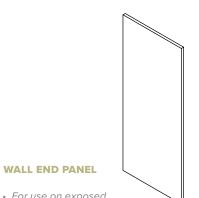
# **END PANELS**

USER CODE	DESCRIPTION	FT <sup>3</sup>	ST & PR PRICE			
ALL END PANELS						
WEP12	12" Wall End Panel	0.1	\$9.00			
WEP12-24	12" Wall End Panel (24" Deep)	0.2	\$17.00			
WEP15	15" Wall End Panel	0.2	\$10.00			
WEP15-24	15" Wall End Panel (24" Deep)	0.2	\$18.00			
WEP18	18" Wall End Panel	0.2	\$11.00			
WEP18-24	18" Wall End Panel (24" Deep)	0.3	\$20.00			
WEP21	21" Wall End Panel	0.2	\$12.00			
WEP21-24	21" Wall End Panel (24" Deep)	0.4	\$22.00			
WEP24	24" Wall End Panel	0.2	\$13.00			
WEP24-24	24" Wall End Panel (24" Deep)	0.4	\$23.00			
WEP30	30" Wall End Panel	0.3	\$17.00			
WEP30-24	30" Wall End Panel (24" Deep)	0.5	\$27.00			
WEP36	36" Wall End Panel	0.3	\$19.00			
WEP36-24	36" Wall End Panel (24" Deep)	0.6	\$32.00			
WEP39	39" Wall End Panel	0.3	\$20.00			
WEP39-24	39" Wall End Panel (24" Deep)	0.6	\$32.00			
WEP42	42" Wall End Panel	0.4	\$20.00			
WEP42-24	42" Wall End Panel (24" Deep)	0.7	\$34.00			

#### LINEN AND UTILITY END PANELS

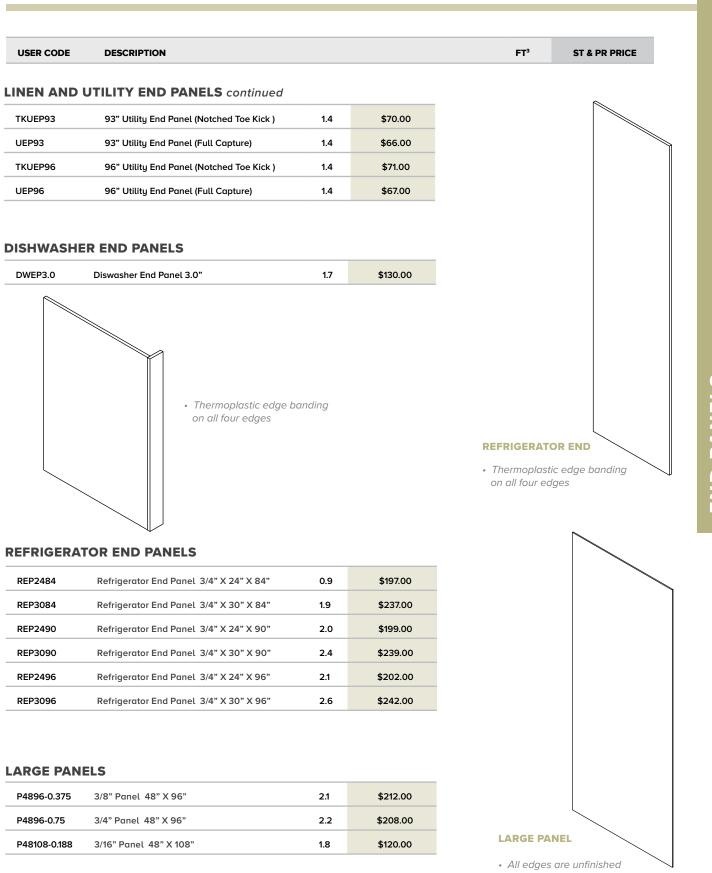
END PANELS

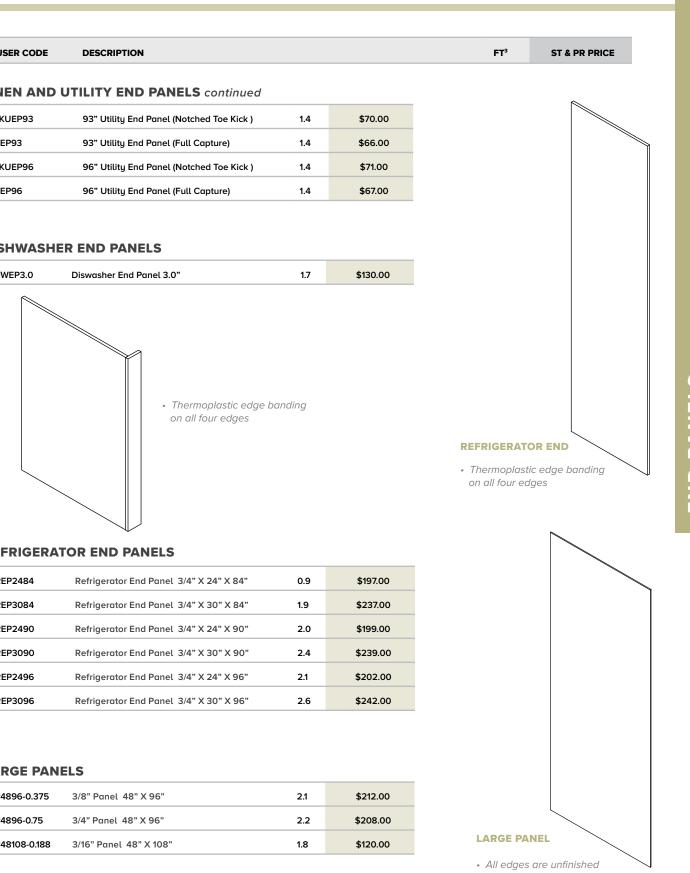
TKLEP84	84" Linen End Panel (Notched Toe Kick)	1.1	\$69.00
LEP84	84" Linen End Panel (Full Capture)	1.1	\$65.00
TKLEP90	90" Linen End Panel (Notched Toe Kick)	1.4	\$70.00
LEP90	90" Linen End Panel (Full Capture)	1.4	\$66.00
TKLEP93	93" Linen End Panel (Notched Toe Kick )	1.2	\$70.00
LEP93	93" Linen End Panel (Full Capture)	1.2	\$66.00
TKLEP96	96" Linen End Panel (Notched Toe Kick )	1.3	\$71.00
LEP96	96" Linen End Panel (Full Capture)	1.3	\$67.00
TKUEP84	84" Utility End Panel (Notched Toe Kick)	1.3	\$69.00
UEP84	84" Utility End Panel (Full Capture)	1.3	\$65.00
TKUEP90	90" Utility End Panel (Notched Toe Kick)	1.4	\$70.00
UEP90	90" Utility End Panel (Full Capture)	1.4	\$66.00



- For use on exposed ends of wall cabinets
- .• Finished two sides
- Thermoplastic edge banding on all four edges
- Installed end panels are flush with cabinet door/drawer fronts.







REP2484	Refrigerator End Panel 3/4" X 24" X 84"
REP3084	Refrigerator End Panel 3/4" X 30" X 84"
REP2490	Refrigerator End Panel 3/4" X 24" X 90"
REP3090	Refrigerator End Panel 3/4" X 30" X 90"
REP2496	Refrigerator End Panel 3/4" X 24" X 96"
REP3096	Refrigerator End Panel 3/4" X 30" X 96"

P4896-0.375	3/8" Panel 48" X 96"
P4896-0.75	3/4" Panel 48" X 96"
P48108-0.188	3/16" Panel 48" X 108"

#### **LINEN & UTILITY END PANEL**

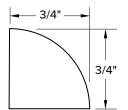
- For use on exposed ends of linen and utility cabinets
- .• Finished two sides
- Thermoplastic edge banding on all four edges
- Installed end panels are flush with cabinet door/drawer fronts.

END PANELS

# MOLDINGS

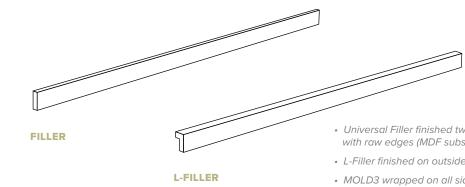
USER CODE	DESCRIPTION	FT <sup>3</sup>	ST PRICE	PR PRICE
BATTEN	Batten Scribe Molding	0.2	\$11.00	\$12.00
BATTEN	Batten Scribe Molding (Bulk Pack of 10)	2.0	\$110.00	\$120.00
[  -	1/4"			
SCRIBE	Scribe Molding	0.1	\$13.00	\$14.00
SCRIBE	Scribe Molding (Bulk Pack of 10)	1.0	\$130.00	\$140.00
-  -	Inside Corner Molding	0.2	\$15.00	\$16.00
ICM	Inside Corner Molding (Bulk Pack of 10)	2.0	\$150.00	\$160.00
	3/4"			1
ОСМ	Outside Corner Molding	0.3	\$19.00	\$20.00
ОСМ	Outside Corner Molding (Bulk Pack of 10)	3.0	\$190.00	\$200.00
-	- 1 3/16" 1 3/16"			
QRM	Quarter Round Molding	0.2	\$16.00	\$17.00

QRM Quarter Round Molding (Bulk Pack of 10) 2.0 \$160.00 \$170.00



# ACCESSORIES

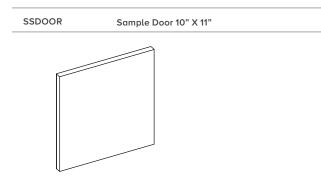
USER CODE	DESCRIPTION	FT <sup>3</sup>	ST PRICE	PR PRICE
	ND FILLERS			
ТК96	Toekick 4" X 96"	0.4	\$20.00	\$21.00
UF396	Universal Filler 3" X 96"	0.4	\$38.00	\$39.00
UF396 UF696	Universal Filler 3" X 96" Universal Filler 6" X 96"	0.4 0.5	\$38.00 \$55.00	\$39.00



#### EDGEBANDING AND FINISH SAMPLES

EBR1635	16MM Rolled Edge Banding 35'	1.0	\$94.00	\$97.00
EBR1935	19MM Rolled Edge Banding 35'	1.0	\$101.00	\$104.00

• 35' roll of edge banding with pressure sensitive adhesive backing



Sauder Cabinetry

- Universal Filler finished two sides (front back) with raw edges (MDF substrate)
- L-Filler finished on outside face and edges
- MOLD3 wrapped on all sides

1.0 \$17.00 \$18.00	
---------------------	--

# ACCESSORIES

USER CODE	DESCRIPTION	FT <sup>3</sup>	LIST PRICE
EXTRAS			
LZSTK	Lazy Susan Tray Kit (One Tray)	2.5	\$100.00
		<ul> <li>Fits the BER36 cabinet which con predrilled holes to easily accept th</li> <li>Tray material = white plastic</li> </ul>	
ТРОК	Trash Pullout Kit	5.0	\$312.00

ТРОК	Trash Pullout Kit	5.0	\$312.00
B18-TR	B18 Base Cabinet Drawer w/Trash Can Pullout	5.0	\$597.00
B18FH-TR	B18FH Base Cabinet Full Drawer w/Trash Can Pullout	5.0	\$561.00
B18UD-TR	B18UD Base Cabinet Upgraded Drw w/Trash Can Pullout	5.0	\$675.00



• Trash Pullout Kit is soft closed and fits the B18 or B18FH cabinets which comes standard with predrilled holes to easily accept this accessary

• Does not mount to the door; the door remains hinged

MODIFICATIONS
---------------

USER CODE	DESCRIPTION	LIST PRICE
BDMOD12	Decrease Base Cabinet Depth to 12"	1.5 X List
BDMOD18	Decrease Base Cabinet Depth to 18"	1.5 X List
VDMOD18	Decrease Vanity Cabinet Depth to 18" (Only on Vanity Sink Base Cabinets - Single & Double Door)	1.5 X List
WDMOD15	Increase Wall Cabinet Depth to 15"	1.5 X List
WDMOD18	Increase Wall Cabinet Depth to 18"	1.75 X List
WDMOD21	Increase Wall Cabinet Depth to 21"	1.75 X List
WDMOD24	Increase Wall Cabinet Depth to 24"	2 X List
TDMOD21	Tall Cabinet	1.5 X List
WDMOD9	Wall Cabinet	1.5 X List
WDMOD6	Wall Cabinet	1.5 X List
WDMOD4	Wall Cabinet	1.5 X List

• Full Height (FH) and Sink Base (SB) modifcations only. Cannot modify the depth of drawer cabinets (B and DB)

#### MISCELLANEOUS

TUKGW	Touch Up Kit	0.25	\$25.00	
TUKMG	Touch Up Kit	0.25	\$25.00	
TUKSG	Touch Up Kit	0.25	\$25.00	
MSC	MSC Molding Sample Chain (Not Color Specific)	0.1	\$16.00	
EPS	End Panel White Head Screw (Box of 50)		\$7.00	
WMS	Wall Mounting Screw (Box of 50)		\$13.00	
CBPS	Cabinet Binding Post and Screw (Box of 25)		\$68.00	

Ac			

50

MODIFICATIONS

# INSTALLATION SUGGESTIONS

# **CARE & CLEANING**

For normal spills, a damp cloth is sufficient. Remember to dry the surface immediately. 360° wrapped DuraGuard<sup>™</sup> laminate doors can be cleaned with most general purpose household kitchen or bath cleaners. Do not use strong acids or caustic agents and/or abrasive scrubbers. Nicks and dings can be repaired with touch-up kits. Cabinet interiors can be cleaned with a damp sponge, a cloth using soapy water, or most general purpose household cleaners. Do not let liquids stay on the surface for a long period of time.

INDOOR AIR QUALITY

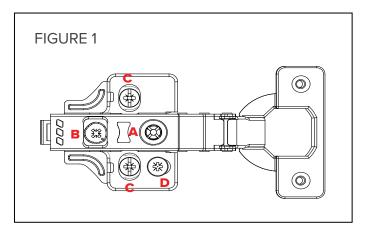
#### SAUDER CABINETRY IS TSCA TITLE VI COMPLIANT

All Sauder Cabinetry meets or exceeds the standards set forth by TSCA TITLE VI for formaldehyde emission standards which are identical to CARB limits.



#### HINGE ADJUSTMENTS (FIGURE 1)

**Soft close hinges can be adjusted six ways.** Adjust doors left and right with screw A. Adjust doors in and out (closer or further from the face of the cabinet) with screw B. Adjust doors up and down by loosening screw C on all door hinges; then, turn screw D the same direction and the same amount for each hinge.



#### DRAWER FRONT ADJUSTMENTS

Loosen wafer head screws slightly on inside of drawer box. Adjust drawer front as necessary and re-tighten screws.

#### **FILLER STRIP INSTALLATION**

For optimum installation, drill a pilot hole at least 1" deep (or to the full depth of the screw) using a ½" drill bit. Use a #8 screw at least 1 5%" long. Note: failure to drill a pilot hole will result in MDF splitting. Common screw types such as drywall, decking, construction, cabinet, and trim screws can be used; however, screws with selfdrilling tips are best to minimize the risk of splitting the MDF. Filler is recommended on all cabinet runs to allow for tolerance stack up which can result in increased widths.

#### **BINDING POSTS**

To best align and secure cabinets together, drill through unused shelf pin holes with a ¼" bit, and secure the cabinets with binding posts through the holes.

#### **MOUNTING SCREWS**

Recommend using at least 3" mounting screws into studs for all Wall Cabinet installations. WMS screws available.

# WARRANTY

#### **LIMITED 1-YEAR** WARRANTY

Sauder Cabinetry warrants its products to the original purchaser to be free from all defects in material and workmanship under normal use for a period of one year from the original purchase date. Items included in this warranty are cabinet boxes, doors, drawers, shelves, and any accessories that are manufactured by Sauder Cabinetry. Any accessories and other products sold with or as part of any of the abovementioned products that were not manufactured by Sauder Cabinetry are excluded from coverage by this limited warranty.

WARRANTY **LIMITATIONS & EXCLUSIONS** 

This warranty does not cover any misuse, abuse, neglect, improper storage, exposure to moisture or extreme temperatures, improper installation, improper maintenance, or acts of God. The warranty does not apply to items that have been modified from their original form. In addition, this warranty does not cover any wear or deterioration resulting from natural aging, including expansion, contraction, hairline cracks or minor separation of seams. This warranty shall not apply in situations where loading or performance expectations exceed the Kitchen Cabinet Manufacturers Association testing and certification standards. In addition, this warranty does not cover products used in conjunction with Sauder Cabinetry cabinets, such as appliances, counter tops, or plumbing fixtures. No installer, retailer, distributor, or agent has the authority to alter the obligations or limitations in this warranty.

Sauder Cabinetry will not provide or pay for the cost of removal of defective product, transportation and shipping of defective, repaired or replaced product or installation of repaired or replaced product, regardless of whether the work is performed by a contractor, service company, or consumer. If the defective item is discontinued or not available, Sauder Cabinetry reserves the right to replace the item with the most similar item available at that time. Sauder Cabinetry may require, at its discretion, that the customer submit a clear photo, or that the installer, contractor, or service company view the item being claimed before honoring the warranty. Sauder Cabinetry must be notified in writing, within 90 days after discovering any defect in order to receive limited warranty coverage.

54 Warranty



#### WARRANTY PERFORMANCE



#### saudercabinetry@sauder.com 800-472-2722



Sauder Cabinetry 502 Middle Street Archbold, OH 43502

**PHONE** 800-472-2722

EMAIL saudercabinetry@sauder.com

**WEBSITE** www.saudercabinetry.com