

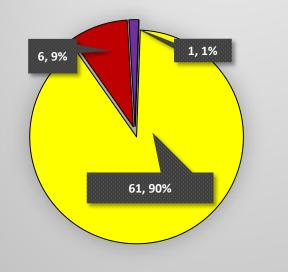
# **GRAHAM COUNTY**

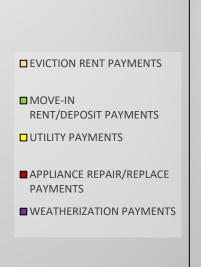
### **3RD QRT REPORT**

#### **JANUARY - MARCH 2020**

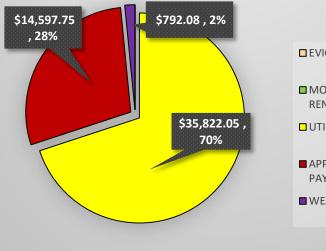
SERVICE PROVIDED	NUMBER OF FAMILIES ASSISTED	NUMBER OF ELDERLY ASSISTED (60 yoa and older)	NUMBER OF CHILDREN ASSISTED (0 - 17 yoa)	3RD QRT EXPENDITURES
EVICTION RENT PAYMENTS	0	0	0	\$ -
MOVE-IN RENT/DEPOSIT PAYMENTS	0	0	0	\$ -
UTILITY PAYMENTS	61	37	44	\$ 35,822.05
APPLIANCE REPAIR/REPLACE PAYMENTS	6	6	1	\$ 14,597.75
WEATHERIZATION PAYMENTS	1	1	0	\$ 792.08

### NUMBER OF FAMILIES ASSISTED





# **3RD QRT EXPENDITURES**



EVICTION RENT PAYMENTS

MOVE-IN RENT/DEPOSIT PAYMENTS

UTILITY PAYMENTS

APPLIANCE REPAIR/REPLACE PAYMENTS

WEATHERIZATION PAYMENTS

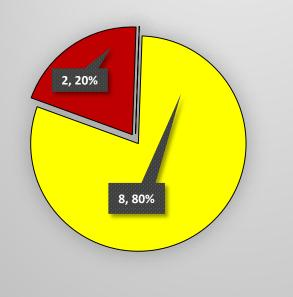
#### **GREENLEE COUNTY**

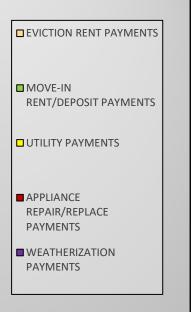
#### **3RD QRT REPORT**

**JANUARY - MARCH 2020** 

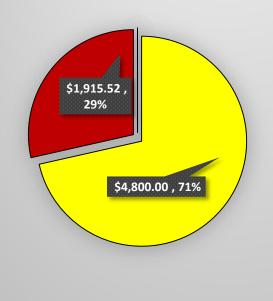
SERVICE PROVIDED	NUMBER OF FAMILIES ASSISTED	NUMBER OF ELDERLY ASSISTED (60 yoa and older)	NUMBER OF CHILDREN ASSISTED (0 - 17 yoa)	3RD QRT EXPENDITURES
EVICTION RENT PAYMENTS	0	0	0	\$ -
MOVE-IN RENT/DEPOSIT PAYMENTS	0	0	0	\$ -
UTILITY PAYMENTS	8	8	0	\$ 4,800.00
APPLIANCE REPAIR/REPLACE PAYMENTS	2	1	1	\$ 1,915.52
WEATHERIZATION PAYMENTS	0	0	0	\$ -

# NUMBER OF FAMILIES ASSISTED









EVICTION RENT PAYMENTS
MOVE-IN RENT/DEPOSIT PAYMENTS
UTILITY PAYMENTS
APPLIANCE REPAIR/REPLACE PAYMENTS
WEATHERIZATION PAYMENTS

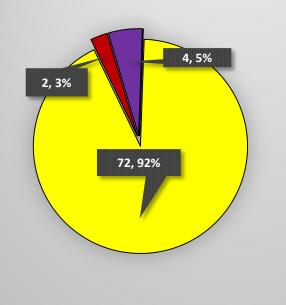
### SANTA CRUZ COUNTY

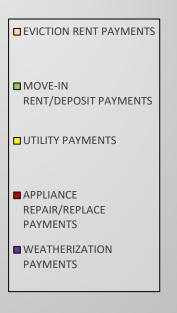
### **3RD QRT REPORT**

**JANUARY - MARCH 2020** 

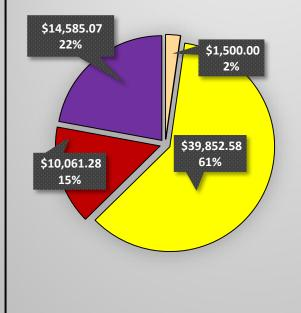
SERVICE PROVIDED	NUMBER OF FAMILIES ASSISTED	NUMBER OF ELDERLY ASSISTED (60 yoa and older)	NUMBER OF CHILDREN ASSISTED (0 - 17 yoa)	3RD QRT EXPENDITURES
EVICTION RENT PAYMENTS	0	0	0	\$ 1,500.00
MOVE-IN RENT/DEPOSIT PAYMENTS	0	0	0	\$-
UTILITY PAYMENTS	72	49	48	\$ 39,852.58
APPLIANCE REPAIR/REPLACE PAYMENTS	2	0	6	\$ 10,061.28
WEATHERIZATION PAYMENTS	4	0	8	\$ 14,585.07

### NUMBER OF FAMILIES ASSISTED





# **3RD QRT EXPENDITURES**



EVICTION RENT PAYMENTS	
MOVE-IN RENT/DEPOSIT PAYMENTS	
UTILITY PAYMENTS	
APPLIANCE REPAIR/REPLACE PAYMENTS	
WEATHERIZATION PAYMENTS	

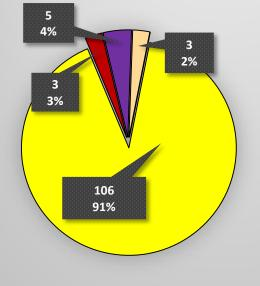
### **SOUTHERN COCHISE COUNTY**

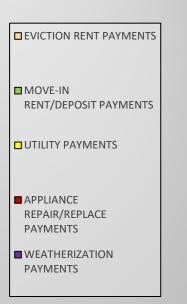
### **3RD QRT REPORT**

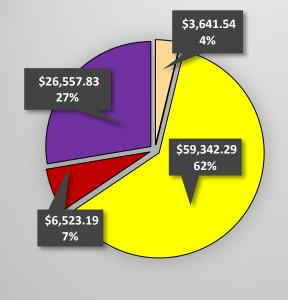
#### **JANUARY - MARCH 2020**

SERVICE PROVIDED	NUMBER OF FAMILIES ASSISTED	NUMBER OF ELDERLY ASSISTED (60 yoa and older)	NUMBER OF CHILDREN ASSISTED (0 - 17 yoa)	3RD QRT EXPENDITURES
EVICTION RENT PAYMENTS	3	0	5	\$ 3,641.54
MOVE-IN RENT/DEPOSIT PAYMENTS	0	0	0	\$ -
UTILITY PAYMENTS	106	59	81	\$ 59,342.29
APPLIANCE REPAIR/REPLACE PAYMENTS	3	2	2	\$ 6,523.19
WEATHERIZATION PAYMENTS	5	1	5	\$ 26,557.83

### NUMBER OF FAMILIES ASSISTED







**3RD QRT EXPENDITURES** 

 EVICTION RENT PAYMENTS
 MOVE-IN RENT/DEPOSIT PAYMENTS
 UTILITY PAYMENTS
 APPLIANCE REPAIR/REPLACE PAYMENTS
 WEATHERIZATION PAYMENTS

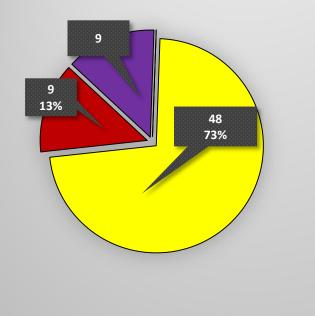
### **NORTHERN COCHISE COUNTY**

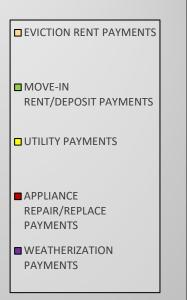
### **3RD QRT REPORT**

#### **JANUARY - MARCH 2020**

SERVICE PROVIDED	NUMBER OF FAMILIES ASSISTED	NUMBER OF ELDERLY ASSISTED (60 yoa and older)	NUMBER OF CHILDREN ASSISTED (0 - 17 yoa)	3RD QRT EXPENDITURES
EVICTION RENT PAYMENTS	0	0	0	\$ -
MOVE-IN RENT/DEPOSIT PAYMENTS	0	0	0	\$ -
UTILITY PAYMENTS	48	46	5	\$ 30,593.00
APPLIANCE REPAIR/REPLACE PAYMENTS	9	8	4	\$ 12,000.00
WEATHERIZATION PAYMENTS	9	7	0	\$ 45,663.26

### NUMBER OF FAMILIES ASSISTED





### **3RD QRT EXPENDITURES**

