# **Cyclophoria Management, Therapy & Lens Treatment**

Samantha Slotnick, O.D., F.A.A.O., F.C.O.V.D.



© 2020, Dr. Samantha Slotnick. All rights reserved.

1

# Clinical Considerations in Cyclohyperdeviation Management

- Cyclovergence can be trained
  - Expand cyclofusional range and dynamics:
    - 1. Rotating cylinder: -2.00 x 180 **OU.**
    - 2. Fixate vertical line.
    - Rotate lenses (flippers) to induce a visual stimulus for cyclorotation while maintaining fusion

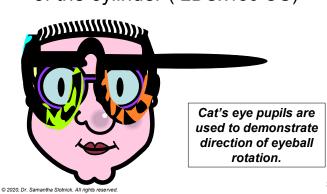


© 2020, Dr. Samantha Slotnick. All rights reserved.

- :

## Visually-induced cyclorotation:

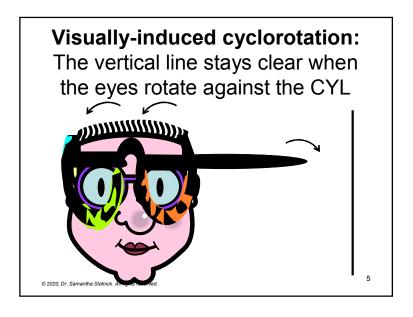
Tilt the flipper handle to rotate axis of the cylinder (-2DCx180 OU)



### **Visual Stimulus for Cyclorotation**

- If you look at a line through a cyl lens, when you rotate the cyl clockwise, the line appears to bend counter-clockwise.
- A vertical line will look CLEAR/unchanged when viewed through -2.00DC x 180.
- If the axis of the cyl is tilted, the eye will see the vertical line MOST CLEARLY by rotating OPPOSITE the direction of the cyl power (@ 090).

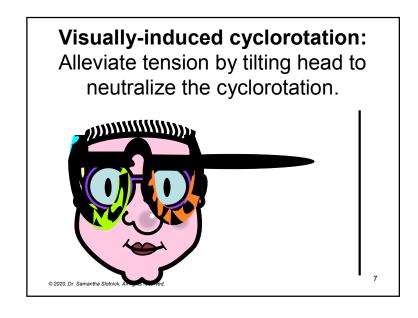
© 2020, Dr. Samantha Slotnick. All rights reserved

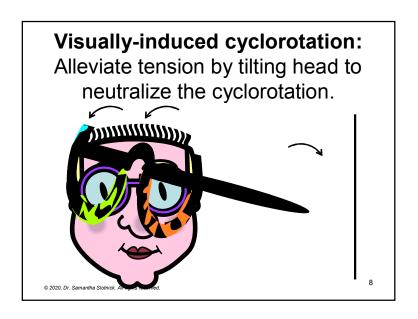


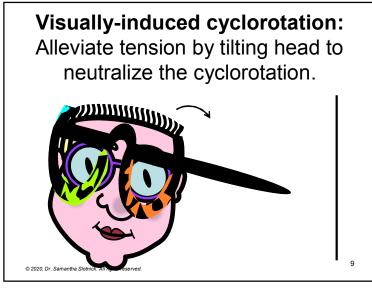
### **Muscle tension with Cyclorotation**

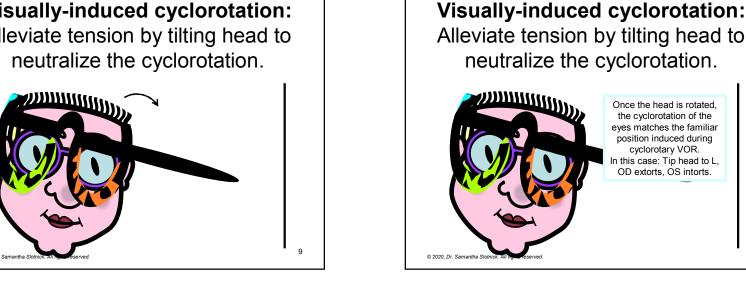
- When the eyes are in the cyclorotated posture, viewer will experience a subtle muscle tension around the eyes.
- This tension can be alleviated by tilting the head in the direction of the handle axis, neutralizing the visually-induced cyclorotation.

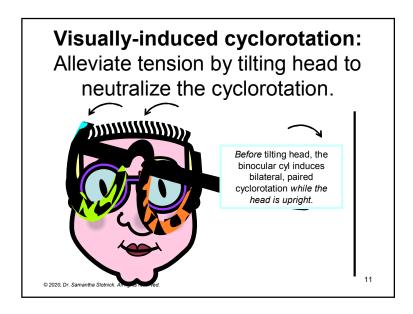
© 2020, Dr. Samantha Slotnick. All rights reserved.











## Applying to Patient Care

- · Occasionally, patients indicate that they perceive a second image tilted, e.g. during Von Graefe phorias.
- · One or both eyes may bias into a cyclo-deviated posture.
- To facilitate more comfortable binocularity, such patients may be observed tilting the head. especially during binocular ocular-motility testing (e.g., Wolff Wands).
- This procedure "yokes" the eyes into the same orientation to facilitate single binocular vision.

### Musings...

- OEP curriculum indicates that patients may develop with-the-rule astigmatism (x 180) as a compensation for a binocular deficit.
- If we provide (non-compensatory) cyl x 090 OU, are we not creating the same effect?
- With -0.50 DC x 090 OU, the vertical elements of text are accentuated/ elongated.
- Might this help patients with cyclophoria to YOKE their eyes into alignment?

© 2020, Dr. Samantha Slotnick. All rights reserved.

13

15

### Cyclophoria Case

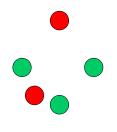
"KK"

© 2020, Dr. Samantha Slotnick. All rights reserved

14

### Treating Cyclophoria with Lens Rx

- 17yo F patient appeared to have "CI symptoms" (COVD-QOL score 53).
- Hates her glasses, only wears CL's, "Don't use cyl in my Rx, please!"
- Light irides: observed instability in cyclo-posture OD during binocular ocular-motility testing.
- Worth 4-Dot, reported/ drew this image: (Red OD, intorted)



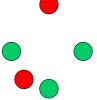
© 2020, Dr. Samantha Slotnick. All rights reserved.

### Treating Cyclophoria with Lens Rx

#### Wearing CL's, -2.75 OU:

- CT: 2XP; 2XP'
- Receded & "retreating"
   NPC: 3"/5"; 5"/7";
   OS out, (+)dpl
- Reduced stereoacuity: Wirt: 140", 100" (sustained)
- · AHP:
  - Turns to L on CT.
  - Tips to Right on binoc motil
- VG: Reports tilted image OS (OS extorts)
- (W4D, OD was intorting)

© 2020, Dr. Samantha Slotnick. All rights reserved.



#### Treating Cyclophoria with Lens Rx

#### Add'l Exam findings:

- Ret:
  - -2.00 -0.75 x 165 -2.25 -0.75 x 005
- Subj: -2.50 sph 20/20--2.50 -0.50 x 015 20/20
- - -2.50 sph OU 20/20-
- VG: 1 exo, ½^ BD OS; slants OS: CW rotation
- BO: x / 7 / 1 "I don't like this." **BI**: x/6/1

#### **Near Phorometry:**

- FCC: +0.50(H)
- Base/PBU: +0.50 ADD to 20/20
- NRA: +1.50/+2.00 PRA: pl
- **VG** (c Bal):
  - 1 exo, 1/2 BD OS 4 exo c +1.00:
- · c +0.50: **BO**: 4 / 5 / 3 **BI:** 20 / 24 / 10
- Amps: 7D OD / 6D OS

© 2020, Dr. Samantha Slotnick. All rights reserved.

17

#### Treating Cyclophoria with Lens Rx

#### Near-point ret/ text:

- Base -2.50 OU: Tracks off-line: dull reflex
- c +0.50 ADD Tracks off-line: dull reflex
- c +0.50 -0.50 x 090 OU applied as a vertical yoke: began tracking accurately, engaged
- · c +0.75 -0.50 x 090 OU fluency increased, engaged

#### Retest, +0.75-0.50x090 OU:

- NPC: TTN, x 2!
- Stereo: Wirt 70", 30"
- W4D: "Changed conformation" exo/ no cyclo







© 2020, Dr. Samantha Slotnick. All rights reserved

18

### Treating Cyclophoria with Lens Rx

#### Prescribed:

- 1. -2.50 sph CL's
- 2. NV Over-Rx: +0.75 -0.50 x 090 OU
- 3. NV specs: -1.75 -0.50 x 090 OU

Follow-up? (TBD)

© 2020, Dr. Samantha Slotnick. All rights reserved.

19

20 © 2020, Dr. Samantha Slotnick. All rights reserved

## Cyclofusion Therapy Procedure Details

© 2020, Dr. Samantha Slotnick. All rights reserved.

21

## Train symmetrically: Repeat procedure in opposite direction.

- Some patients will have a marked asymmetry in their ability to cyclorotate.
- Patients with a paretic superior oblique commonly adapt an abnormal head posture (AHP).
- Such patients would benefit from this exercise, particularly after a decompensation of their ability to fuse.
- In these cases, one direction will be markedly easier than the other.

© 2020, Dr. Samantha Slotnick. All rights reserved

23

### As a therapy procedure...


- View vertical line.
- 2. Tip the handle slowly: -2.00 DC x 180 OU
- 3. Pay attention to threshold
  - Too much tension
  - · Loss of fusion (diplopia)
- 4. Tip the head to *neutralize* tension.
- 5. Bring head and handle back to normal posture (un-tilt all together).
- 6. Repeat in **same** direction for several reps (3-10x).
- 7. Gradually expand range before passing threshold.
- Exercise opposite rotation direction too.

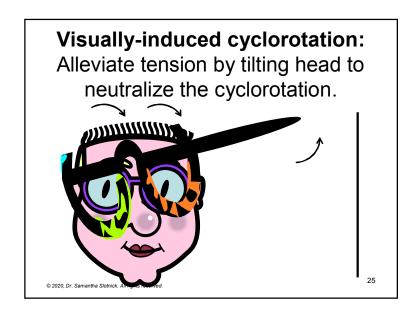
© 2020, Dr. Samantha Slotnick. All rights reserved.

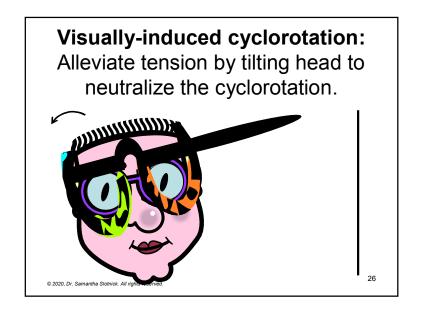
2

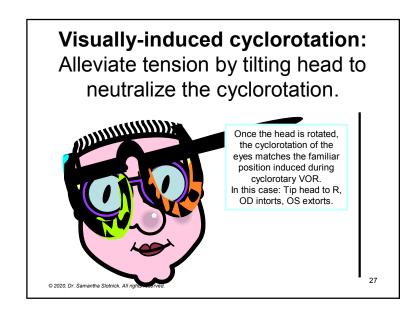
## Visually-induced cyclorotation:

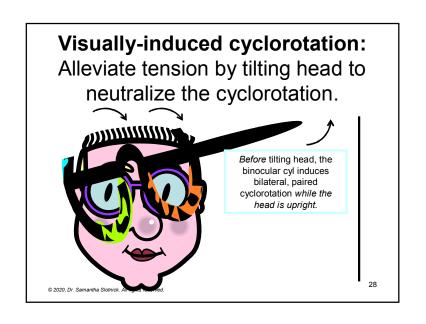
Alleviate tension by tilting head to neutralize the cyclorotation.









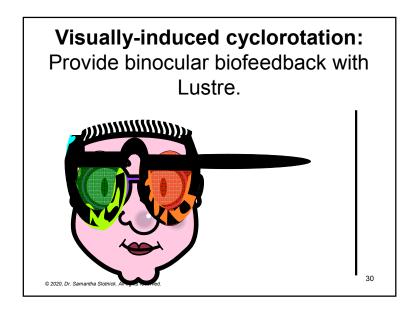


## Binocular Biofeedback with Cyclorotation

- Use Red-Green or Red-Blue biofeedback to help the patient perform this activity <u>binocularly</u>, and to learn to **maintain fusion** rather than *suppress* in the cyclorotated posture.
- This can be done with a black vertical line on a white page, and red/green glasses.

© 2020, Dr. Samantha Slotnick. All rights reserved.

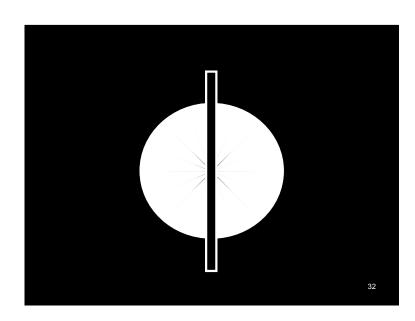
29



# Binocular Biofeedback with Cyclorotation

 For a stronger stimulus, the Slotnick Swirl has been adapted for use with cyclorotation exercises.

© 2020, Dr. Samantha Slotnick. All rights reserved.



# To obtain a copy of the Slotnick Swirl™, visit:

http://drslotnickblog.com/downloads/

Slotnick Swirl™Cyclofusion:
http://drslotnickblog.com/
slotnick-swirl-cyclo/



33

**Discussion Welcome!** 

Samantha Slotnick, OD, FAAO, FCOVD

<u>DrSlotnick@DrSlotnick.com</u>

www.DrSlotnick.com

© 2020, Dr. Samantha Slotnick. All rights reserved.