

KISS 2022

Cathy Stern, OD, FCOVD, FCSO, FNORA

1

Disclosure Statement: Nothing to disclose

2

Light and Health

Light is important for human health.

Lighting in our current built environment generally provides light for visibility at the expense of our circadian system.

This will be an overview of current knowledge and research into light and health including recommendations for our patients to better balance the twin needs of light for sight with lighting to support our circadian system.

© 2022 Dr. Cathy Stern, OD, FCOVD, FCSO, FNORA

3

Chronobiology

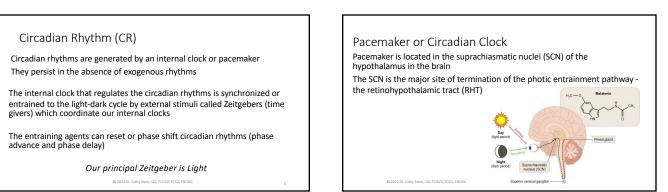
Biological rhythms are cyclic changes influenced by exogenous factors and endogenous rhythms

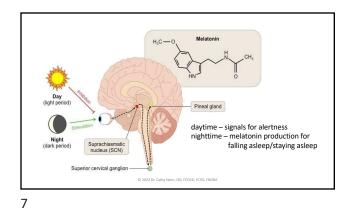
Any biological rhythm with a periodicity of approximately 24 hours is called a circadian rhythm


@ 2022 Dr. Cathy Stern, OD. FCOVD. FCSO. FNOR/

We have circadian oscillators in all cells of the body

4







RETINO-HYPOTHALAMIC TRACT (RHT) and SCN

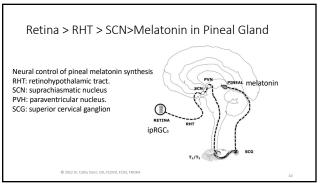
RHT is a photic neural input pathway

The origin is the ipRGCs which contain the photopigment melanopsin The axons of the ipRGCs belonging to the RHT project to the SCN via the optic nerve and optic chiasm

The suprachiasmatic nuclei receive and interpret information on environmental light, dark and day length for entrainment of the "body clock" SCN nuclei direct the pineal gland to secrete the hormone melatonin

© 2022 Dr. Cathy Stern, OD, FCOVD, FCSO, FNORA

9





Functions of the Pineal Gland

Production of Melatonin

Cardiovascular Health - melatonin produced by the pineal gland can have a positive impact on your heart and $\ensuremath{\mathsf{BP}}$

Mood Disorders - a lower pineal gland volume may increase your risk of developing schizophrenia and other mood disorders

Cancer - a recent study on rats found evidence that lowering pineal gland function through overexposure to light led to cellular damage and increased risk for colon cancer

© 2022 Dr. Cathy Stern, OD, FCOVD, FCSO, FNORA

Melatonin Receptors

Highest density of receptors in the SCN, anterior pituitary and retina

Melatonin enhances GABA_A receptor function in SCN which may be responsible for the regulatory effects of melatonin on mammalian circadian time-keeping and it's sleep-inducing effects

Melatonin receptors are differently expressed in different tissues (SCN, hippocampus, cerebellum, medulla, midbrain, neocortex, hypothalamus)

physiological significance of melatonin receptors in some brain regions is still unknown

© 2022 Dr. Cathy Stern, OD, FCOVD, FCSO, FNC

MELATONIN

Melatonin protects against oxidative stress Free radical scavenger Stimulates the synthesis of antioxidative enzymes Inhibits activity of free radical generating enzymes Protects nuclear DNA from oxidative damage

Exogenous melatonin is a zeitgeber to synchronize circadian rhythm and promote sleep onset

Melatonin production is inhibited by even low levels of light

© 2022 Dr. Cathy Stern, OD, FCOVD, FCSO, FNORA

13

Melatonin

Melatonin can be used to improve sleep parameters in patients suffering from insomnia Circadin is a drug that is a prolonged release melatonin it is used in Europe for treatment of insomnia >age 55

Hetlioz (tasamelteon) by Vanda is used to treat non-24 sleep-wake disorder it is a melatonin receptor agonist, used in blind > age 16

These medications are generally taken several hours before sleep

Take care re indiscriminate use – beverages, OTC with lack of quality control

14

Melatonin and Alzheimer's Disease (AD)

Melatonin decreases during aging

Patients with AD have a more profound reduction in melatonin

Melatonin supplementation improves sleep ameliorates sundowning (greater late day agitation)

slows the progression of cognitive impairment

15

Circadian Rhythm

Effect on all body systems

metabolism/weight – regulation of blood sugar and cholesterol mental health – depression, bipolar disorder dementia and other neurodegenerative diseases DNA repair – prevents cancer influences the effectiveness of anti-cancer drugs

© 2022 Dr. Cathy Stern, OD, FCOVD, FCSO, FNORA

16

Disruptions to Circadian Rhythm

Jet Lag

pre-flight phase advance for eastward travel pre-flight phase delay for westward travel

Shift Work

fundamental misalignment between the circadian rhythm of the endogenous biological clock and the timing of the sleep/wake cycle this misalignment increases the risk of workplace accidents/injuries

© 2022 Dr. Cathy Stern, OD, FCOVD, FCSO, FNORA

Disruptions to Circadian Rhythm

Advanced Sleep Phase Disorder (rare) seen in elders in nursing facilities use evening light therapy to delay the sleep phase Delayed Sleep Phase Disorder – 16% of teens delayed bedtime and impaired ability to wake early advance the circadian rhythm with 2500 lux white light x 2h early AM and restrict light after 4pm Non-24 Sleep-Wake Disorder – primarily in blind individuals sleep hours shifted backward (min/hours)

