BUILDING A FIBONACCI PHYLLOTAXIS ARRAY ON A SPREADSHEET

Spreadsheet "growth" algorithm for Fibonacci (21,34)-phyllotaxis

1) Construct a blank spreadsheet comprised of 21 rows x 34 columns.

(2) Place the number '1' in [row, col] lattice position [21, 34].

(3) Place the number '2' in the position [row minus 8, column minus 13], which is [row, col] value [13, 21].

(4) Place the number '3' (i.e., the third floret added to the matrix, designated by the color cyan) in the lattice position of [row minus 8, column minus 13], which is equal to [row, col] value [5, 8].

(5) Place the number '4' (i.e., the fourth floret added to the matrix, designated by the color blue) in the lattice position [row minus 8, column minus 13], which is [*row*, *col*] value [18, 29]. Note how the lattice actually forms a cylinder and the algorithm wraps around from left to right indicated by the arrow to the right of the number 4.

(6) Place the number '5' (i.e., the fifth floret added to the matrix, designated by the color purple) in the position [row minus 8, column minus 13], which is [row, col] value [10, 16].

Note that this algorithm creates a <u>sloping</u>, <u>saw tooth</u> array of numbers. As will be demonstrated, this type of sloping, Fibonacci phyllotaxis matrix is a highly efficient and elegant prime number sieve.

| | 618
584 | 597
563 | 576 | | 534 | | | | 484 | 463 | 442 | 421 | 400 | 379 | 252 | 337 | 316

 | 295 | 274 | 253 | 525
 | 211 | 190
 | 169 | 140 | 127 | 106 | - 05 | 64 | - | -22
 | - 1 |
|------------|---|--|--|--|---|---|---|---|---|---|---|---|--|--|---|--
--
--|---|--
---	---
--	---
--	---
605 571	584

 | | | |
 | |
 | | | | | | | |
 | |
| 571 | | | 542 | 10 A 4 | | | 472 | 471 | 450 | 429 | 408 | 387 | 366 | 345 | 324 | 303 | 282

 | 261 | 240 | 219 | 198
 | 177 | 156
 | 135 | 114 | 93 | 72 | 51 | 30 | 9 |
 | |
| | 550 | | | | | 479 | | | 416 | | | | | | | 269 |

 | | | 185 |
 | |
 | 101 | \$0 | 59 | 1 | 17 | | |
 | |
| 537 | | 529 | 508 | 487 | 466 | 445 | 424 | 403 | 382 | 361 | 340 | 319 | 298 | 27 | 256 | - 239 | -514

 | -1+3- | -1-2- | 1911 | +30
 | - t0 9 | - 48-
 | - 67- | - 46- | -25- | -4 | ₽ | | |
 | _ |
| | 516 | 495 | 474 | 453 | 432 | 411 | 390 | 369 | 348 | 327 | 306 | 285 | 264 | 243 | 222 | 201 | 180

 | 159 | 138 | 117 | 96
 | 75 | 54
 | 33 | 12 | | | | | |
 | |
| 503 | 482 | 461 | 440 | 419 | 398 | 377 | 356 | 335 | 314 | 293 | 272 | 251 | 230 | 209 | 188 | 167 | 146

 | 125 | 1#4 | 83 | 62
 | 41 | 20
 | | | | | | | |
 | |
| 469 | 448 | 427 | 406 | 385 | 364 | 343 | 322 | 301 | 280 | 259 | 238 | 217 | 196 | 176 | 154 | 133 | 112

 | 91 | 70 | 49 | 28
 | 7 |
 | | | | | | | |
 | |
| 435 | 414 | 393 | 372 | 351 | | | | | | | | | | | | 99 | 78

 | 57 | ¥ | 15 |
 | |
 | | | | | | | |
 | |
| 401 | 380 | 359 | 338 | 317 | 296 | 274 | -254 | 533 | 545 | 191 | 170 | 149 | 120 | 107 | - 06 | - 65 | ŧ

 | 53 | - 2 | |
 | |
 | | | | | | | |
 | |
| 367 | 346 | 325 | 304 | 283 | 262 | 241 | 220 | 199 | 178 | 157 | 136 | 115 | 94 | 73 | 52 | 31 | 10

 | | | |
 | |
 | | | | | | | |
 | |
| 333 | 312 | 291 | 270 | 249 | 228 | 207 | 186 | 165 | 144 | 123 | 102 | 81 | 60 | ¥ | 18 | |

 | | | Π. |
 | |
 | | | | | | | |
 | |
| 299 | 278 | 257 | 236 | 215 | 194 | 13 | 152 | 131 | 110 | 89 | 68 | 47 | 26 | 5 | | |

 | | | | This
 | slo | oing
 | g arra | ay o | f nu | ımb | ers (| lefii | nes t | he
 | |
| 265 | 244 | 223 | 202 | 181 | 160 | 139 | 118 | 97 | 76 | 55 | 34 | 13 | | | | |

 | | | Π, | mrf
 | ace (| nr cl
 | cin c | of a | com | i_in | finit | e cv | lind | or
 | |
| 231 | 210 | 189 | 168 | 147 | 126 | 1 5 | 84 | 63 | 42 | 21 | | | | | | |

 | | | |
 | |
 | | | | | | • | |
 | |
| 197 | 176 | 155 | 134 | 113 | 92 | 7 | 50 | 29 | * | | | | | | | |

 | | | \square (| Colu
 | ımn | # 34
 | 4 (rı | ght) | wh | en c | conr | lecte | ed w | 1th
 | |
| 163 | 142 | 121 | 100 | 79 | 58 | * | 16 | | | | | | | | | |

 | | | \Box | nlu
 | mn : | #1 (
 | left) | for | me | the i | cvli | nder | an | h
 | |
| 129 | 100 | -07 | - 66 | 45 | 54 | - 3 | | | | | | | | | | |

 | | | |
 | |
 | | | | | c y m | luci | , an | u
 | |
| 95 | 74 | 53 | 32 | 11 | | | | | | | | | | | | |

 | | | Π 1 | the a
 | rrov | vs v
 | vrap | aro | und | it. | | | |
 | |
| 61 | 40 | 19 | | | | | | | | | | | | | | |

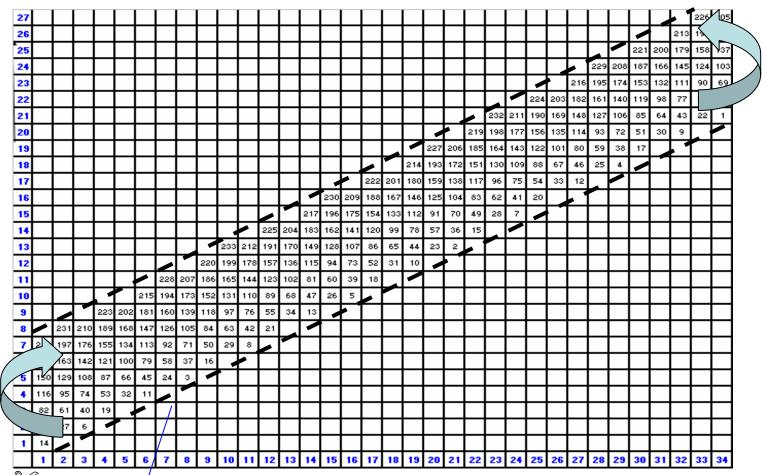
 | | | |
 | |
 | - | | | | | | |
 | |
| 27 | 6 | | | | | | | | | | | | | | | |

 | | | |
 | |
 | | | | | | | |
 | |
| | | | | | | | | | | | | | | | | |

 | | | |
 | |
 | | | | | | | |
 | |
| 2 | 3 | 4 | 5 | 6 | 7 | * | • | 10 | 11 | 12 | 13 | 14 | 15 | 16 | 17 | 1‡ | 19

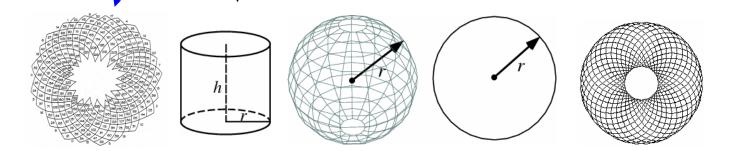
 | 20 | 21 | 22 | 23
 | 24 | 25
 | 26 | 27 | 2\$ | 29 | 39 | 31 | 32 | 33
 | 34 |
| | 469
435
401
367
333
299
265
231
197
163
429
95
61 | 469 448 435 414 401 380 367 346 333 312 299 278 265 244 231 210 197 176 163 142 409 74 61 40 | 469 448 427 435 414 393 401 380 359 367 346 325 333 312 291 209 278 257 231 210 189 197 176 155 163 142 121 +29 100 189 197 176 155 163 142 121 +29 400 401 +29 400 19 | 469 448 427 406 435 414 393 372 401 380 359 338 367 346 325 304 333 312 2291 270 299 278 257 236 265 244 223 202 231 210 189 168 197 176 155 134 163 142 121 100 129 400 07 66 95 74 53 32 61 40 19 27 27 6 27 6 | 469 448 427 406 385 425 414 393 372 351 401 380 359 338 317 367 346 325 304 283 333 312 241 270 249 299 278 257 236 215 265 244 223 202 181 131 210 189 168 147 197 176 155 134 113 163 142 121 100 79 129 100 07 66 45 95 74 53 32 11 61 40 19 27 6 24 | 469 448 427 406 385 364 435 414 393 372 351 330 401 380 359 338 317 296 367 346 325 304 283 262 333 312 291 270 249 2249 2249 2249 2249 2249 2249 2249 2249 2249 225 304 163 160 132 110 189 166 147 126 197 176 155 134 113 92 112 100 79 58 129 140 07 66 45 24 95 74 53 32 11 61 40 19 7 6 7 7 52 27 6 7 7 7 7 7 7 7 | $\begin{array}{c ccccccccccccccccccccccccccccccccccc$ | 469 448 427 406 385 364 343 322 435 414 393 372 351 330 309 288 401 380 359 338 317 296 274 254 367 346 325 304 283 317 296 274 254 367 346 325 304 283 317 296 274 254 333 312 291 270 249 2241 220 333 312 291 270 249 244 123 152 265 244 223 202 181 160 139 118 231 210 189 168 147 126 165 34 197 176 155 134 113 92 71 16 163 142 121 100 79 58 3 | $\begin{array}{c ccccccccccccccccccccccccccccccccccc$ | $\begin{array}{c ccccccccccccccccccccccccccccccccccc$ | $\begin{array}{c ccccccccccccccccccccccccccccccccccc$ | $\begin{array}{c ccccccccccccccccccccccccccccccccccc$ | 448 447 406 385 364 343 322 301 280 259 238 217 435 414 393 372 351 330 309 288 267 246 225 204 183 401 380 359 338 317 296 274 254 239 212 414 183 367 346 325 304 283 262 241 220 199 178 157 136 115 333 312 291 270 236 244 228 247 186 165 144 123 102 81 299 278 257 236 215 194 173 152 131 110 89 68 47 265 244 223 202 181 113 97 76 55 34 13 210 189 146 | 4469 4427 406 385 364 343 322 301 280 259 238 217 196 435 414 393 372 351 330 309 288 267 246 225 204 183 162 401 380 359 338 317 296 274 254 239 242 147 149 122 367 346 325 304 283 262 241 120 199 178 157 136 115 94 333 312 291 270 249 224 194 173 157 136 115 94 333 312 291 270 249 281 131 110 89 68 47 26 265 244 223 202 181 160 139 118 97 76 55 34 13 | 4469 447 406 385 364 343 322 301 280 259 238 217 196 176 435 414 393 372 351 330 309 288 267 246 225 204 183 162 141 400 380 359 338 317 296 274 254 232 242 191 176 149 120 149 367 346 325 304 283 254 239 242 191 176 149 120 149 178 157 136 115 94 173 333 312 291 270 249 226 247 186 155 144 123 102 160 34 26 5 265 244 223 202 184 173 152 131 110 89 68 47 26 5 265 244 223 202 181 160 159 134 | 448 427 406 385 364 343 322 301 280 259 238 217 196 176 154 435 414 393 372 351 330 309 288 267 246 225 204 183 162 141 120 401 380 359 338 317 296 274 254 232 212 147 140 142 140 407 46 380 359 338 317 296 274 254 232 212 147 140 149 147 469 47 55 386 325 304 283 262 241 220 199 178 157 136 115 94 73 52 333 312 291 270 249 220 185 131 110 89 68 47 26 5 265 244 223 202 181 160 199 176 55 | 4469 447 406 385 364 343 322 301 280 259 238 217 196 176 154 133 435 414 393 372 351 330 309 288 267 246 225 204 183 162 141 120 99 400 380 359 338 317 296 274 254 239 212 141 170 149 120 199 99 301 325 304 282 241 220 199 178 157 136 115 94 73 52 31 333 312 291 270 249 282 247 185 144 123 102 81 60 347 52 31 299 278 257 236 215 194 173 152 131 110 89 68 47 26 5 4 210 184 123 152 131 <th< th=""><th>448 427 406 385 364 343 322 301 280 259 238 217 196 176 154 133 112 435 414 393 372 351 330 309 288 267 246 225 204 183 162 141 120 99 78 400 380 359 338 317 296 274 254 232 212 147 140 142 140 426 467 66 65 44 367 346 325 304 283 262 241 220 199 178 157 136 115 94 73 52 31 10 333 312 291 270 249 2202 18 165 144 123 102 84 73 52 31 10 28 47 26 5 5 23 10 115 131 110 89 68 47 26 5 5</th><th>4469 447 406 385 364 343 322 301 280 259 238 217 196 175 154 133 112 91 435 414 393 372 351 330 309 288 267 246 225 204 183 162 141 120 99 78 57 400 380 359 338 317 296 274 254 293 212 491 170 149 120 467 66 65 44 23 367 346 325 304 283 262 241 120 199 178 157 136 115 52 31 10 333 312 291 270 249 228 147 185 144 123 102 81 60 39 52 31 10 12 298 278 257 236 215 194 173 152 131 110 89 68 4</th><th>448 427 406 385 364 343 322 301 280 259 238 217 196 176 154 133 112 91 70 435 414 393 372 351 330 309 288 267 246 225 204 183 162 141 120 99 78 57 \$ \$ \$ 401 380 359 338 317 296 274 254 232 204 183 162 141 120 99 78 57 \$ \$ \$ \$ 264 232 241 120 140 120 147 140 120 147 140 140 73 52 31 10 \$ \$ 141 120 141 120 141 120 141 120 140 120 140 120 140 120 140 130 16 141 120 140 130 110 140 130 130 110 110</th><th>448 447 406 385 364 343 322 301 280 259 238 217 196 178 154 133 112 91 70 49 435 414 393 372 351 330 309 288 267 246 225 204 183 162 141 120 99 78 57 5</th><th>448 447 406 385 364 343 322 301 280 259 238 217 196 176 154 133 112 91 70 49 28 435 414 393 372 351 330 309 288 267 246 225 204 183 162 147 120 99 78 57 \$ \$ 15 400 380 359 333 317 296 27 254 239 212 141 170 144 120 499 78 57 \$ \$ 15 367 346 325 304 282 241 170 149 170 149 175 152 131 10 \$ \$ 29 27 257 326 215 194 172 152 131 110 \$ 168 47 26 5 \$ \$ \$ \$ \$ \$ \$ \$ \$ \$ \$ \$<th>4469 447 406 385 364 343 322 301 280 259 238 217 196 175 154 133 112 91 70 49 28 7 435 414 393 372 351 330 309 288 257 246 225 204 183 162 141 120 99 78 57</th><th>4469 447 406 385 364 343 322 301 280 259 238 217 196 176 154 133 112 91 70 49 28 7 435 414 393 372 351 330 309 288 267 246 225 204 183 162 147 120 99 78 57 ¥ 15 400 380 359 333 317 296 27 264 225 204 183 162 147 120 99 78 57 ¥ 15 367 346 325 304 282 241 220 199 178 157 136 115 94 78 52 31 10 <</th><th>4469 447 406 385 364 343 322 301 280 259 238 217 196 178 154 133 112 91 70 49 28 7 435 435 414 393 372 351 330 309 288 267 246 225 204 183 162 141 120 99 78 57 4 15 15 15 16 175 133 112 91 70 49 28 7 16 133 112 91 70 49 28 7 16 133 112 91 70 49 28 7 17 16 133 112 91 78 57 48 25 241 120 191 170 149 149 149 149 149 149 149 130 110 10 10 10 10 10 10 10 10 10 10 10 10 10 10 10</th><th>448 447 406 385 364 343 322 201 250 258 217 196 176 154 133 112 91 70 49 28 7 1 435 414 393 372 351 330 309 288 267 246 225 204 183 162 147 120 99 78 57 ¥ 15 15 15 15 15 15 16 16 164 175 18 15 15 16<</th><th>4469 447 406 385 364 343 322 301 280 259 238 217 196 178 154 133 112 91 70 49 28 7 0 133 112 91 70 49 28 7 0 133 112 91 70 49 28 7 0 133 112 91 70 49 28 7 0 133 112 91 70 49 28 7 0 133 132 133 132 133 132 14 193 333 317 296 274 254 233 211 110 117 134 115 94 73 52 31 10 <</th><th>4469 447 406 385 364 343 322 201 280 259 230 217 196 176 156 133 112 91 70 49 28 7 0 0 435 414 393 372 351 330 399 288 267 246 225 204 183 162 141 120 99 78 57 ¥ 15 0 0 0 0 28 27 0 0 0 283 217 140 120 99 78 57 ¥ 15 0<!--</th--><th>469 448 427 406 385 364 343 322 301 280 259 238 217 196 178 154 133 112 91 70 49 28 7 \sim \sim</th></th></th></th<> <th>4469 447 406 385 364 343 322 201 280 259 232 217 196 176 153 112 91 70 49 28 7 0</th> <th>4469 447 406 385 364 343 322 301 280 259 238 217 196 178 154 133 112 91 70 49 28 7 \sim \sim<th>4469 447 406 385 364 343 322 201 280 259 230 217 196 176 156 133 112 91 70 49 28 7 0 0 0 280 7 0 0 15 15 0 0 15 0 0 15 0 0 0 15 0 0 0 15 0 0 0 15 0</th></th> | 448 427 406 385 364 343 322 301 280 259 238 217 196 176 154 133 112 435 414 393 372 351 330 309 288 267 246 225 204 183 162 141 120 99 78 400 380 359 338 317 296 274 254 232 212 147 140 142 140 426 467 66 65 44 367 346 325 304 283 262 241 220 199 178 157 136 115 94 73 52 31 10 333 312 291 270 249 2202 18 165 144 123 102 84 73 52 31 10 28 47 26 5 5 23 10 115 131 110 89 68 47 26 5 5 | 4469 447 406 385 364 343 322 301 280 259 238 217 196 175 154 133 112 91 435 414 393 372 351 330 309 288 267 246 225 204 183 162 141 120 99 78 57 400 380 359 338 317 296 274 254 293 212 491 170 149 120 467 66 65 44 23 367 346 325 304 283 262 241 120 199 178 157 136 115 52 31 10 333 312 291 270 249 228 147 185 144 123 102 81 60 39 52 31 10 12 298 278 257 236 215 194 173 152 131 110 89 68 4 | 448 427 406 385 364 343 322 301 280 259 238 217 196 176 154 133 112 91 70 435 414 393 372 351 330 309 288 267 246 225 204 183 162 141 120 99 78 57 \$ \$ \$ 401 380 359 338 317 296 274 254 232 204 183 162 141 120 99 78 57 \$ \$ \$ \$ 264 232 241 120 140 120 147 140 120 147 140 140 73 52 31 10 \$ \$ 141 120 141 120 141 120 141 120 140 120 140 120 140 120 140 130 16 141 120 140 130 110 140 130 130 110 110 | 448 447 406 385 364 343 322 301 280 259 238 217 196 178 154 133 112 91 70 49 435 414 393 372 351 330 309 288 267 246 225 204 183 162 141 120 99 78 57 5 | 448 447 406 385 364 343 322 301 280 259 238 217 196 176 154 133 112 91 70 49 28 435 414 393 372 351 330 309 288 267 246 225 204 183 162 147 120 99 78 57 \$ \$ 15 400 380 359 333 317 296 27 254 239 212 141 170 144 120 499 78 57 \$ \$ 15 367 346 325 304 282 241 170 149 170 149 175 152 131 10 \$ \$ 29 27 257 326 215 194 172 152 131 110 \$ 168 47 26 5 \$ \$ \$ \$ \$ \$ \$ \$ \$ \$ \$ \$ <th>4469 447 406 385 364 343 322 301 280 259 238 217 196 175 154 133 112 91 70 49 28 7 435 414 393 372 351 330 309 288 257 246 225 204 183 162 141 120 99 78 57</th> <th>4469 447 406 385 364 343 322 301 280 259 238 217 196 176 154 133 112 91 70 49 28 7 435 414 393 372 351 330 309 288 267 246 225 204 183 162 147 120 99 78 57 ¥ 15 400 380 359 333 317 296 27 264 225 204 183 162 147 120 99 78 57 ¥ 15 367 346 325 304 282 241 220 199 178 157 136 115 94 78 52 31 10 <</th> <th>4469 447 406 385 364 343 322 301 280 259 238 217 196 178 154 133 112 91 70 49 28 7 435 435 414 393 372 351 330 309 288 267 246 225 204 183 162 141 120 99 78 57 4 15 15 15 16 175 133 112 91 70 49 28 7 16 133 112 91 70 49 28 7 16 133 112 91 70 49 28 7 17 16 133 112 91 78 57 48 25 241 120 191 170 149 149 149 149 149 149 149 130 110 10 10 10 10 10 10 10 10 10 10 10 10 10 10 10</th> <th>448 447 406 385 364 343 322 201 250 258 217 196 176 154 133 112 91 70 49 28 7 1 435 414 393 372 351 330 309 288 267 246 225 204 183 162 147 120 99 78 57 ¥ 15 15 15 15 15 15 16 16 164 175 18 15 15 16<</th> <th>4469 447 406 385 364 343 322 301 280 259 238 217 196 178 154 133 112 91 70 49 28 7 0 133 112 91 70 49 28 7 0 133 112 91 70 49 28 7 0 133 112 91 70 49 28 7 0 133 112 91 70 49 28 7 0 133 132 133 132 133 132 14 193 333 317 296 274 254 233 211 110 117 134 115 94 73 52 31 10 <</th> <th>4469 447 406 385 364 343 322 201 280 259 230 217 196 176 156 133 112 91 70 49 28 7 0 0 435 414 393 372 351 330 399 288 267 246 225 204 183 162 141 120 99 78 57 ¥ 15 0 0 0 0 28 27 0 0 0 283 217 140 120 99 78 57 ¥ 15 0<!--</th--><th>469 448 427 406 385 364 343 322 301 280 259 238 217 196 178 154 133 112 91 70 49 28 7 \sim \sim</th></th> | 4469 447 406 385 364 343 322 301 280 259 238 217 196 175 154 133 112 91 70 49 28 7 435 414 393 372 351 330 309 288 257 246 225 204 183 162 141 120 99 78 57 | 4469 447 406 385 364 343 322 301 280 259 238 217 196 176 154 133 112 91 70 49 28 7 435 414 393 372 351 330 309 288 267 246 225 204 183 162 147 120 99 78 57 ¥ 15 400 380 359 333 317 296 27 264 225 204 183 162 147 120 99 78 57 ¥ 15 367 346 325 304 282 241 220 199 178 157 136 115 94 78 52 31 10 < | 4469 447 406 385 364 343 322 301 280 259 238 217 196 178 154 133 112 91 70 49 28 7 435 435 414 393 372 351 330 309 288 267 246 225 204 183 162 141 120 99 78 57 4 15 15 15 16 175 133 112 91 70 49 28 7 16 133 112 91 70 49 28 7 16 133 112 91 70 49 28 7 17 16 133 112 91 78 57 48 25 241 120 191 170 149 149 149 149 149 149 149 130 110 10 10 10 10 10 10 10 10 10 10 10 10 10 10 10 | 448 447 406 385 364 343 322 201 250 258 217 196 176 154 133 112 91 70 49 28 7 1 435 414 393 372 351 330 309 288 267 246 225 204 183 162 147 120 99 78 57 ¥ 15 15 15 15 15 15 16 16 164 175 18 15 15 16< | 4469 447 406 385 364 343 322 301 280 259 238 217 196 178 154 133 112 91 70 49 28 7 0 133 112 91 70 49 28 7 0 133 112 91 70 49 28 7 0 133 112 91 70 49 28 7 0 133 112 91 70 49 28 7 0 133 132 133 132 133 132 14 193 333 317 296 274 254 233 211 110 117 134 115 94 73 52 31 10 < | 4469 447 406 385 364 343 322 201 280 259 230 217 196 176 156 133 112 91 70 49 28 7 0 0 435 414 393 372 351 330 399 288 267 246 225 204 183 162 141 120 99 78 57 ¥ 15 0 0 0 0 28 27 0 0 0 283 217 140 120 99 78 57 ¥ 15 0 </th <th>469 448 427 406 385 364 343 322 301 280 259 238 217 196 178 154 133 112 91 70 49 28 7 \sim \sim</th> | 469 448 427 406 385 364 343 322 301 280 259 238 217 196 178 154 133 112 91 70 49 28 7 \sim | 4469 447 406 385 364 343 322 201 280 259 232 217 196 176 153 112 91 70 49 28 7 0 | 4469 447 406 385 364 343 322 301 280 259 238 217 196 178 154 133 112 91 70 49 28 7 \sim <th>4469 447 406 385 364 343 322 201 280 259 230 217 196 176 156 133 112 91 70 49 28 7 0 0 0 280 7 0 0 15 15 0 0 15 0 0 15 0 0 0 15 0 0 0 15 0 0 0 15 0</th> | 4469 447 406 385 364 343 322 201 280 259 230 217 196 176 156 133 112 91 70 49 28 7 0 0 0 280 7 0 0 15 15 0 0 15 0 0 15 0 0 0 15 0 0 0 15 0 0 0 15 0 |

<u>ABOVE</u>: 21x34 initial daisy growth lattice. The growth algorithm determines the spatial position of successive daisy florets in the lattice, shown in two dimensions on a spreadsheet. Phyllotaxis integer lattice in a 2-dimensional spreadsheet, showing the algorithm that expresses 137.5-degree divergence angle the first 5 florets on a plane representing a semi-infinite cylinder.



Use a pair of scissors to cut along the dotted lines. Join the left and right ends of the matrix (columns #1 and #34, respectively) to form a <u>cylinder</u> or <u>other shapes</u>, which are possible with a stretchable spreadsheet substance such as rubber.

daisy flower as a spreadsheet



FROM LEFT TO RIGHT: A numbered daisy inflorescence, a cylinder, a sphere, a disk and a torus: all adapted by a phyllotaxis growth lattices. A daisy appears to correspond to a disk, flattened cone, or a torus.

27																																	226	205
26																																213	192	171
25																														221	200	179	158	137
24																												229	208	187	166	145	124	103
23																											216	195	174	153	132	111	90	69
22																									224	203	182	161	140	119	98	77	56	35
21			Suc	ces	sive	e nu	mbe	ers i	n ea	ch c	colu	mn											232	211	190	169	148	127	106	85	64	43	22	1
20								ease														219	198	177	156	135	114	93	72	51	30	9		
19					ecti				2		,									227	206	185	164	143	122	101	80	59	38	17				
18																			214	193	172	151	130	109	88	67	46	25	4					
17							T										222	201	180	159	138	117	96	75	54	33	12							
16															230	209	188	167	146	125	104	83	62	41	20									
15														217	196	175	154	133	112	91	70	49	28	7										
14												225	204	183	162	141	120	99	78	57	36	15												
13										233	212	191	170	149	128	107	86	65	44	23	2													
12									220	199	178	157	136	115	94	73	52	31	10															
11							228	207	186	165	144	123	102	81	60	39	18																	
10						215	194	173	152	131	110	89	68	47	26	5																		
9				223	202	181	160	139	118	97	76	55	34	13																				
8		231	210	189	168	147	126	105	84	63	42	21																						
7	218	197	176	155	134	113	92	71	50	29	8																							
6	184	163	142	121	100	79	58	37	16																									
5	150	129	108	87	66	45	24	3																										
4	116	95	74	53	32	11																												
3	82	61	40	19																														
2	48	27	6																															
1	14																																	
	1	2	3	4	5	6	7	8	9	10	11	12	13	14	15	16	17	18	19	20	21	22	23	24	25	26	27	28	29	30	31	32	33	34

Daisy integer lattice on a spreadsheet, showing the first 233 numbers added to the matrix. To "grow" the matrix, simply add "34" to the number at the top of each column.

This is an important figure. It shows the numerical structure of the daisy integer matrix is governed by Fibonacci differences among adjacent elements of the matrix. The black arrows indicate the direction of integer sequences in the matrix. The integer sequences have consecutive integers separated by a Fibonacci number.

21	694	673	652	631	610	529	56.2	547	526	505	4%4	463	dd2	d21	· · · ·	4 9	352	337	316	295	274	253	232	211	190	169	148	127	106	85	64	43	22	1
20	660			597					492					207	F34	345	324						198		156	135	114	93	72	51	30	4		<u> </u>
19	626	605			542		500		476	427	450	205	274	267		-	290	264	240	227	206		164			101	80	59	38	17	- 20	7		\vdash
	592						466	55	424	401					300	307	256	235	240	403	475	100	164	143										\vdash
1#		571																239	214	193	112	151	-F 13	3 💾	88	67	46	25	4					\vdash
17	558	537		495													222	201	100	127	120		÷.		54	33	12							\vdash
16	524																188			125			V L	-1	20									$ \square$
15	490	469		427			364		322								154				<u> </u>	49	28	7										
14	456	435							288					183			120	99	78	~	36	15												
13	422	401	380	359	338	317	296	275	254	233	212	191	790	149	128	107	86	65	A	23	2													
12	388	367	346	325	304	283	262	241	220	199	178	157	136	746	94	13	52	7	10															
11	354	333	312	291	270	249	E 23	71	186	165	144	123	102	81	ž	39	X																	\square
10	320	299	278	257	236	215	F 4	3	•	121	110	- 09	- 68	47	¥	5																		\square
•	286	265	244	223	202	181	Γ.	:9	118	97			34	13			▼.																	\square
*	252	231	210	189	168	147	126	105	84	63	42	21						1																\square
7	218	197	176	155	134	113	92	71	50	29	*								、 、															\square
6	184	163	142	121	100	79	58	37	16																									\square
5	150	129	108	87	66	45	24	3												1														
4	116	95	74	53	32	11															15.													
3	82	61	40	19																		25.											-	
2	48	27	6																				~											\vdash
1	14		Ť																														-	\vdash
<u> </u>		2	3	4	5	6	7		•	1.	11	12	12	14	15	16	17	11	14	20	21	22	22	24	-25	26	27	2.	24	24	24	32	33	24
		2	3			•		•				12	13					••		2.0	61	~~	23	24			21	£.	27	37	31	32	33	34

<u>ABOVE</u>: The four principal parastichies shown in a section of a semi-infinite cylinder represented by a 2-dimensional spreadsheet. Fibonacci number sequences determine the structure of the phyllotaxis growth lattice (daisy shown above)

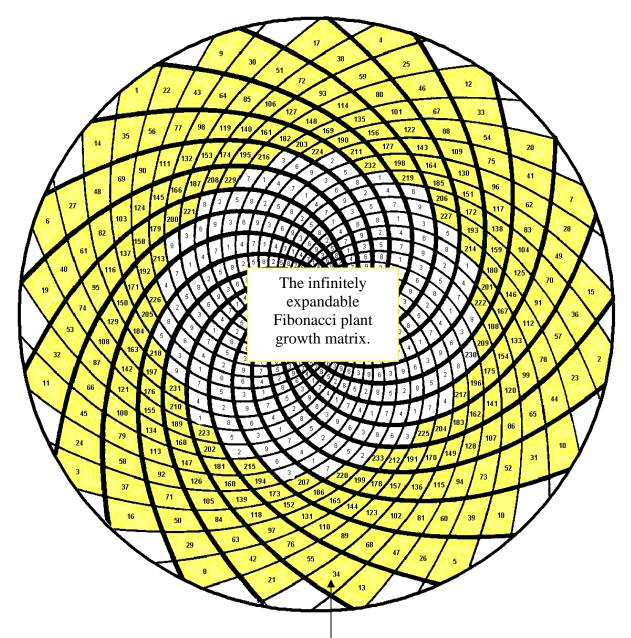
For example, the four parastichies (or spiral sets of florets) which intersect at or emanate from the number (5) n the daisy lattice are comprised of the following four integer sequences:

- *The F₁₃ parastichy [e.g., (5, 18, 34, 44, 57, 70, 83, ...)] Consecutive integers in the sequence are separated by the Fibonacci number, **13**
- The F₂₁ parastichy [e.g., (5, 26, 47, 68, 89, 110, 131, ...)] Consecutive integers in the sequence are separated by the Fibonacci number, **21**
- The F₃₄ parastichy [e.g., (5, 39, 73, 107, 141, 175, 209, ...)] Consecutive integers in the sequence are separated by the Fibonacci number, **34**

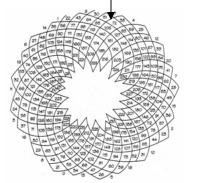
The F₅₅ parastichy – [e.g., (5, 60, 115, 170, 225, 280, ..)] Consecutive integers in the sequence are separated by the Fibonacci number, **55**

*F stands for 'Fibonacci'

Relationship of parastichy number series to Fibonacci numbers. The numbers (**13**, **21**, **34** and **55**) are consecutive numbers in the following Fibonacci sequence: [1, 1, 2, 3, 5, 8, **13**, **21**, **34**, **55** ...]. These sequences define the entire growth process in terms of spatial and temporal location and occurrence of numbers (florets) in the matrix. The same Fibonacci differences are manifest at any point of origin within the matrix.



Simulated daisy integer matrix (above), expanded [after Conway and Guy (1996)]. The first 233 florets added to the lattice are highlighted in yellow. Florets toward the center of the lattice are numbered in modulo 9 and are shown in white. Numbers near the center of the matrix are represented in Base 10 (modulo 9) to conserve space. <u>NOTE</u>: If this matrix were expanded to a very large size, one could compare the pattern of prime numbers with the famous Ulam's Spiral. One may be able to observe the "organic" patterns of prime numbers heretofore unrecognized.

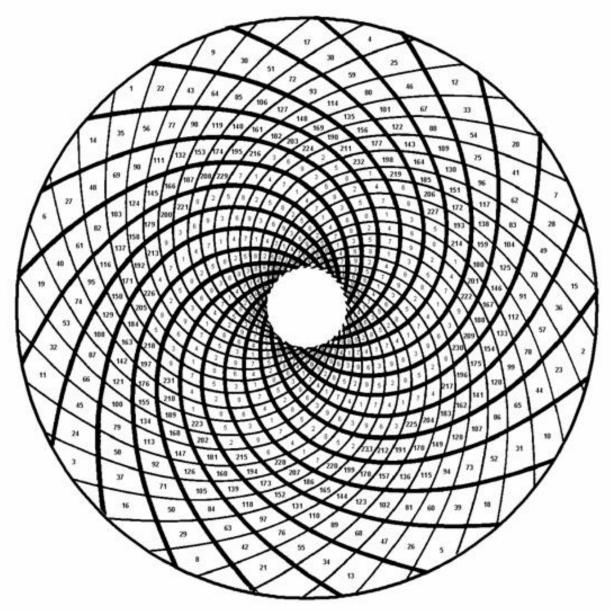


Daisy image for n = 233 florets (Conway and Guy, 1996)

THE 3-DIMENSIONAL BOTANICAL INTEGER LATTICE, *in situ.* A DAISY INFLORESENCE WITH FIBONACCI (21, 34)-PHYLLOTAXIS.

A **botanical integer lattice** may be defined as a matrix of integers 1 to *n* used to map the spatial location of plant organs or units, such as florets in a daisy capitulum. As already mentioned, integers are assigned in arithmetic progression to new units as they appear in the plant lattice. Integer maps have been produced by phyllotaxis researchers for a wide range of plants. The maps were useful in developing several models and theories of phyllotaxis.

The first n = 233 floret nodes in the lattice were numbered in arithmetic progression with Fibonacci differences 21 and 34 for a **daisy** or **chrysanthemum** with (21, 34)-phyllotaxis (after Conway and Guy, 1996).



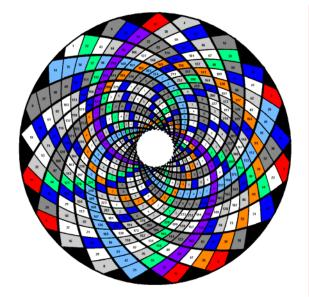
A botanical integer lattice for Fibonacci (21,34)-phyllotaxis , modeling florets in a daisy capitulum. Nodes are numbered in arithmetic progression for the first 233 florets (integers) added to the lattice. Florets nearer the center are numbered in modulo 9. Florets are numbered with Fibonacci differences 13, 21, 34 and 55 along the four principal parastichies, F_{13} , F_{21} , F_{34} , and F_{55} .

DAISY PRIME NUMBER SIEVE

FOR *N* = 233 FLORETS

USING A SIMULATED DAISY FLOWER

(THREE DIMENSIONS)



The Sieve of Eratosthenes, an algorithm for making tables of primes (for comparison with phyllotaxis sieve).

Compared with the famous *Sieve of Eratosthenes*, the *Daisy Prime Sieve* functions by a similar algorithm. The main difference is that the number matrices vary significantly in comparison. The Eratosthenes matrix (sieve) is linear and numbers are placed in a linear, arbitrary array. The Phyllotaxis sieve (matrix) is not arbitrary; rather is it empirically derived, not random, systematic, and symmetrical and a completely natural product of Fibonacci numbers. A simple, stepwise version of the Sieve of Eratosthenes (for n = 646) is presented as follows:

1	2	3	4	5	6
7	8	9	10	11	12
13	14	15	16	17	18
19	20	21	22	23	24
25	26	27	28	29	30
31	32	33	34	35	36
37	38	39	40	41	42
43	44	45	46	47	48
49	50	51	52	53	54
55	56	57	58	59	60
61	62	63	64		

(1) Sequentially write down the integers 1 to *n*. In this case, 1 to 64.

(2) Find the first number in sequence after 1: the number 2. Circle the number 2, because it has not been crossed out yet and is therefore a prime number. Cross out all numbers > 2 which are divisible by two (i.e., every second number; red arrows).

1	(2)	3	4	5	6
7	8	9	1 <mark>0</mark>	11	12
13	14	15	1 <mark>6</mark>	17	1 <mark>8</mark>
19	2 0	21	22	23	24
25	<mark>2</mark> 6	27	2 <mark>8</mark>	29	30
31	32	33	3 <mark>4</mark>	35	3 <mark>6</mark>
37	38	39	4 0	41	42
43	44	45	4 6	47	48
49	50	51	5 <mark>2</mark>	53	54
55	56	57	58	59	60
61	62	63	64		•

(3) Find the smallest remaining number > 2. It is 3. It has not been crossed out. Circle it and cross out all numbers > 3 which are divisible by three (every third number; blue arrows).

1	(2)	(3)	4	5	6
7	8	9	10	11	12
13	14	15	1 <mark>6</mark>	17	18
19	20	2 <mark>1</mark>	22	23	24
25	2 6	2 <mark>7</mark>	2 <mark>8</mark>	29	30
31	32	3 <mark>3</mark>	34	35	36
37	38	3 <mark>9</mark>	40	41	42
43	44	4 <mark>5</mark>	46	47	48
49	50	5 <mark>1</mark>	52	53	54
55	56	5 <mark>7</mark>	5 <mark>8</mark>	59	60
61	6 2	<mark>6</mark> 3	64		

(4) Find the smallest remaining number > 3. It is 5. It has not been crossed out. Circle it and cross out all numbers > 5 which are divisible by seven (every fifth number within columns, and every fifth diagonal; green arrows).

1	(2)	(3)	4	(5)	6
7	8	9	10	11	12
13	14	15	16	17	1 <mark>8</mark>
19	2 <mark>0</mark>	21	22	23	2 <mark>4</mark>
25	<mark>2</mark> 6	27	2 <mark>8</mark>	29	3 <mark>0</mark>
31	32	3 <mark>3</mark>	3 <mark>4</mark>	35	3 <mark>6</mark>
37	38	3 <mark>9</mark>	4 <mark>0</mark>	41	42
43	44	4 <mark>5</mark>	4 6	47	48
49	50	51	52	53	5 <mark>4</mark>
55	56	57	58	59	
61	6 2	63	64		

uivisi	ible by seven (every sev		ullins, and every sever	iti ulayonal, pulple an	0ws).
1	(2)	(3)	4	(5)	6
(7)	8	9	10	11	12
13	4	15	16	17	18
19	20	21	22	23	24
25	26	27	28	29	30
31	32	<mark>3</mark> 3	3 <mark>4</mark>	35	36
37	38	3 <mark>9</mark>	4 0	41	42
43	44	45	4 6	47	48
49	50	5 <mark>1</mark>	5 <mark>2</mark>	53	54
55	56	57	58	59	60,
61	62	63	64		

(5) Find the smallest remaining number > 6. It is 7. It has not been crossed out. Circle it and cross out all numbers > 7 which are divisible by seven (every seventh number within columns, and every seventh diagonal; purple arrows).

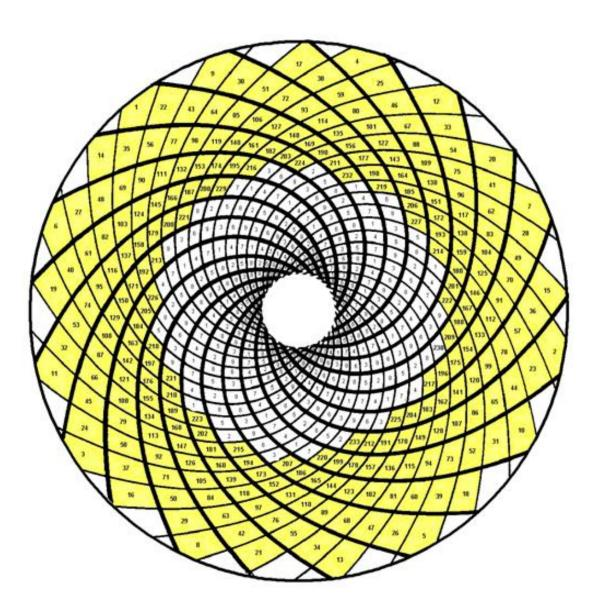
Continue this process until you have crossed out all numbers which are multiples of primes. If the procedure is continued up to *n*, the number of cross-outs gives the number of distinct <u>prime factors</u> of each number. [*CRC Concise Encyclopedia of Mathematics*, Eric W. Weisstein (1999)]

The daisy prime number sieve in 3 dimensions: A DAISY INFLORESCENCE MODEL (*in situ*).

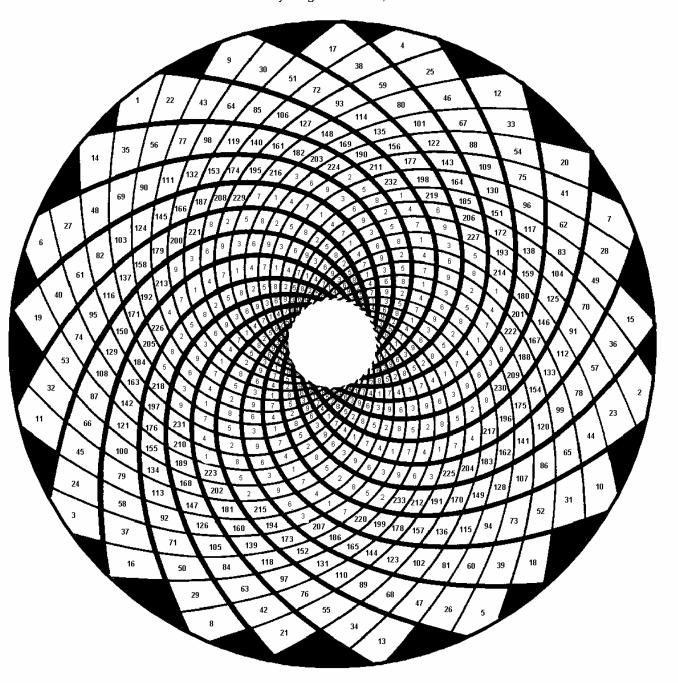
Our objective in this example is to find the prime numbers less than or equal to 233, using a sieve created from a daisy integer lattice. The number 223 was selected arbitrarily on the basis of the published daisy integer map by Conway and Guy in *The Book of Numbers*.

To accomplish this, one must identify the *first 7 primes* in the daisy lattice and then cross out their multiples, leaving only prime numbers behind. In the daisy integer map, the multiples of primes exist conveniently as strings of integers within parastichies. For the first 7 prime numbers these integer strings originate from the lattice node position that is adjacent to the prime number in question, and propagate systematically throughout the lattice.

The first 233 florets (yellow) in the daisy integer lattice



Modified and expanded, after Conway and Guy (1996)



A daisy integer matrix for the first n = 233 florets (numbered 1 to 233). Florets nearer center are younger than 233, and numbered in modulo 9.

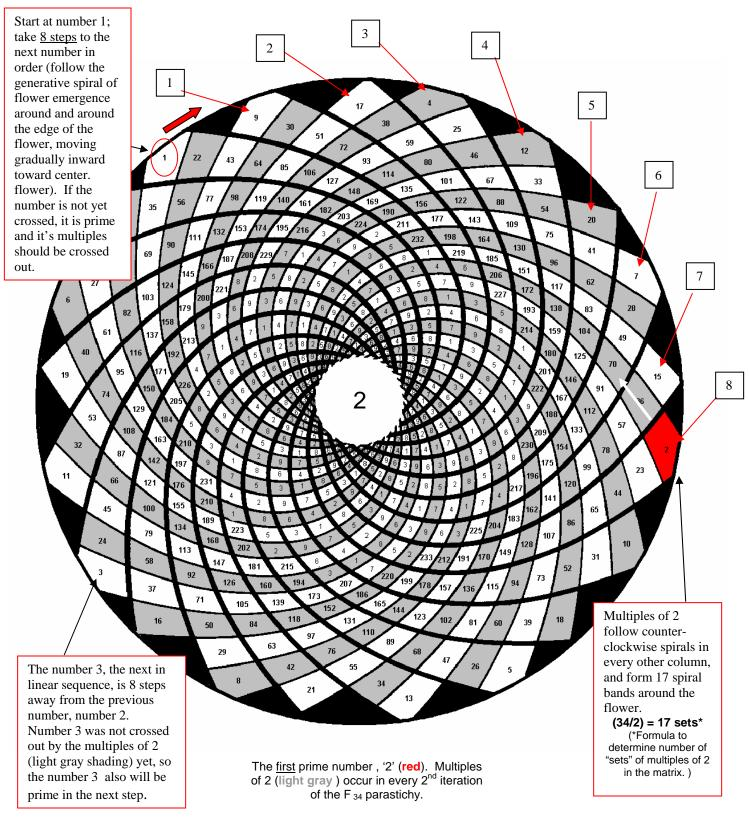
The daisy sieve uses an approach similar to the sieve of Eratosthenes, but the integer matrix is different; making it possible for multiples of primes to be placed in predetermined positions within in spiral sequences within the matrix.

<u>An outline of the daisy sieve algorithm</u>: Starting with '1' and each successive number, move 8 steps along the generative spiral (clockwise) to the next number in sequence from '1' to '233'. If the number has not been crossed out in a previous step, then it is a prime number. Circle it or shade it and then cross out the multiples of that prime; the multiples of primes always lie in unique symmetrical and spiral patterns within the matrix (i.e., as spirals on the surface of a cylinder or cone). The multiples of primes always follow multiplication series that are defined by Fibonacci differences between and among elements (florets) of the matrix. The process of moving from 1 to *n* produces a spiral that starts from outside and moves to inside, relative the center. (Please refer to following page).

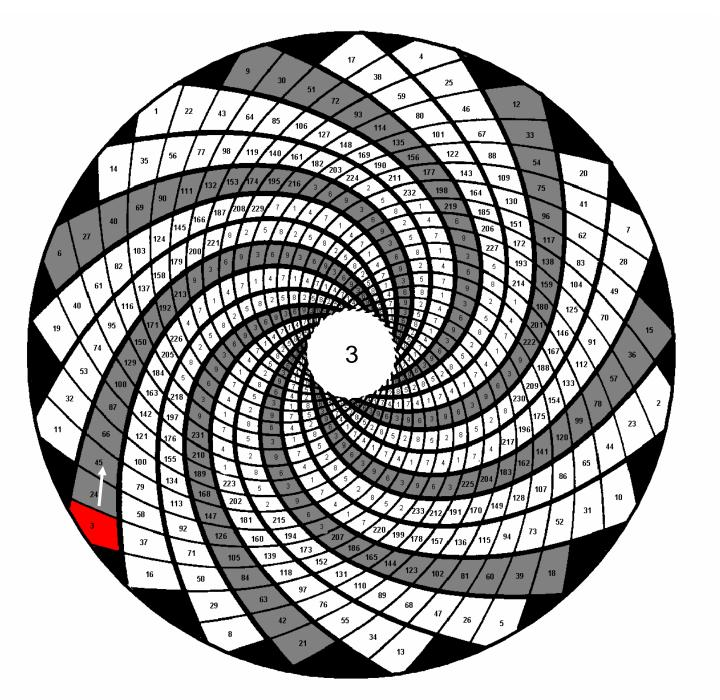
<u>STEP 1</u>. Locate the first prime number (2) and cross out the multiples of 2. The first available number in the set of 1 to 233 is 2, at the circumference of the botanical integer lattice. The n umber two is shaded red. In a spreadsheet, the number 2 is 13 columns and 8 rows away from the preceding number in the arithmetic sequence (1), as are all consecutive numbers.

In the simulated daisy flower below, the number 2 is 8 steps away from number 1 going clockwise around the matrix. The number 2 has not been crossed out yet, so therefore it is the first prime number.

Then, cross out all multiples of 2. The multiples of 2 occur within every 2nd iteration of the F₃₄ parastichy (multiples of 2 are shaded light gray).



<u>STEP 2</u>. Locate the second prime number (3) and cross out the multiples of 3. The next available number is 3 (13 columns and 8 rows away from 2 along the generative spiral). It has not been crossed out yet, and therefore 3 is the second prime number. Cross out all multiples of 3. The multiples of 3 occur within every 3rd iteration of the F_{21} parastichy (multiples of 3 are shaded dark gray).



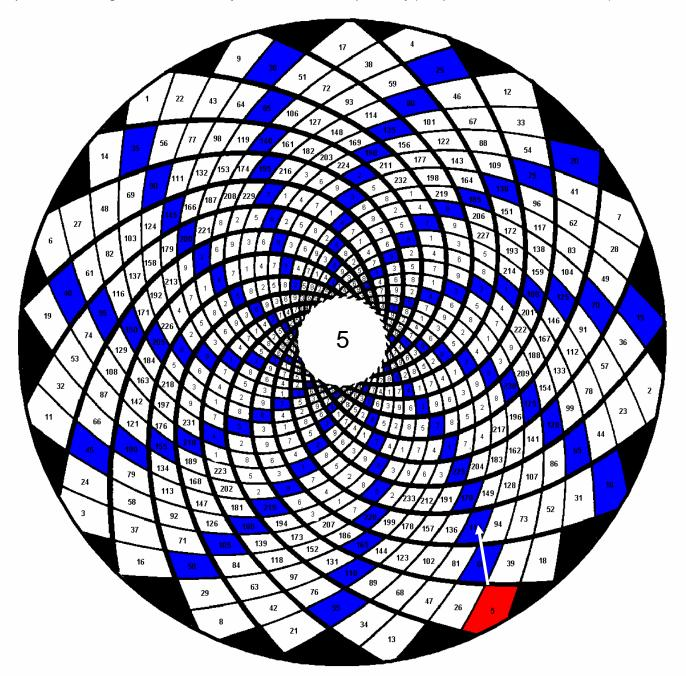
The second prime number, '3' (**red**). Multiples of 2 (shaded dark **gray**) occur in every 3^{nd} iteration of the F₂₁ parastichy. Multiples of 3 follow clockwise spirals in every third row, forming 7 spiral bands around the flower. The white arrow shows the direction in which multiples of primes are crossed out along the 7 spiral bands.

Formula to determine number of "sets" of multiples of 3 in the matrix:

(21/3) = 7 sets

where 21 = the number of clockwise spirals, and 3 = the prime number.

<u>STEP 3</u>. Locate the third prime number (5) and cross out the multiples of 5. The next available number is 5 (13 columns and 8 rows away from 4 along the generative spiral). It has not been crossed out, and therefore 5 is the third prime number. Cross out all multiples of 5, i.e., integers after 5 within every 5th iteration of the F_{55} parastichy (multiples of 5 are shaded dark blue).



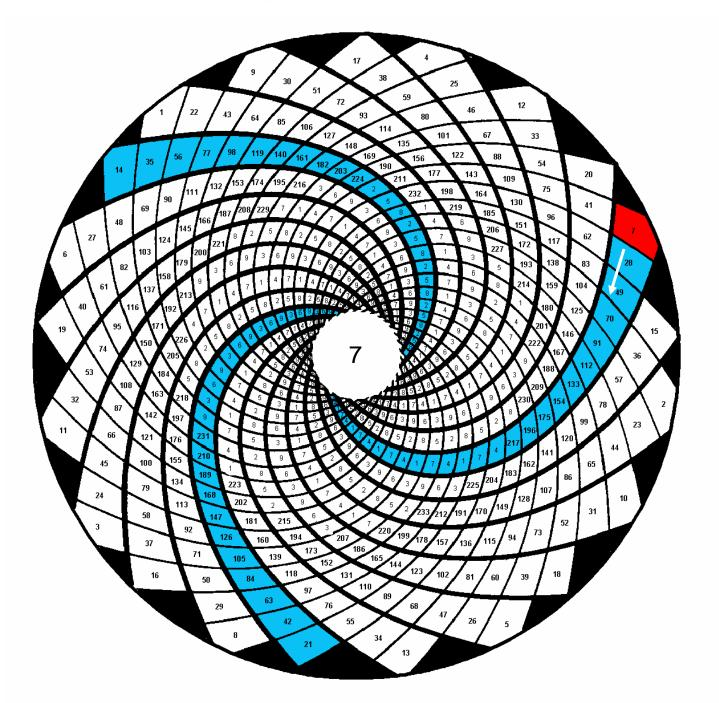
Multiples of 5 (**dark blue**) occur in every 5th iteration of the F_{55} parastichy. Multiples of 5 follow counter-clockwise spirals in every 5th diagonal of the matrix, forming 11 spiral bands around the flower (determined by formula below). The white arrow shows the direction in which multiples of primes are crossed out along the 11 spiral bands.

Formula to determine number of "sets" of multiples of 5 in the matrix:

(21 + 34)/5 = 11 sets

where 21 and 34 are the Fibonacci number of opposing spirals in the daisy matrix, and 5 is the prime number.

<u>STEP 4</u>. Locate the fourth prime number (7) and cross out the multiples of 7. The number 6 was already crossed out in a previous step. The next potential prime number is the number 7 (13 columns and 8 rows from 6 along the generative spiral). The number 7 has not been crossed out yet, and therefore 7 is the fourth prime number. Cross out all multiples of 7, i.e., integers within every 7th iteration of the F_{21} parastichy (multiples of 7 are shaded light blue).



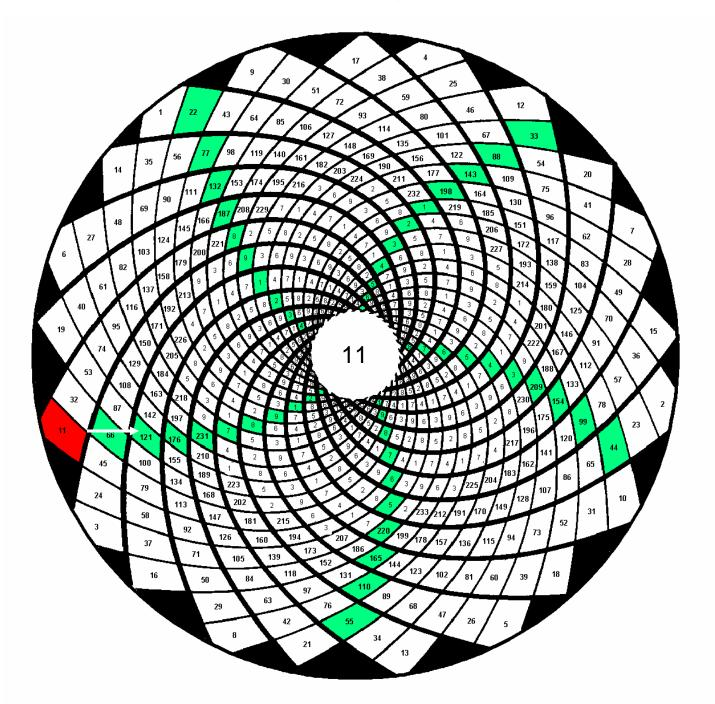
Multiples of 7 (light blue) occur in every 7th iteration of the F_{21} parastichy. Multiples of 7 follow clockwise spirals in every 7th row of the matrix, forming 3 spiral bands around the flower (determined by formula below). The white arrow shows the direction in which multiples of primes are crossed out along the 3 spiral bands.

Formula to determine number of "sets" of multiples of 7 in the matrix:

(21/7) = 3 sets

where 21 is number of one set of opposing spirals in the daisy matrix, and 7 is the prime number.

<u>STEP 5</u>. Locate the fifth prime number (11) and cross out the multiples of 11. The numbers 8, 9, and 10 were already crossed out in a previous step. The next potential prime number is the number 11 (13 columns and 8 rows from 10 along the generative spiral). The number 11 has not been crossed out yet, and therefore 11 is the fifth prime number. Cross out all multiples of 11, i.e., integers within every 11th iteration of the F ₅₅ parastichy (multiples of 11 are shaded light green).



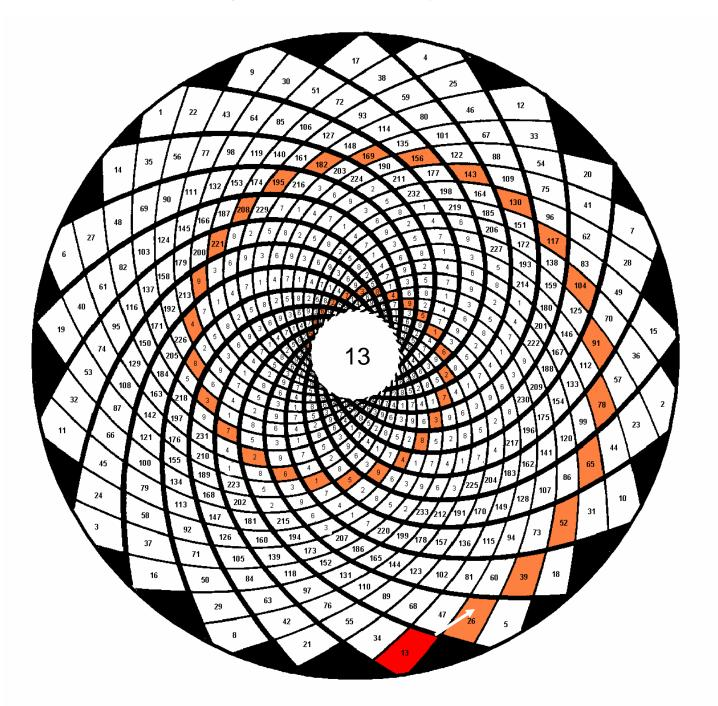
Multiples of 11 (**light green**) occur in every 5th iteration of the F_{55} parastichy. Multiples of 11 follow counter-clockwise spirals in every 11th diagonal of the matrix, forming 5 spiral bands around the flower (determined by formula below). The white arrow shows the direction in which multiples of primes are crossed out along the 11 spiral bands.

Formula to determine number of "sets" of multiples of 13 in the matrix.

(21 + 34)/11 = 5 sets

where 21 and 34 are the Fibonacci number of opposing spirals in the daisy matrix, and 11 is the prime number.

<u>STEP 6</u>. Locate the sixth prime number (13) and cross out the multiples of 13. The number 12 was already crossed out in a previous step. The next potential prime number is the number 13 (13 columns and 8 rows from 6 along the generative spiral). The number 13 has not been crossed out yet, and therefore 13 is the sixth prime number. Cross out all multiples of 13, i.e., integers within every 13th iteration of the F_{13} parastichy (Fig. 7, multiples of 13 are shaded orange).

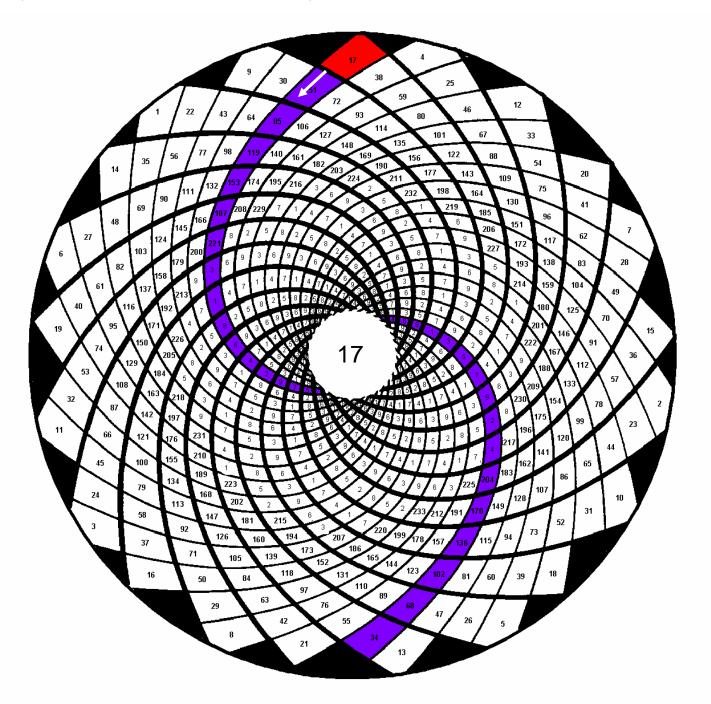


Multiples of 13 (orange) occur in every 13th iteration of the F_{13} parastichy. Multiples of 13 form a single, counterclockwise spiral in the matrix. The numbers in sequence are determined by ($n_2 = n_1 + 13$) ..., etc. There are 13 possible spirals similar to the one occupied by the multiples of 13. The 13 spirals originate with the numbers [13, 5, 10, 2, 7, 12, 4, 9, 1, 6, 11, 3, 8].

Formula to determine number of "sets" of multiples of 13 in the matrix.

where 13 (numerator) = number of spirals and 13 (denominator) = the prime number.

<u>STEP 7</u>. Locate the seventh prime number (17) and cross out the multiples of 17. The numbers 14, 15, and 16 were already crossed out in a previous step. The next potential prime number is the number 17 (13 columns and 8 rows from 10 along the generative spiral). The number 17 has not been crossed out yet, and therefore 17 is the seventh prime number. Cross out all multiples of 17, i.e., integers within every 17^{th} iteration of the F₃₄ parastichy (Fig. 7, multiples of 17 are shaded purple).



Multiples of 17 (purple) occur in every 17th iteration of the F_{34} parastichy. (34/2) = 17 sets*

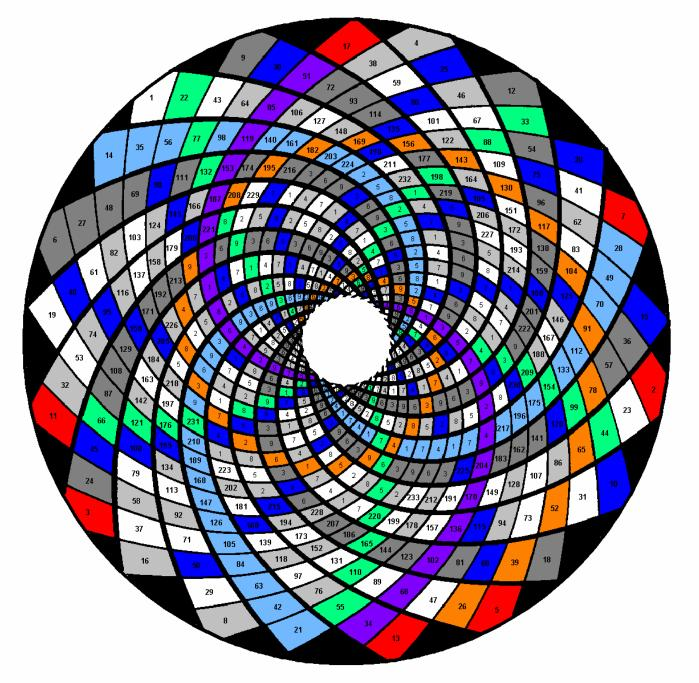
Formula to determine number of "sets" of multiples of 2 in the matrix:

(34/17) = 2 sets

where 34 = the number of counter-clockwise spirals in the matrix and 17 is the prime number.

The completed daisy phyllotaxis prime sieve for the first n=233 florets. This completes the sieving algorithm for primes for n = 233. All remaining numbers in the lattice that are less than or equal to 233 and have no shading are the <u>prime numbers</u>. To sieve larger prime numbers, expand the matrix and cross out multiples of primes along 2nd order or higher order parastichies. The number of cross-outs (color overlaps) gives the number of distinct <u>prime factors</u> of each number.

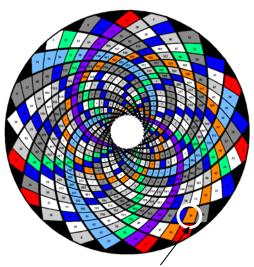
CONCLUSION: the multiples of each prime number follow unique spiral paths along the surface of the flower form simple multiplication series associated with Fibonacci differences.



The <u>un-shaded numbers</u> in the matrix up to n = 233 are primes. The un-shaded numbers in the center of the matrix (in modulo 9) are *potential* primes to be determined by higher order sieving.

PRIME FACTORS.

Similar to Sieve of Eratosthenes, the number of "cross-outs" in the daisy matrix gives the number of distinct *prime factors* of each number.



For example, the circled number (39) was crossed out twice: first as multiples of 3 (dark gray shading) and then as multiples of 13 (orange shading). Therefore, these two "cross-outs" indicate that the number 39 has two <u>prime factors</u>, the numbers 3 and 13.

ULAM SPIRAL COMPARISON. It would be interesting so observe the patterns of primes in a much larger configuration and compare the organic form (daisy) with the arbitrary form posed by Ulam.