

IDEAL LOCATION

- + Located in the heart of the York PA Labor Market
- + Only 1.4 miles to Interstate 83

- + Nearby amenities and hotels
- + 60 miles to Port of Baltimore

Ownership:

Listing Agent:







YORK BUSINESS CENTER

PROJECT OVERVIEW

TOTAL PROJECT SF 1,524,977 SF

ZONING F-D (Flexible Development)

SITE AREA 125.65 Acres

POWER Exceeds 50 MVA and is redundant via

double ended substations

AVAILABILITY OVERVIEW

TOTAL BUILDING SF 785,910 SF

AVAILABLE SF Building B: 733,936 SF

Building E: 51,974 SF

CLEAR HEIGHT Building B: Varies - 20' to 32'

Building E: 18'

COLUMN SPACING Building B: Varies - 40' x 40' to 60' x 100'

Building E: Varies - 40' x 60' and 50' x 60'

LOADING Cross-dock

CONFIGURATION

DOCK EQUIPMENT Dock bumpers, dock seals, and hydraulic levelers

DOCK DOORS Building B: 65 doors

Building E: 2 doors

DRIVE-IN DOORS Building B: 9 doors

Building E: 2 doors

BUILDING DIMENSIONS Building B: Depth: 550'-560'

Width: 1,220'-1,320'

Building E: Depth: 143'

Width: 364'

TRUCK COURT DEPTH ±135'-400'

CAR PARKING ±565 spaces

TRAILER PARKING ±179 spaces

CONSTRUCTION OVERVIEW

CONSTRUCTION Steel framed with concrete block walls; exterior

walls a combination of painted concrete block; concrete panels, vertical metal panel siding and

brick veneer

ROOF TYPE TPO

ROOF YEAR INSTALLED Building B: Installed 2022/2023

Building E: Installed 2019

ROOF WARRANTY Building B: Warranty to 2043

Building E: Warranty to 2039

FIRE PROTECTION Wet System

INTERIOR LIGHTING T-5 & LED

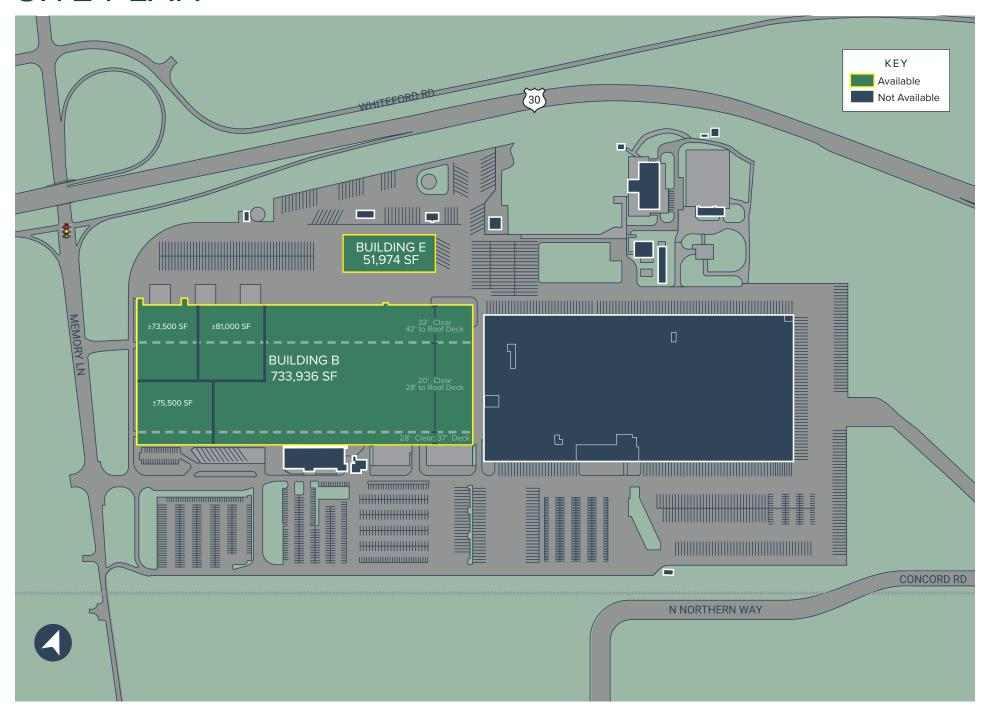
HVAC Roof mounted and ceiling hung gas-fired

furnaces, exhaust vents located throughout; office

areas have roof mounted HVAC units



SITE PLAN



LABOR AVAILABILITY

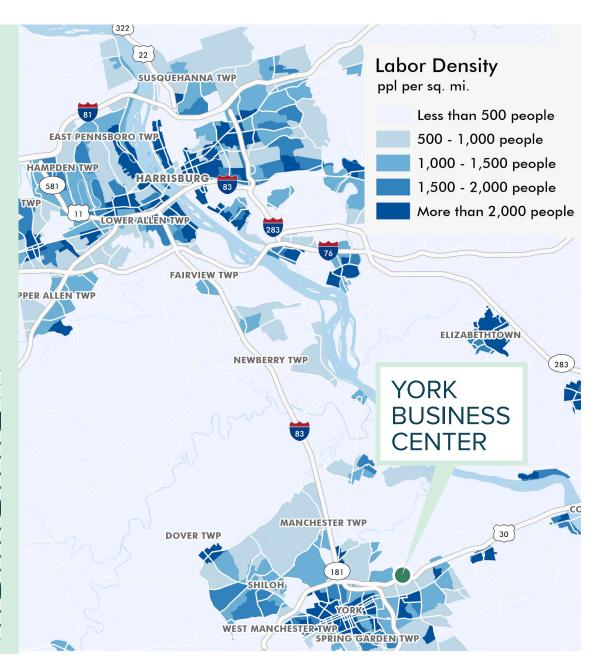
DIFFERENTIATING LABOR ABUNDANCE AND AFFORDABILITY

In comparison to eight locations along the I-78/I-81 PA Corridor from Hamburg through Greencastle with big box projects recently completed or under construction, York Business Center's York location ranks #1 in terms of:

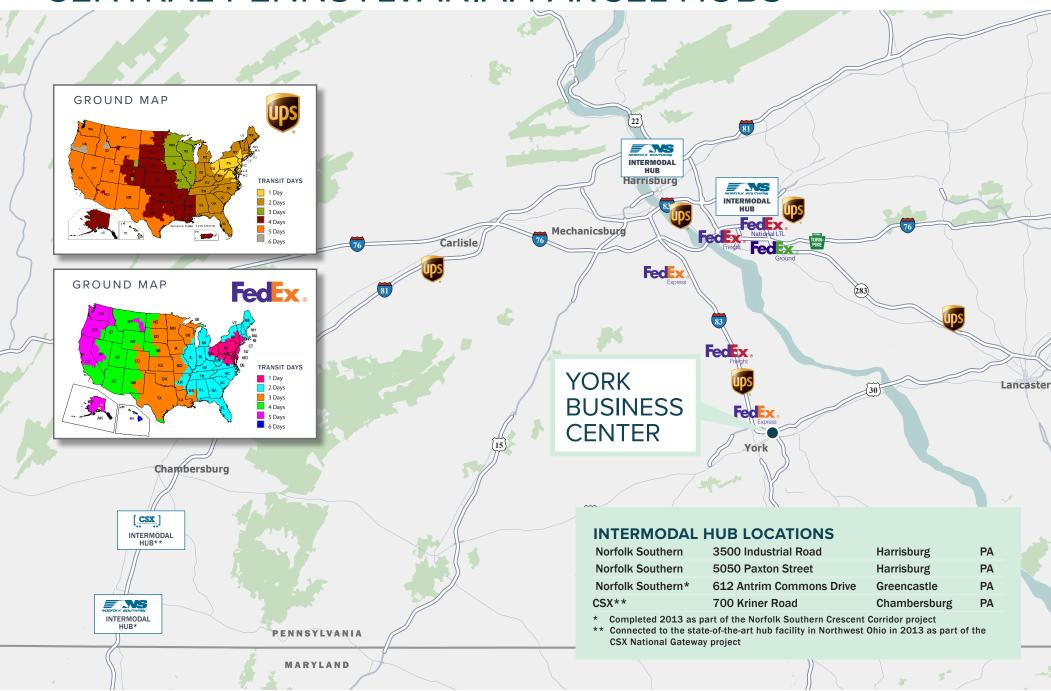
- Population within 30-minute drive (440,232)
- Labor Force within 30-minute drive (236,078)
- Existing Employees in Transportation/Warehouse/ Manufacturing Sectors (48,679)
- Available Laborers (13,938)
- Lowest Hourly Wages for Packers/Packagers and Stock & Material Movers (\$11.80/HR | \$13.97/HR)

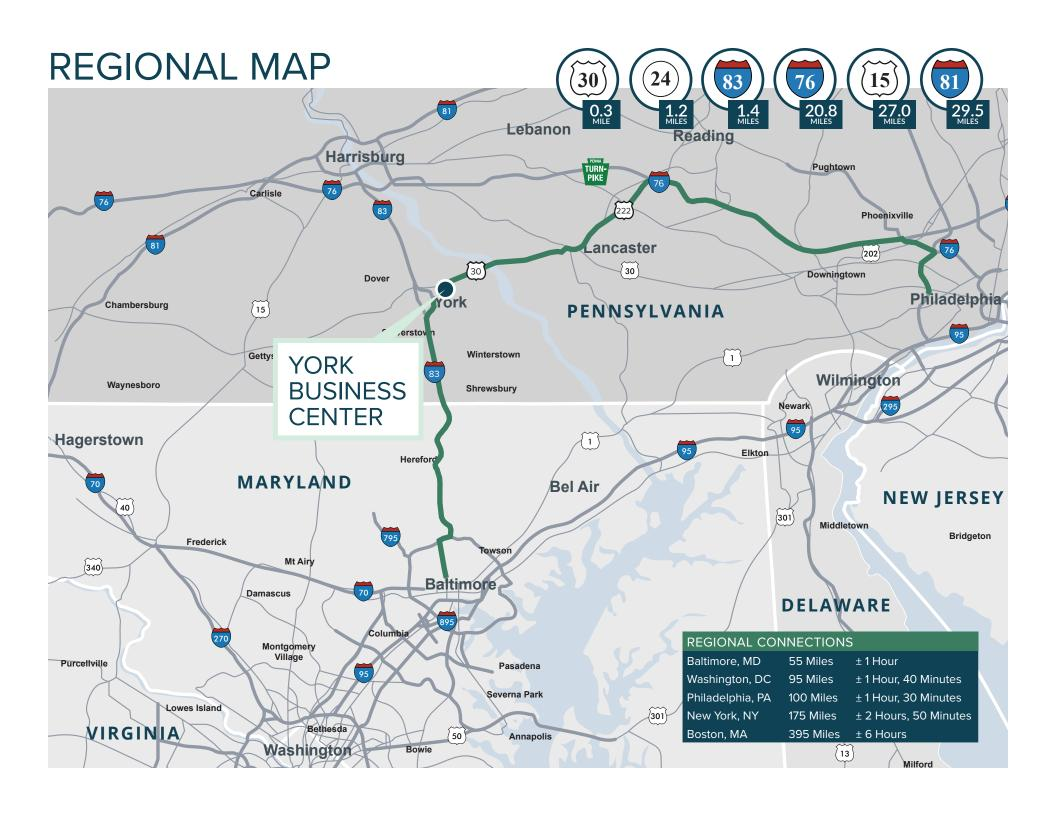
YORK LABOR STATISTICS

LOCATION	York
COUNTY	York
SUBMARKET	Central PA
30-MINUTE DRIVE-TIME	
POPULATION	440,232
LABOR FORCE	236,078
EMPLOYED WORK FORCE	222,140
TRANS/WHSE/MFG EMPLOYEES	48,679
AVAILABLE WORK FORCE	13,938
15-MINUTE DRIVE-TIME	
POPULATION	128,744
LABOR FORCE	67,313
EMPLOYED WAREHOUSE WORK FORCE	62,604
TRANS/WHSE/MFG EMPLOYEES	14,606
AVAILABLE WORK FORCE	4,708
AVERAGE HOURLY WAGES (BY COUNTY)	
PACKERS & PACKAGERS (HAND)	\$11.80
STOCK & MATERIAL MOVERS	\$13.97
TRAILER TRUCK DRIVERS	\$22.41



CENTRAL PENNSYLVANIA: PARCEL HUBS





CONTACT US:

BART D. ANDERSON Executive Vice President T +1 717 540 2706 bart.anderson@cbre.com

MICHAEL HESS Executive Vice President T +1 717 540 2705 michael.hess@cbre.com

PATRICK LAFFERTY Senior Vice President T +1 717 540 2704 patrick.lafferty@cbre.com

CBRE, INC. 5 Capital Drive, Suite 201 Harrisburg, PA 17110 T +1 717 540 2700 www.cbre.com

INSTITUTIONAL OWNERSHIP:



www.endurance-re.com

Endurance Real Estate Group is a diversified regional real estate company, that focuses upon the creation, development, and management of quality industrial real estate projects in the Mid-Atlantic States for both our tenants and investors. Since its formation, Endurance has acquired and developed over \$1.3 billion of assets totaling almost 21 million square feet and sold 11.8 million square feet with a combined value of \$978 million. Endurance currently owns and operates a portfolio totaling over 5.1 million square feet consisting of 53 buildings. Endurance is currently developing over 2.6 million square feet of distribution buildings in several projects in varying building sizes from 60,000 square feet up to 1,006,500 as well as entitling several other projects totaling 1.1 million square feet.



© 2023 CBRE, Inc. All rights reserved. This information has been obtained from sources believed reliable, but has not been verified for accuracy or completeness. You should conduct a careful, independent investigation of the property and verify all information. Any reliance on this information is solely at your own risk. CBRE and the CBRE logo are service marks of CBRE, Inc. All other marks displayed on this document are the property of their respective owners, and the use of such logos does not imply any affiliation with or endorsement of CBRE. Photos herein are the property of their respective owners. Use of these images without the express written consent of the owner is prohibited.

