

The Oil & Gas Industry's Most Trusted Source for: TANKS & SURFACE EQUIPMENT

visit us online at www.longindustries.us



Welcome to LONG INDUSTRIES

LONG INDUSTRIES

Long Industries is one of the Nation's leading providers of storage tanks and surface equipment to the Oil & Gas Industry. Manufactured within our state of the art facilities, Long Industries tanks and surface equipment are built adhering to strict guidelines for craftsmanship, code and client specification offering our customers products of unsurpassed quality. By offering our clients high quality products and excellent service, we have consistently set the standard as the premier supplier to the Oil & Gas Industry.



ABOUT LONG INDUSTRIES

Based in Fairfield TX, Long Industries operates from one of the most extensive and state of the art facilities of its kind. We utilize the latest technologies and processes to manufacture and deliver products to the Nation's Oil & Gas market. Many of Long Industries management team and key personnel are from the ranks of Oil & Gas companies, which gives us a better understanding into their needs and keen insight into the challenges of today's Oil & Gas business. Known for their quality and timely service, Long Industries provides a comprehensive range of tanks and surface equipment for a variety of Oil & Gas applications virtually from the well head to the refinery.

CORE PRODUCTS

- API 12F Tanks
- API 650 Tanks
- Stainless Steel Tanks
- ☐ Vertical Heater Treaters (Code & Non code)
- Vertical Separators (2-3 Phase)
- ☐ Horizontal Separators (2-3 Phase)
- □ Free Water Knockouts
- Vapor Recovery Towers
- ☐ Peripheral Equipment (Catwalks, stairs, ladders, Grade bands, Concrete base pads, crossovers)



PEOPLE

Employee talent is the cornerstone to our success and this is highly cultivated within our company. We strive to create an atmosphere where every employee contributes to the overall success of each project. Long Industries' management team possesses an extensive depth of experience and industry knowledge, with many of our managers having held key positions within both E&P as well as mid-stream companies. This gives Long Industries a broader perspective within the industry allowing us to better serve our clients' needs.

QUALITY

Long Industries' most important gauge to quality assurance is customer satisfaction. Within our rigorous Quality Assurance Program, our standards are very high throughout all critical stages such as welding and fabrication, code adherence, external painting, internal coating and the safe delivery of undamaged products. Long Industries strives to consistently set itself apart as the premier supplier of quality products to the Oil & Gas Industry.

ACCREDITATIONS













OPERATION LOCATIONS

Long Industries maintains numerous strategic locations to best serve its customer's needs. Within this extensive network which includes an over 100 acre footprint and over 250,000 sq ft under roof of state of the art facilities, the Long Industries team positions itself as the premier provider of tanks and vessels to the Oil & Gas Industry.

OUR FACILITIES

□ BUFFALO FACILITY

Corporate Headquarters 105 FCR 413 Buffalo, TX 75831 903-389-3263

□ CARLSBAD FACILITY

10662 N. Hwy 87 Carlsbad, TX 76934 325-939-9900

□ TEAGUE FACILITY

120 FCR 877 Teague, TX 75860 254-739-5433



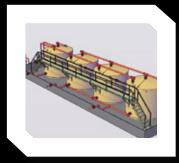
TANKS

Long Industries is the unsurpassed leader in providing storage tanks to the Oil & Gas Industry. Our experienced team works seamlessly with our clients and their respective drilling programs and construction schedules to insure that their needs are met with the highest level of supply chain reliability possible. We work hand in hand with our clients engineering and design teams to offer a wide variety of options including:

TYPES, CODES & SERVICES

- Shop fabricated
- Flat bottom
- Cone bottom
- Vertical/Horizontal
- Round rectangle
- On legs/skids or saddles
- Carbon/Stainless
- API 650
- API 620
- □ API 12F
- □ UL-142
- AWWA
- ASME
- On staff P.E

- Process design
- Field installation/off loading
- Maintenance
- Repair/retrofits
- Fiberglass Tanks
 Long Industries offers our customers high quality fiberglass tanks in a full range of sizes.



□ API 12F TANKS

Standard capacities range from 100-1,000 barrels with custom sizes and configurations available. Tanks are manufactured with strict A-36, 3-16" and 1/4" steel having both interior and exterior welds, meeting API specifications and passing pressure testing. Additionally our exterior and interior coatings are subjected to thorough quality assurance to insure client standards are met.

□ API - 650 TANKS

We offer customers unsurpassed excellence in the design, fabrication and field installation of custom storage tanks. We provide a full range of options including tank size and shape designs, nozzle orientation, load and discharge configurations, lifting lugs, corrosion liners and virtually any option that clients may specify. Long Industries maintains one of the most extensive customer bases within the Oil & Gas Industry, allowing us the ability to work in conjunction with our client's various engineering departments to meet a wide variety of standards and specifications.

☐ STAINLESS STEEL TANKS

We are a single source supplier for a full range of special alloy tanks. With our in-house engineering and design department, we meet customers specific requirements from basic to very complex. Thru strict adherence to comprehensive QAQC standards and production methods, we provide our clients special alloy tanks of unsurpassed quality. "choose from pics 5312-5318"

- □ VERTICAL/HORIZONTAL
- □ ROUND/RECTANGLE
- □ ON LEGS/SKIDS OR SADDLES

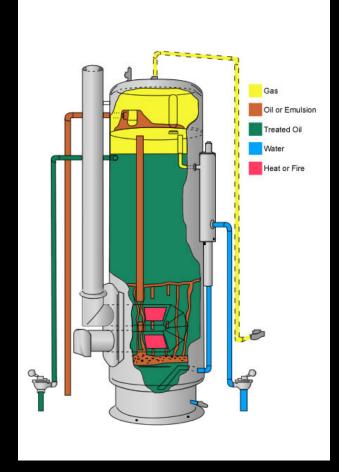



VERTICAL EMULSION TREATERS

In addition to API tanks, Long Industries also offers vertical heater treaters in a variety of sizes to meet client specification. Our treaters are known for their quality and functionality. Additionally we offer these units skid mounted or with concrete pads as an option.

STANDARD SIZES/OPTIONS

- Vertical 4' x 20' Code& Non-Code − 75PSI, 125PSI
- Vertical 6' x 20' − Code & Non-Code − 75PSI, 125PSI
- Vertical 8' x 20' − Code & Non-Code − 75PSI, 125PSI
- ☐ Base units include standard trim kits, ladder, concrete base pads.





SEPARATORS

Long Industries offers a wide range of separators which fit many oil & gas applications. We offer both code and non-code equipment. Base units include a commercial blast and exterior DTM paint. External paint options and interior coating are available upon request.

STANDARD SIZES/OPTIONS

- □ Vertical Separator 24" x 10'– (2 or 3 phase)- 25 to 250PSI
- Vertical Separator 30" x 10'
 (2 or 3 phase) 25 to 250PSI
- Vertical Separator 36" x 10'– (2 or 3 phase) 25 to 250PSI
- Vertical Separator 48" x 10'
 (2 or 3 phase) 25 to 250PSI
- Vertical Separator 60" x 10'– (2 or 3 phase) 25 to 250PSI
- Vertical Separator 72" x 10'– (2 or 3 phase) 25 to 250PSI
- □ Vertical Separator 96 x 10'
 (2 or 3 phase) 25 to 250PSI
- Vertical Separator 120"x 10'– (2 or 3 phase) 25 to 250PSI

- ☐ Horizontal Separator 24" x 10'– (2 or 3 phase)- 25 to 250PSI
- ☐ Horizontal Separator 30" x 10'– (2 or 3 phase) 25 to 250PSI
- ☐ Horizontal Separator 36 x 10'– (2 or 3 phase) 25 to 250PSI
- Horizontal Separator 48" x 10'– (2 or 3 phase) 25 to 250PSI
- Horizontal Separator 60" x 10'
 (2 or 3 phase) 25 to 250PSI
- ☐ Horizontal Separator 72" x 10– (2 or 3 phase) 25 to 250PSI
- ☐ Horizontal Separator 96" x 10'
 (2 or 3 phase) 25 to 250PSI
- □ Horizontal Separator 120" x 10'
 (2 or 3 phase) 25 to 250 PSI

- ☐ Horizontal Separator 24" x 20'– (2 or 3 phase)- 25 to 250PSI
- ☐ Horizontal Separator 30" x 20'– (2 or 3 phase) 25 to 250PSI
- Horizontal Separator − 36 x 20'− (2 or 3 phase) − 25 to 250PSI
- ☐ Horizontal Separator 48" x 20'
 (2 or 3 phase) 25 to 250PSI
- Horizontal Separator 60" x 20'– (2 or 3 phase) 25 to 250PSI
- ☐ Horizontal Separator 72" x 20– (2 or 3 phase) 25 to 250PSI
- ☐ Horizontal Separator 96" x 20'
 (2 or 3 phase) 25 to 250PSI
- ☐ Horizontal Separator 120" x 20'– (2 or 3 phase) 25 to 250PSI




FREE WATER KNOCKOUTS

Long Industries offers the following standard sizing options for free water knock out vessels. Additionally, sizes outside of these ranges can be fabricated as per client specification.

- FWKO 24" x 10'- (2 or 3 phase)- 25 to 250PSI
- □ FWKO 30" x 10' (2 or 3 phase) 25 to 250PSI
- □ FWKO 36 x 10′ (2 or 3 phase) 25 to 250PSI
- □ FWKO 48" x 10' (2 or 3 phase) 25 to 250PSI
- FWKO 60" x 10' (2 or 3 phase) 25 to 250PSI
- □ FWKO 72" x 10 (2 or 3 phase) 25 to 250PSI
- FWKO 96" x 10' (2 or 3 phase) 25 to 250PSI
- FWKO 120" x 10'- (2 or 3 phase) 25 to 250 PSI

- FWKO 24" x 20'- (2 or 3 phase)- 25 to 250PSI
- FWKO 30" x 20' (2 or 3 phase) 25 to 250PSI
- FWKO 36 x 20′ (2 or 3 phase) 25 to 250PSI
- FWKO 48" x 20' (2 or 3 phase) 25 to 250PSI
- FWKO 60" x 20' (2 or 3 phase) 25 to 250PSI
- FWKO 72" x 20 (2 or 3 phase) 25 to 250PSI
- FWKO 96" x 20' (2 or 3 phase) 25 to 250PSI
- FWKO 120" x 20' (2 or 3 phase) 25 to 250PSI



VAPOR RECOVERY TOWERS

Long Industries offers Vapor Recovery Towers in a full range of sizes as per client specifications.




PERIPHERAL EQUIPMENT

In addition to tanks and surface equipment, Long Industries offers periphial equipment necessary to wellsite development such as

- Catwalks
- Ladders
- Stairs
- Gradebands
- Walk-overs
- Concrete base pads
- Polyurea modular tank pads





PAINT & COATINGS

Long Industries understands the importance of paint and coatings to maximize the lifetime of its steel products and this is a critical part of our overall process. We offer a wide range of both internal and external coatings options with an emphasis on quality assurance to meet any client specification.



LOGISTICS & TRUCKING

Long Industries trucking and logistics division consists of an extensive fleet of knuckle boom equipped trucks which allow us to make on-time deliveries to meet our customers' needs. We are extremely sensitive to the protection of our clients assets in transit and the importance of on-time deliveries within each respective construction schedule. We utilize a detailed scheduling process and clear communication with our clients which allows us to meet our customers goals. We also place a very high value on proven experience within our logistics personnel and we strive to employ only the most experienced and qualified people within our logistics team. This broad base of knowledge and experience sets us apart from our competition and allows us to offer our customers a higher level of service in terms of scheduling, safety and overall on-site productivity.

TANK DIAMETER VOLUME CHART

	CHAPTER STATE		THE STATE OF THE S	NEW YORK OF THE PARTY OF THE PA			The state of the state of		
Fluid Depth	8′	9′6″	10′	11′	12′	12'6"	14′	20′	21′7″
1/16"	0.046	0.065	0.072	0.087	0.104	0.114	0.142	0.291	0.338
1/8″	0.093	0.131	0.145	0.175	0.209	0.228	0.284	0.591	0.677
3/16"	0.139	0.196	0.217	0.263	0.313	0.342	0.427	0.872	1.015
1/4"	0.185	0.261	0.290	0.350	0.418	0.456	0.569	1.162	1.354
5/16"	0.231	0.327	0.362	0.438	0.522	0.570	0.711	1.453	1.692
3/8"	0.278	0.392	0.454	0.526	0.625	0.684	0.853	1.743	2.030
7/16"	0.324	0.457	0.507	0.613	0.731	0.798	0.995	2.034	2.369
1/2"	0.370	0.522	0.579	0.702	0.815	0.912	1.138	2.324	2.707
9/16"	0.417	0.588	0.652	0.785	0.940	1.026	1.280	2.615	3.046
5/8"	0.463	0.653	0.724	0.875	1.044	1.140	1.422	2.905	3.384
11/16"	0.509	0.718	0.746	0.964	1.148	1.254	1.564	3.156	3.722
3/4"	0.566	0.784	0.869	1.051	1.253	1.368	1.706	3.486	4.061
13/16"	0.602	0.849	0.941	1.138	1.357	1.482	1.849	3.777	4.399
7/8"	0.648	0.914	1.014	1.226	1.462	1.596	1.991	4.067	4.738
15/16"	0.695	0.980	1.086	1.314	1.566	1.710	2.133	4.358	5.076
1"	0.740	1.045	1.158	1.402	1.670	1.825	2.274	4.648	5.414
2"	1.480	2.090	2.317	2.805	3.340	3.650	4.549	9.296	10.829
3"	2.221	3.135	3.475	4.207	5.009	5.475	6.824	13.944	16.243
4"	2.961	4.180	4.614	5.610	6.679	7.300	9.098	18.592	21.658
5"	3.701	5.226	5.792	7.012	8.349	9.125	11.313	23.241	27.072
6"	4.441	6.271	6.950	8.414	10.019	10.950	13.644	27.889	32.486
7"	5.181	7.316	8.105	9.817	11.589	12.775	15.922	32.537	37.901
8″	5.922	8.361	9.267	11.219	13.358	14.600	17.196	37.185	43.315
9″	6.662	9.406	10.426	12.622	15.028	16.425	20.471	41.833	48.730
10"	7.402	10.451	11.584	14.024	16.698	18.250	22.745	46.481	54.144
11"	8.142	11.496	12.742	15.426	18.368	20.075	25.020	51.129	59.558
1'	8.882	12.541	13.901	16.829	20.038	21.910	27.294	55.777	64.973
2′	17.765	25.083	27.801	33.659	40.075	43.820	54.588	111.554	129.946
3′	26.847	37.624	41.702	50.488	60.113	65.730	81.882	167.331	194.920
4′	35.53	50.166	55.602	67.317	80.151	87.640	109.176	223.108	259.893
5′	44.412	62.707	69.503	84.147	100.188	109.550	136.470	278.885	324.866
6′	53.294	75.248	83.403	100.976	120.226	131.460	163.764	334.661	369.839
7′	62.177	87.790	97.304	117.805	140.264	153.370	191.058	390.438	454.812
8′	71.059	100.331	111.204	134.634	160.302	175.280	218.352	446.215	519.786
9′	79.942	112.873	125.105	151.646	180.339	197.190	245.646	501.992	584.759
10′	88.824	125.414	139.005	168.293	200.337	219.100	272.940	557.769	649.732
11′	97.706	137.955	152.906	185.122	220.415	241.010	300.234	613.546	714.705
12′	106.589	150.497	166.806	201.952	240.452	262.920	327.528	669.323	779.678
13′	115.471	163.038	180.706	218.781	260.490	284.830	354.822	725.100	844.652
14′	124.354	175.580	194.607	235.610	280.528	304.740	382.116	780.887	909.625
15′	133.236	184.121	208.508	252.440	300.565	328.650	409.410	836.654	914.598
16′	142.118	200.622	222.408	263.263	320.603	350.560	436.704	892.430	1039.571
17′	151.001	213.204	236.309	286.098	340.641	372.470	463.998	948.207	1104.544
18′	159.383	225.745	250.209	302.927	360.679	394.380	491.292	1003.984	1169.518
19′	165.766	238.287	264.110	319.757	380.716	416.290	518.586	1059.761	1234.491
20′	177.648	250.828	278.010	336.586	400.754	438.200	545.880	1115.538	1299.464
21′	186.530	263.369	291.911	353.415	420.792	460.110	573.174	1171.315	
22′	195.413	275.911	305.811	370.245	440.829	482.020	600.463	1227.092	
23′	204.295	288.452	319.712	387.074	460.867	503.930	627.782	1282.869	1494.384
24′	213.178	300.994	333.612	403.903	480.905	525.840	655.056	1338.646	1559.357