

Sequencing Data Quality Control Report9 Bacteria Whole Genome Sequencing Samples

Report Date: 2021-09-06

1. Data Production

After sequencing, the raw reads were filtered. Data filtering includes removing adapter sequences, contamination and low-quality reads from raw reads. Table 1-1 shows statistical results of data production.

Table 1-1 Reads statistics results

Sample	Library	Raw Reads	Clean Reads	Raw Base(G)	Clean Base(G)	Effecti ve Rate(Error Rate(%)	Q20 (%)	Q3 0 (%)	GC Conten t (%)
13	FDSW210261158-1r	4,921,502	4,896,657	1.48	1.47	99.50	0.03	97.94	94.02	60.11
15	FDSW210261160-1r	5,228,125	5,216,705	1.57	1.57	99.78	0.03	97.89	93.98	60.30
16	FDSW210261161-1r	6,131,842	6,092,034	1.84	1.83	99.35	0.03	97.91	94.19	61.25
17	FDSW210261162-2r	5,167,511	5,161,460	1.55	1.55	99.88	0.03	97.15	92.11	57.75
18	FDSW210261163-1r	5,322,857	5,311,215	1.60	1.59	99.78	0.03	97.55	93.16	58.64

19	FDSW210261164-1r	6,282,151	6,262,110	1.88	1.88	99.68	0.03	97.69	93.74	61.38
20	FDSW210261165-1r	4,684,275	4,676,729	1.41	1.40	99.84	0.03	97.87	93.88	54.91
21	FDSW210261166-1r	4,104,465	4,084,541	1.23	1.23	99.51	0.03	97.81	93.95	60.50
22	FDSW210261167-1r	5,030,541	5,016,411	1.51	1.50	99.72	0.03	97.78	93.82	60.07

2. Data Format

The original image data is transferred into sequence data via base calling, which is defined as data or reads and saved as FASTQ file. Those FASTQ files are the original data provided for users, and they include the detailed read sequences and the read quality information. In each FASTQ file, every read is described by four lines, listed as follows:

@HWI-ST1276:71:C1162ACXX:1:1101:1208:2458 1:N:0:CGATGT NAAGAACACGTTCGGTCACCTCAGCACACTTGTGAATGTCATGGGATCCAT

+

#55???BBBBB?BA@DEEFFCFFHHFFCFFHHHHHHHHHFAE0ECFFD/AEHH

- Line 1 begins with a '@' character and is followed by a sequence identifier.
- · Line 2 is the sequence letters.
- · Line 3 is quality score identifier line, consisting only of a '+' character.
- Line 4 encodes the quality values for the sequence in Line 2, and must contain the same number of symbols as letters in the sequence.

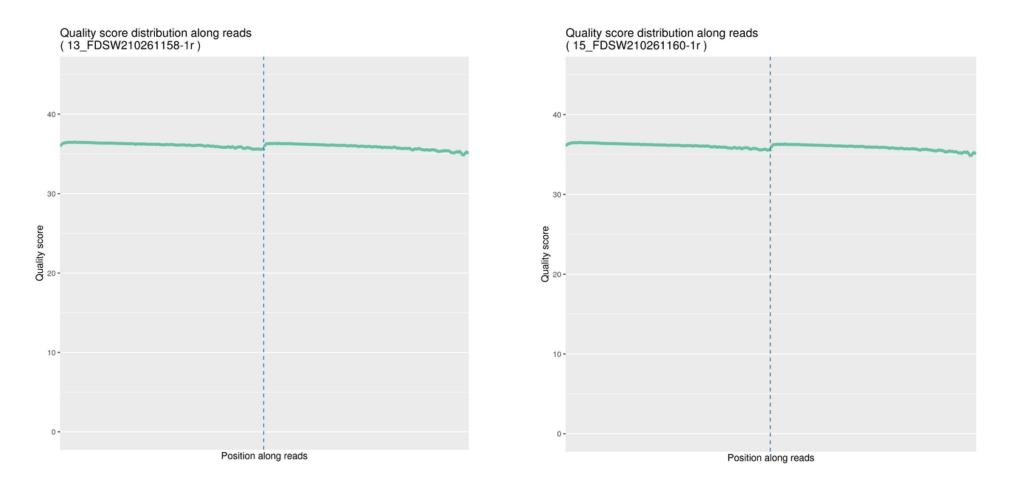
Illumina Sequence identifier details:

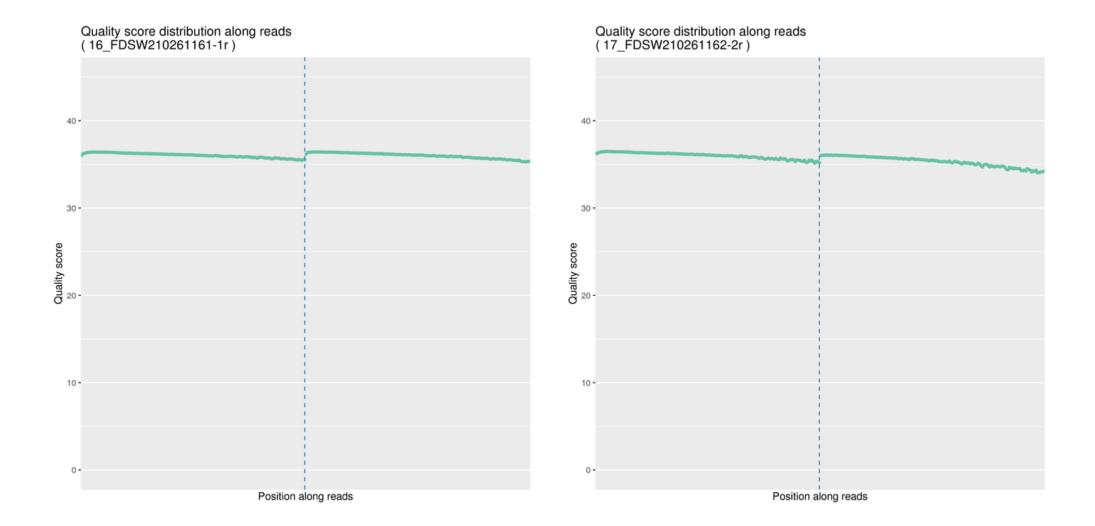
Identifier	Meaning					
HWI-ST1276	Instrument – unique identifier of the sequencer					
71	run number – Run number on instrument					
C1162ACXX	FlowCell ID – ID of flowcell					
1	LaneNumber – positive integer					
110	TileNumber – positive integer					

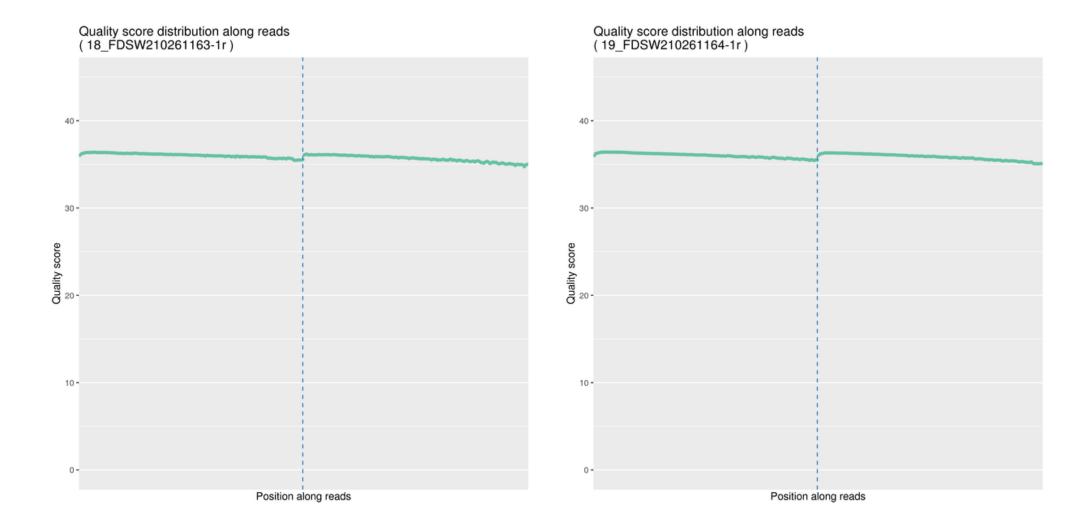
120	X – x coordinate of the spot. Integer which can be negative
245	Y-y coordinate of the spot. Integer which can be negative
1	ReadNumber - 1 for single reads; 1 or 2 for paired ends
N	whether it is filtered - NB: Y if the read is filtered out, not in the delivered fastq file, N otherwise
0	control number - 0 when none of the control bits are on, otherwise it is an even number
CGATGT	Illumina index sequences

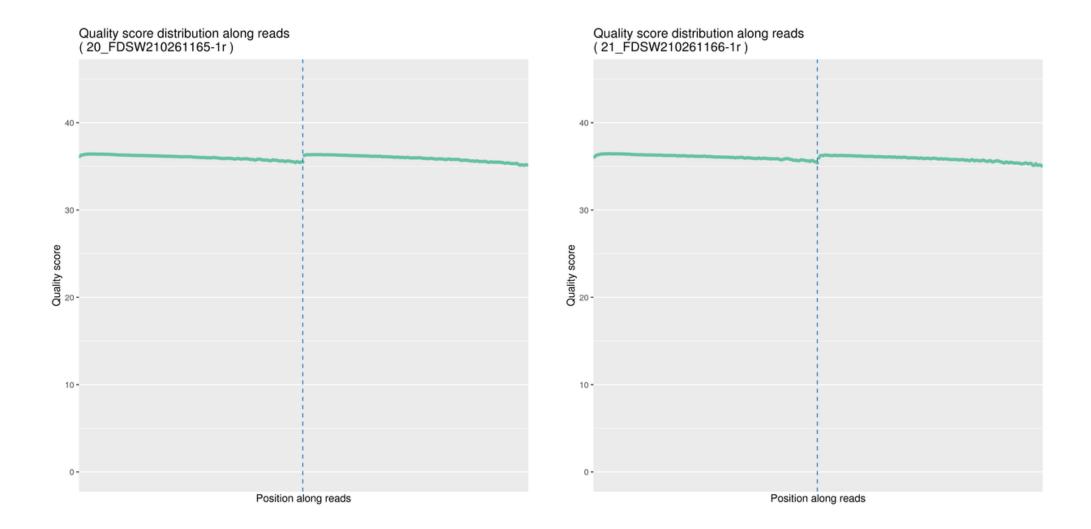
3. Data Quality Control

The distributions of quality score along reads in data filtering are shown in figures below:









Quality score distribution along reads (22_FDSW210261167-1r)

