
Count the Descendants

In today's Old Testament story, God tells Abram that he'll have sooooooo many descendants. Look around your worship space and count the number of descendants of Abram there are in the room. Draw a stick figure in the space below for each descendant you can count.



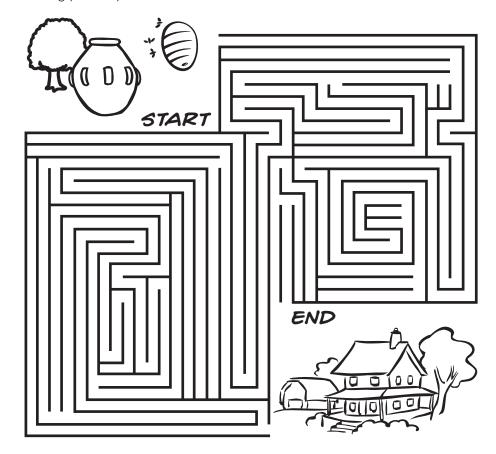




- Today is the **ninth** Sunday after Pentecost.
- During Pentecost, we remember that God makes and keeps amazing promises.
- We also remember to let our faith shine bright like a star.

Honey, Please!

These farmers invited guests over for dinner. They are serving biscuits, but are out of honey. Can you make sure they get the jar of honey they need by finding your way back to the farmer's house?



Complete the crossword puzzle to fill in the blanks of today's memory verse.



"		au.
	3 across	- -

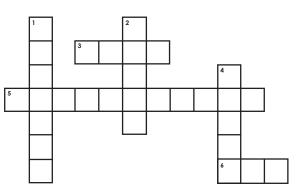
at the _____ and

6 across

_____ the _____ —if indeed you 2 down

can ______ them. So shall your _____ be."

-_____ 15:5



ACROSS

- 3. To view or see
- 5. Those who come after you
- 6. The space that is filled with stars, moons, and planets

DOWN

- 1. The first book of the Bible
- 2. What we do when we are adding up numbers
- Burning balls of fire in the sky.
 Teachers draw them on your test when you get an answer right

God told Abram that he would have as many descendants as there are stars in the sky. Do you know what descendants means? It means "those who come after."

Your name:



So the word descendant could includes children, grandchildren, great grandchildren, etc. Try to figure out who are descendants in your family:

Your grandma's or grandpa's name:

Their son or daughter's name: _____

See? You're a descendant!

Spark: Activate Faith Bulletin copyright © 2015 Sparkhouse. All rights reserved. May be reproduced for local use provided every copy carries this notice.

PENTECOST 9

Draw a Star Oh So Bright

In today's Old Testament story, God tells Abram that he will have as many descendants as there are stars in the sky. Learn how to draw an eight-pointed star by following the steps below, one at a time. Practice drawing them in the space below.

