Selected Findings From the A Healthy Lynnfield Coalition Member Survey

Winter 2020

PRESENTED TO:

THE A HEALTHY LYNNFIELD (AHL) COALITION

PRESENTED BY:

SOCIAL SCIENCE RESEARCH AND EVALUATION, INC.
21-C CAMBRIDGE STREET
BURLINGTON, MA 01803
781-270-6613

Background and Methods

BACKGROUND

Coalition member survey conducted by Social Science Research and Evaluation, Inc. (SSRE) in the winter of 2020 with members of The Lynnfield Substance Abuse Prevention Coalition, known as A Health Lynnfield (AHL).

OBJECTIVE

To identify areas of strength and potential improvement by assessing AHL members' participation in coalition efforts, their prevention knowledge, skills, and attitudes, their satisfaction with the coalition, and changes they expect to see in their coalition and community as a result of coalition efforts.

METHODS

The 90-item survey instrument was designed using well-established (valid and reliable) measures from the community partnership literature. The survey was administered online between January 14, 2020 and February 5, 2020.

The initial email invitation and two subsequent reminders to non-respondents assured members that participation was voluntary, their responses were anonymous and confidential, and that results would only be reported in aggregate.

Individuals who ever came to at least one AHL coalition meeting were considered affiliated with AHL and eligible for participation in the survey. The survey link was emailed to 74 individuals.

Survey Respondents

RESPONSE RATE

A total of 33 of the potential 74 respondents (45%) replied to the survey. Among individuals who attended at least one coalition meeting or event in the four months prior to the survey, the response rate was 73% (22 of 30).

RESIDENCY

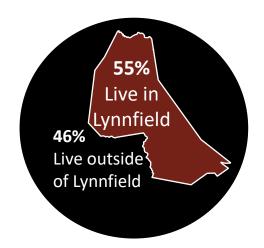
Over half of the respondents (55%, 18 of 33) reported that they live in Lynnfield.

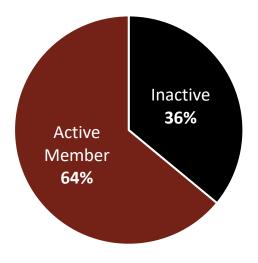
COALITION MEMBER TENURE

Most respondents (31%, 10 of 32) joined the coalition when it formed in May 2017 and had been a member for at least one year (56%, 18 of 32).

COALITION MEMBER STATUS

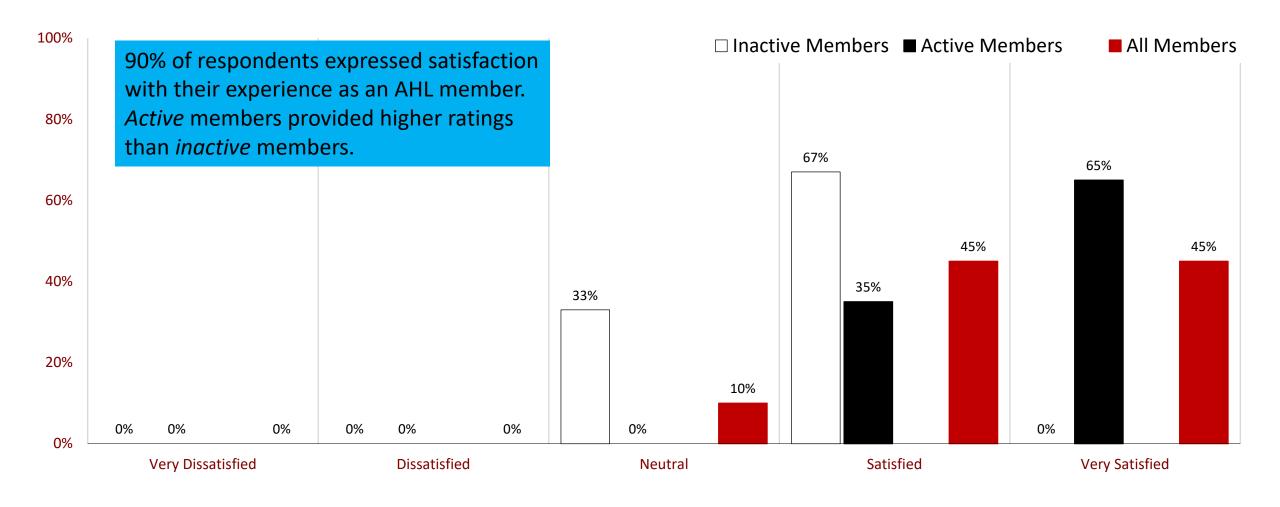
Most respondents (64%, 21 of 33) consider themselves an active member of the coalition (e.g., participate in meetings, know what is going on, devote time to the coalition).







Overall Satisfaction with Experience as AHL Member





Coalition Member Survey Scale Scores by Strategic Area

Membership

Good group cohesion and relationships across members: 4.13

Members are included in decision making and are celebrated: 3.85

The correct members are present and actively engaged: 3.68

Member roles are well-defined: 3.64

Youth are engaged and involved: 3.37

Coalition is diverse and representative: 3.03

Organization and Processes

Communication with members is timely and effective: 4.29

Coalition meetings are convenient and accessible: 4.19

Coalition has clear and relevant mission and goals: 4.13

The coalition has an effective structure, functions well, and has clear processes: 4.03

Capacities

Sustainability and Funding: 4.20

Strategic Planning: 4.06

Evaluation: 4.03

Implementation: 3.95

Assessment: 3.89

Capacity-Building: 3.75

Cultural Competence and Disparities: 3.61

Leadership

Coalition has knowledgeable, effective, and task-oriented leadership: 4.27

Connection to Community

Good collaboration and sharing with other organizations in the region: 4.23

Knowledgeable of, communicate with, and engage Lynnfield community: 4.10

Impacts and Outcomes

To be measured in future

Funding and Sustainability

To be measured in future

Box Color Legend

Green: High (4.00 or above) Blue: Middle (3.50 to 3.99) Red: Low (3.49 or below)



Strengths

Individual questions in the survey measuring LEADERSHIP, COALITION STRUCTURE AND FUNCTIONING, and CONNECTIONS TO THE COMMUNITY clustered at the higher end of the rating scale.

Aspect	Category	Rating
AHL leadership effectively leverages resources for initiatives and sustainability	Leadership	4.55
AHL meetings are held in central, accessible, and comfortable places	Organization and Processes	4.52
AHL successes are celebrated	Organization and Processes	4.50
AHL has strong support from local government and municipal leaders	Capacities	4.50
AHL leadership helps build positive relationships with community partners	Leadership	4.43
AHL is knowledgeable about other similar organizations in the region	Connection to Community	4.43
AHL meetings are scheduled and advertised with sufficient lead time	Organization and Processes	4.41
AHL members feel welcome at coalition meetings and events	Membership	4.41
AHL keeps abreast of issues affecting the community	Connection to Community	4.41
AHL's mission and goals are relevant to the desired direction of the organization	Organization and Processes	4.38



Opportunity Targets

Individual questions in the survey measuring YOUTH ENGAGEMENT, DIVERSITY, and MEMBER PARTICIPATION clustered at the lower end of the rating scale and may provide opportunities for enhancement.

Aspect	Category	Rating
AHL actively engages youth	Membership	3.57
AHL has about the right number of active members who participate regularly	Membership	3.52
AHL members actively participate in making decisions	Membership	3.48
Community residents are aware of AHL's mission and goals	Organization and Processes	3.36
AHL members' roles and responsibilities are well-defined	Membership	3.35
AHL prevention activities reflect the diversity of the community	Capacities	3.33
AHL membership reflects the diversity of the community	Membership	3.26
AHL makes a conscious effort to develop new leaders	Capacities	3.25
Youth are involved in decision making	Membership	2.82
AHL would benefit from having more members [reverse score]	Membership	2.52
AHL needs more representation from youth [reverse score]	Membership	2.00



Open-Ended Recommendations for Improving AHL

MORE YOUTH INVOLVEMENT (4 COMMENTS)

- More youth involvement.
- Would like more youth involvement at the leadership level.

ADJUST MEETING TIMES (4 COMMENTS)

- Have meetings at a time that more people could attend.
- The timing of the meetings make it difficult for me to attend.
- Evening meetings.

MORE SUBCOMMITTEE WORK (3 COMMENTS)

- Create sub-committees to work on various programs/programming, events, and educational initiatives.
- Stronger sub-committees, too many people at each meeting slows the process.

MORE SCHOOL COMMITMENT (2 COMMENTS)

 I would like to see the school district make a stronger commitment to A Healthy Lynnfield and its focus on youth. I believe in time that will happen as opportunities are continuously offered to our youth and school leaders.

- Involvement with youth groups, youth sports.
- Involve/include more youth in AHL meetings and programs.
- Meeting times are prohibitive to people who work.
 The attendees, then, are heavily town employees.
 Lunderstand it is hard to find a fit for all.
- On alternating months, we should be working within subcommittees on focused projects.

• I'd like to see some more cooperation from the schools. School psychologists, health teachers, the staff who work with kids everyday need to be involved. Just keep spreading the word about what AHL is and does.