





XFRAME 2


....

••••

••••

breathability

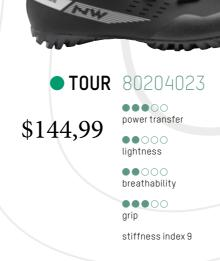
SLWS



•••00

stiffness index 12

grip



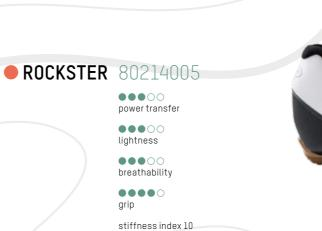












GRAVEL

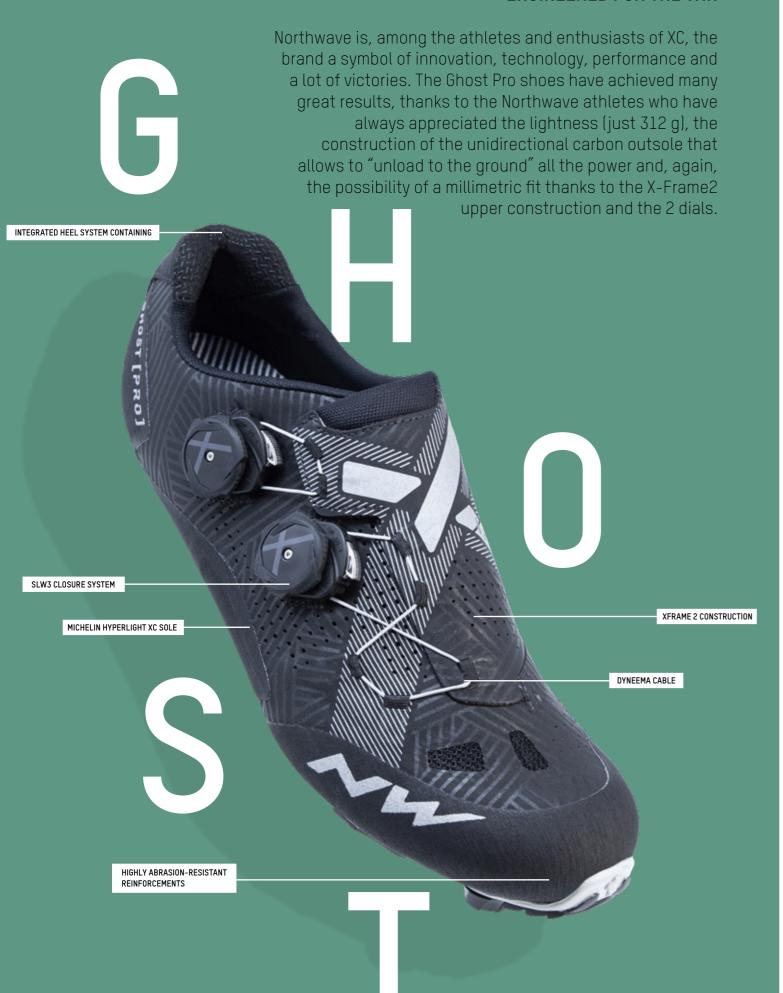


\$219.99

stiffness index 10

\$214,99

ENGINEERED FOR THE WIN



GHOST PRO 80192031

ize	36/48
alf size	39,5 / 45,5
reight	312 g

\$529.99



50 WHITE



10 BLACK



The top of the line model of the NORTHWAVE XC collection is dedicated to professional XC athletes and to those who love racing on track, where every pedal stroke can make the difference and where every downhill requires maximum control

FEATURES:

Hyperlight XC sole made of 100% unidirectional carbon with a stiffness index of 14.0 for top power transfer 28% more abrasion resistant than TPU, the Michelin rubber inserts with dual-layer compound technology provide excellent grip with minimum weight

Made with the patented XFrame 2@ construction, the upper transfers every watt of power while providing the snuggest, even fit with no pressure points.

The double SLW3 dial differentiates the pressure between the top of the instep and the toe for even better adaptability

Highly abrasion-resistant ultrathin reinforcements ensure 360° protection along the entire upper

Integrated heel system containing directional fibre prevents any slipping

 \mbox{Pro} Regular Fit footbed with a stiffened dual density design increases the power transfer









GHOST XCM 2 80202020

size	36/4
half size	39,5 / 45
weight	340

\$334,99

Carbon XC 12 Sole with full-carbon insert in the pedal area and a stiffness index of 12.0. TPU inserts in strategic points ensure high traction and outstanding wear

Made with the patented XFrame 2® construction, the upper transfers every watt of power while providing the snuggest, even fit with no pressure points.

The double SLW3 dial differentiates the pressure between the top of the instep and the toe for even better adaptability

Highly abrasion-resistant ultrathin reinforcements ensure 360° protection along

Integrated heel system containing directional fibre prevents any slipping

Northwave Race footbed with a stiffened dual density design increases the power transfer

TECH: XFRAME 2 SLWS



● REBEL 2 80202021

size	36/48
half size	39,5 / 45,5
weight	317 g

\$264,99

TPU thermowelded reinforcements on the toe and heel for added protection

Double SLW3 dial, the only dial with step-by-step and full release in a single button for optimal pressure distribution

Carbon XC 12 Sole with full-carbon insert in the pedal area and a stiffness index

of 12.0. TPU inserts in strategic points ensure high traction and outstanding wear

Northwave Race footbed provides greater support

SLWS

¬Dÿneema¹





18 BLACK / HONEY



66 FOREST / YELLOW FLUO





92 CAMO BLACK / YELLO W FLUO



51 WHITE / BLACK



87 ANTHRA / RED



10 BLACK

PUSH HARDER, DO IT FURTHER

Different terrains means a shoe able to adapt to every condition.

During the climbing of difficult ascents and on fast and technical descents, typical of a Marathon race, you need a shoe that is extremely performing and that is able to meet the needs of the athlete.

The XCM2, now renewed thanks to the introduction of the double dial, gives the longdistance MTB enthusiasts very high performance, with a wide range of use, the true secret of the Ghost XCM2.

AIM TO THE TOP

The feeling, from the first time you wear the Rebel 2, is of a complete wrapping of the foot. That makes the shoe comfortable and, at the same time, extremely versatile and performing on any type of terrain. The secret is the unibody construction of the upper, developed on the anatomy of the foot with the aim of becoming one only thing with the foot, the shoe and the pedal. You can feel the results since the first rides: the control of the foot during a down the hill rides is excellent and the comfort, even after many hours of use, is amazing.

● RAZER 80192025

size	36/4
half size	39,5 / 45
weight	363



18 BLACK / HONEY



61 BLACK / CAMO



FFATUR

 $\rm XC~10~Sole$ with a stiffness index of 10.0. TPU inserts in strategic points ensure high traction and outstanding wear resistance

The unibody construction matches strategically placed large mesh inserts with ultrathin reinforced materials to deliver unrivalled breathability and targeted stability

The asymmetric lacing removes pressure from the top of the foot for the optimum snug fit $\ensuremath{\,}^{\circ}$

TPU thermowelded reinforcements on the toe and heel for added protection $% \left(1\right) =\left(1\right) \left(1\right) \left$

 $\ensuremath{\mathsf{SLW3}}$ dial plus extra strap: the only dial with step-by-step and full release in a single button

Northwave Race footbed provides greater support

CH: SLWS Oyneema*

\$214,99

12 BLACK / SIENA DYNEEMA CABLE SLW3 CLOSURE SYSTEM ASYMMETRIC LACING NEW MESH INSERTS TPU REINFORCEMENTS

• ORIGIN PLUS 2 80212005

size	36/50
half size	39,5 / 45,5
weight	769 n

\$174,99

FEA

Triple-density Speedlight 3D sole with a stiffness index of 10.0

The upper's seamless unibody construction reduces pressure points.

¬Dÿneema¹

The pores across the entire surface ensure optimal ventilation

TPU thermowelded reinforcements on the toe and heel for added protection

 $\ensuremath{\mathsf{SLW3}}$ dial plus extra strap: the only dial with step-by-step and full release in a single button







04 BLACK / YELLOW FLUO



19 BLACK / ANTHRA

76 ANTHRA / HONEY

ORIGIN PLUS 2 80212006 WIDE .

size	38/48
halfsize	39,5 /45,5
weight	362 g

FEATURES:

Triple-density Speedlight 3D sole with a stiffness index of 10.0

The upper's seamless unibody construction reduces pressure points.

The pores across the entire surface ensure optimal ventilation

¬Dÿneema*

TPU thermowelded reinforcements on the toe and heel for added protection

 $\ensuremath{\mathsf{SLW3}}$ dial plus extra strap: the only dial with step-by-step and full release in a single button



\$174,99



19 BLACK / ANTHRA

20 NORTHWAVE SPRING / SUMMER 21 21

• ORIGIN 2 80212007

\$134,99

\$124,99

36/50 half size weight

39,5 / 45,5 375 g

FEATURES:

Triple-density Speedlight 3D sole with a stiffness index of 10.0

The upper's seamless unibody construction reduces pressure points.

The pores across the entire surface ensure optimal ventilation

TPU thermowelded reinforcements on the toe and heel for added protection

3 velcro straps





19 BLACK / ANTHRA



15 BLACK / RED



04 BLACK / YELLOW FLUO

TOUR 80204023

342 g

\$144,99

FEATURES:

Multifunction non marking sole ideal for indoor use

The upper's seamless unibody construction reduces pressure points.

Mesh inserts and pores across the entire surface ensure optimal ventilation

3 velcro straps





10 BLACK

SPIKE 2 80192029

size	34/50
half size	39,5 / 45,5

FEATURES:

Jaws sole with a stiffness index of 6.0

Sole with a natural rubber insert for enhanced grip

Upper with minimized stitching for greater comfort

2 velcro straps

• HAMMER 2 JR 80192045

size	32/38
weight	195 g

\$99,99

FEATURES:

Jaws sole with a stiffness index of 6.0

Sole with a natural rubber insert for enhanced grip

Upper with minimized stitching for greater comfort

2 velcro straps





41 YELLOW FLUO / BLACK



10 BLACK



15 BLACK / RED



41 YELLOW FLUO / BLACK

● ROCKSTER 80214005

NEW

size 36/48 half size 39,5 / 45,5 weight 315 g

\$219.99



50 WHIT



EXPLORING HAS NEVER BEEN SO EASY

Northwave makes its debut in the Gravel world with a model designed for those who love travelling on two wheels. Rockster is adventure, freedom and comfort for all those who love to explore the world in the saddle. Rockster is a reliable, versatile and daring travel companion that you'll no longer be able to do without. The upper is equipped with micro-holes of different sizes in order to avoid compromising their resistance while also promoting breathability. The external microfibre layer has laser-cut micro-perforations that promote foot aeration even during the longest randonnées.

FEATURES:

Micro-perforated upper to guarantee ventilation and thermoregulation

TPU thermowelded toe and heel reinforcements increase abrasion resistance to ensure durability and resistance in the most demanding conditions

 $\rm XC~10~Sole$ with a stiffness index of 10.0. TPU inserts in strategic points ensure high traction and outstanding wear resistance

Northwave Race footbed provides greater support

Lace closure





TRAIL / ALL MOUNTAIN

\$204,99

• SPIDER 2 80153009



•••• lightness •••• \$174,99

breathability grip

stiffness index 5

• SPIDER PLUS 2 80153008

.... breathability ••••

stiffness index 5

\$194,99



power transfer

water resistant

wind resistant

stiffness index 8

••••

grip

00000

● X-TRAIL PLUS GTX 80204045

GORE-TEX

• CORSAIR 80193036

SLWS

\$164,99

.... lightness

•••00 breathability

•••00 grip stiffness index 4



ESCAPE EVO 80173010

power transfer

\$134, 99

00000 lightness •••• breathability

••••

stiffness index 4

\$164,99



••••

breathability

00000

stiffness index 8

X-TRAIL 80202023



● X-TRAIL PLUS 80202024

•••• lightness

•••• breathability

••••

grip

NORTHWAVE SPRING / SUMMER 21

stiffness index 8

\$254, 99

● ENDURO MID 80164041



power transfer



.... breathability



stiffness index 8

\$194,99

CLAN 80193037







•••• grip



• TRIBE 80193038



X-TRAIL PLUS 80202024

size	36/49	
weight	446 g	

\$194,99

FEATURES:

Explorer sole with a calibrated stiffness midsole with an ideally flexible medial zone so it also feels great when walking

The Michelin rubber tread provides excellent grip on all surfaces

Extremely comfortable 3D mesh upper coated with a highly wear-resistant protective film with strategically placed impact-resistant reinforcements

SLW3 dial, the only dial with step-by-step and full release in a single button plus

Integrated heel system ensures efficient heel retention







96 FOREST

GO%E-TEX





10 BLACK

36/49

474 g

● X-TRAIL PLUS 80204045

GTX size

weight

FEATURES:

The new multiseason MTB trail shoe is able to keep your foot dry and perfectly insulated in any season, thanks to the waterproof and windproof PRISM S 3ly

Explorer sole with a calibrated stiffness midsole with an ideally flexible medial zone so it also feels great when walking

The upper has a classic construction for greater breathability; the toe is reinforced in TPU; an easy and even closure system is guaranteed by SLW3 dial; the only one with a step-by-step release, which allows a millimetric adjustment of the shoe in a quick and intuitive way.







10 BLACK

X-TRAIL 80202023

size	36/49
weight	446 g

\$164,99

Explorer sole with a calibrated stiffness midsole with an ideally flexible medial zone so it also feels great when walking

The Michelin rubber tread provides excellent grip on all surfaces

Extremely comfortable 3D mesh upper coated by a highly protective and wear resistant film with strategically placed impact-resistant reinforcements

 $\ensuremath{\mathtt{3}}$ lightweight velcro straps reduce pressure on the foot

Integrated heel system ensures efficient heel retention









89 ANTHRA

● ENDURO MID 80164041

size	38/48
weight	480 g

\$254,99

 $\ensuremath{\mathsf{X-Fire}}$ sole with fast-clipping design and Michelin rubber for impressive grip on the pedal area and off the bike

Mid-cut design for increased ankle protection

Thermowelded Layer Construction with internal thermowelded reinforcements provides superior protection with minimized thickness and weight

Soft fabric tape loops for the laces reduce pressure points

Extra-durable reinforced toe inspired by motocross technology

SLW3 dial: the only dial with step-by-step and full release in a single button

Dial protection included

















100 OFF WHITE / ORANGE

62 BLACK / OFF WHITE / GOLD

\$204, 99



89 ANTHRA



64 BLACK / OFF WHITE / ORANGE



04 BLACK / YELLO W FLUO





31

FEATURES:

X-Crossbow Michelin sole with self-cleaning tread blocks and enlarged edges to provide excellent grip

Thermowelded Layer Construction combines multiple layers without overlaps for excellent ventilation and reduced weight

Soft fabric tape loops for the laces reduce pressure points

Internal thermowelded reinforcements for added protection

 $\ensuremath{\mathsf{SLW3}}$ dial plus a Velcro over-strap: the only dial with step-by-step and full release in a single button

TECH: SLWS Dyneema*











• CORSAIR 80193036

size 36/4 weight 374

\$164,99

FEATURES:

Damp-Lite sole: a lightweight all-rounder with rubber tread for enhanced grip

Lightweight construction with large mesh inserts and soft fabric lace loops

SLW3 dial plus a Velcro over-strap: the only dial with step-by-step and full release in a single button

Reinforced PU heel and toe enhance protection from bumps

TECH: ELDSING SYSTEM

NEW

NEV 89 ANTHRA

12 BLACK / SIENA







SPIDER 2 80153009

size	36/49
weight	408 0

\$174,99

FEATURES:

X-Crossbow Michelin sole with self-cleaning tread blocks and enlarged edges to provide excellent grip

Thermowelded Layer Construction combines multiple layers without overlaps for excellent ventilation and reduced weight

Internal thermowelded reinforcements for added protection

SL2 super-quick lacing with elasticated keeper



13 BLACK / BLUE / ORANGE





ESCAPE EVO 80173010

size	36/50
weight	352 g

FEATURES:

Damp-Lite sole: a lightweight all-rounder with rubber tread for enhanced grip

Lightweight construction with extra reinforcements

Laces plus an over-strap and elasticated keeper

Reinforced heel and toe for added protection

\$134,99





10 BLACK

72 BLACK / COLORADO GREEN





FLAT IS FUN

When Northwave decides to develop a new shoe, road, DH or flat model, they do it by using the best technologies, know-how, and best partners. For a Flat model, the outsole is the most important component; this is why the choice was to rely on soles by MICHELIN, the best brand partner for the development of customized tread compounds and design. The Clan shoe is, indeed, designed to be an excellent compromise between rigidity - to ensure control of the foot on the pedal - and comfort - for long days spent in bike parks or on "freeride" routes.



CLAN 80193037

\$194,99





99 OFF WHITE



FEATURES:

The sole features the exclusive Northwave flat system that's specially developed to deliver total control. The co-developed MICHELIN-NW compound tread ensures unprecedented grip on the pedals

A one of a kind, the adaptive TPU shank with openings and calibrated stiffness ensures greater control and support

The EVA midsole provides efficient shock absorption

Abrasion-resistant welded upper with large breathable mesh inserts

Thermowelded TPU reinforcements on the toe and heel for impact protection

Mesh tongue with customized padding combines protection and breathability

Non-stretch laces are easily stowed in the elasticated keeper







87 ANTHRA / RED

10 BLACK

• TRIBE 80193038

\$144, 99



FLAT PEDAL SPECIFIC, BRO!

NEW

FEATURES:

Sole featuring a co-developed MICHELIN-NW compound ensures excellent grip on the pedals

Suede upper with large breathable mesh inserts

Reinforcements with abrasion-resistant rubber prints on the toe and heel and a reinforced toecap

Mesh tongue with customized padding combines protection and breathability

Non-stretch laces are easily stowed in the elasticated keeper





99 OFF WHITE





15 BLACK / RED





68 BLACK / SAND



80 GREY

10 BLACK

