XC SHOES





POWER TRANSFER

LIGHTNESS



























ORIGIN PLUS




















MAXIMUM POWER TRANSFER

PROVIDES THE SNUGGEST



80192031

-----GHOST-PRO-----

HALF SIZE 39,5/45,5 36/48 320 G

Hyperlight XC sole made of 100% unidirectional carbon with a stiffness index of 14.0 for top power transfer

28% more abrasion resistant than TPU, the Michelin rubber inserts with dual-layer compound technology provide excellent grip with minimum

Made with the patented XFrame 2® construction, the upper transfers every watt of power while providing the snuggest, even fit with no pressure points. The double SLW2 dial differentiates the pressure between the top of the instep and the toe for even better adaptability

Highly abrasion-resistant ultrathin reinforcements ensure 360° protection along the entire upper

Integrated heel system containing directional fibre prevents any slipping

Pro Regular Fit footbed with a stiffened dual density design increases the power transfer

XFRAME 2 SLWE SOLES BY MICHELIN







SIZE

36/48

18 BLACK/HONEY

HALF SIZE 39,5/45,5

WEIGHT

\$329.99

Carbon XC 12 Sole with full-carbon insert in the pedal area and a stiffness index of 12.0. TPU inserts in strategic points ensure high traction and outstanding wear resistance

Made with the patented XFrame 2® construction, the upper transfers every watt of power while providing the snuggest, even fit with no pressure points. The double SLW2 dial differentiates the pressure between the top of the instep and the toe for even better adaptability

Highly abrasion-resistant rubber reinforcements ensure 360° protection along the entire upper

Double SLW2 dial, the only dial with step-by-step and full release in a single button

Integrated heel system containing directional fibre prevents any slipping

Performance Regular footbed provides greater support

XFRAME 2 SLWE









REBEL 2

\$259.99

SIZE HALF SIZE WEIGHT 39,5/45,5 362 G 36/48

Carbon XC 12 Sole with full-carbon insert in the pedal area and a stiffness index of 12.0. TPU inserts in strategic points ensure high traction and outstanding wear resistance

The BioMap unibody construction upper has a more anatomical, wraparound design that minimizes energy loss to the pedals

TPU thermowelded reinforcements for added protection

Double SLW2 dial, the only dial with step-by-step and full release in a single button for optimal pressure distribution

Performance Regular footbed provides greater support








10 BLACK











83 ANTHRA/ORANGE




01 BLACK/GREEN



93 CAMO GREEN







• RAZER \$209.99

SIZE HALF SIZE 36/48 39,5/45,5 365 G

XC 10 Sole with a stiffness index of 10.0. TPU inserts in strategic points ensure high traction and outstanding wear resistance

The unibody construction matches strategically placed large mesh inserts with ultrathin reinforced materials to deliver unrivalled breathability and targeted stability

The asymmetric lacing removes pressure from the top of the foot for the optimum snug fit

Welded TPU reinforcements on the toe and heel for added protection

SLW2 dial plus extra strap: the only dial with stepby-step and full release in a single button

Performance Regular footbed provides greater

SLWZ



98 CAMO BLACK



65 GREEN/YELLOW FLUO

04 BLACK/YELLOW FLU0

10 BLACK







• ORIGIN PLUS \$169.99

362 G

SIZE 36/50 HALF SIZE 39,5/45,5

Triple-density Speedlight 3D sole with a stiffness index of 10.0

The upper's seamless unibody construction reduces pressure points. 4 breathable mesh inserts and pores across the entire surface ensure optimal ventilation

Welded TPU reinforcement on the toe for added protection

SLW2 dial plus extra strap: the only dial with stepby-step and full release in a single button

SLWZ

83 ANTHRA/ORANGE





01 BLACK/GREEN







80192030 ORIGIN PLUS WIDE

10 BLACK (SIZE 38/48)

30 31 NORTHWAVE \$\$20 NORTHWAVE \$\$20

ORIGIN \$129.99

SIZE 36/50 HALF SIZE 39,5/45,5 WEIGHT 360 G

Triple-density Speedlight 3D sole with a stiffness index of 10.0

The upper's seamless unibody construction reduces pressure points. 4 breathable mesh inserts and pores across the entire surface ensure optimal

Welded TPU reinforcement on the toe for added protection

3 velcro straps



15 BLACK/RED



04 BLACK/YELLOW FLU0







80192029

SIZE 34/50 39,5/45,5 367 G

Jaws sole with a stiffness index of 6.0 and natural rubber tread for enhanced grip

Upper with minimized stitching for greater comfort

2 velcro straps







41 YELLOW FLUO/BLACK





80204023 TOUR

\$139.99

SIZE HALF SIZE WEIGHT 36/48 39,5/45,5 367 G

Multifunction non marking sole ideal for indoor use

The upper's seamless unibody construction reduces pressure points. Mesh inserts and pores across the entire surface ensure optimal ventilation

3 velcro straps



10 BLACK



80192045

• HAMMER 2 JR \$99.99

SIZE 32/38

Jaws sole with a stiffness index of 6.0 and natural rubber tread for enhanced grip

Upper with minimized stitching for greater comfort

2 velcro straps





41 YELLOW FLUO/BLACK



32 33 NORTHWAVE \$\$20 NORTHWAVE \$\$20