



Magnus RFID

RFID safety switches

short form

Magnus RFID: next generation sensors for machine safety

The best in cost-effectiveness

Wear-free technology allows for longer product life time.

Status LED and diagnostic output.

Smallest design of RFID safety sensors.

Full mechanical compatibility with Magnus MG S and MG B.

Can be used as stand-alone.

The best in safety

Tampering protection in accordance with DIN EN 14119, the highest in its class.

Screw covers prevent easy removal.

Series connection up to PL e/SIL 3.

IP67 and IP6K9K protection grade for use in harsh environments.

Complies with the strict hygiene and cleaning requirements of the food and packaging industry.

The best in versatility

Dual mounting options.

M12 connector or cable.

3 different coding levels.

Extension cables for series connection.





Magnus RFID – next generation

The application of Magnus RFID sensors can be extremely wide thanks to the compact and versatile design.

The different design and technology options as well as the complete mechanical compatibility with the Magnus MG magnetic sensors series, make this product extremely valuable for users.

The RFID technology enables Magnus RFID sensors to be individually coded in three different ways to allow the appropriate tampering protection in all applications. The highest configurations allow each sensor to be paired with one only assigned actuator.

The RFID technology used allows to reach safety levels up to PL e/SIL 3 also when connecting the sensors in series.

As a result, Magnus RFID sensors can be simply integrated in existing safety scenarios, offering a cost-effective solution for modifying and upgrading machines.

Magnus RFID is the ideal choice for Typical applications many industrial applications, including ...

... food & beverage, packaging, pharmaceutics, printing, paper, logistics, renewable energies, chemicals, injection moulding and many more ...















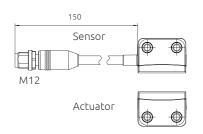
Outstanding technical specifications

Technical drawings

S series

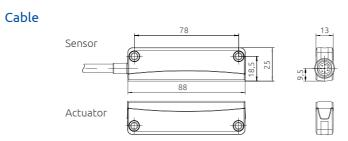
Cable Sensor Sensor Actuator

M12 connector

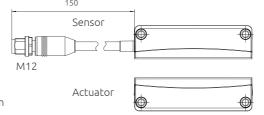


All measures in mm

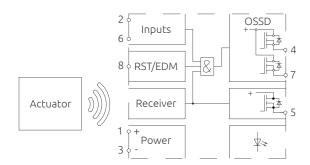
B series



M12 connector



Circuit diagram



Pin-out

Pin	Function
1	VDC
2	Safety input 1
3	GND
4	Safety output 1
5	Diagnostic output
6	Safety input 2
7	Safety output 2
8	RST/EDM input



Accessories

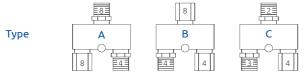
Extension cables

Lenght: 1, 3, 5, 10 m

Poles/wires: 4 or 8

ıу	pe	
S	Male - Female M12 connector (straight) Lenght: 1, 3, 5, 10 m Poles: 4 or 8	
L	Male - Female M12 connector (90°) Lenght: 1, 3, 5, 10 m Poles: 4	
C	Female M12 connector	

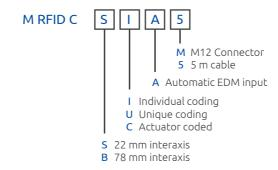
Connectors



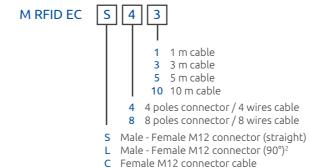
Type A To gain status output from the connected sensor
Type B For series connections of 2 or more sensors
Type C To introduce additional power supplies in long series

Ordering information

Sensor + Actuator Combo¹



Extension cables (for series connection)



T Connectors (for series connection)

M RFID TC	Α	D	WITZ Type D
		C	M12 Type C

Accessories

M RFID SP	Spacers available for S or B series (recommended for mounting on meta surfaces)

Termination plug (to close the last Type B connector in series connections of 2 or more sensors)

Notes

1 Each Combo set is provided with a Sensor and the corresponding Actuator. Sensors and Actuators can be also ordered separately, please enquire within 2 4-pole version available only

Technical data

Electrical specifications	S series	B series
Supply voltage	24 VD	C ± 10%
Max. switching voltage	Supply voltage ± 0,2 V	
Switching current safety output		400 mA
Switching current control output	Max.	. 50 mA
Contact form	0	SSD
Switching frequency	3	3 Hz
Transition time	Input-Output: 3 ms / Sensor-Actuator: 75 ms	
No. of safety outputs electronic		2
No. of diagnostic outputs electronic		1
Number of safety inputs		2
EDM input	Yes	
Start button	\	Yes
Functional category	DC-12 / DC-13	
Assured switching distance 8 mm		mm
Safe distance for switching off	off 18 mm	
Minimum air-gap	-gap 0,5 mm	
lisalignment actuator Max. 8 mm		. 8 mm
Reverse polarity protection Yes		Yes
hort-circuit proof outputs Yes		Yes
Current consumption per input 2,75 mA		'5 mA
ndication LED Three-colour		e-colour
Operating direction	Any direction	
Switching principle	Electronic	
Repeating accuracy (R)	< 0,5 mm	
Hysteresis	2 mm	
Series connection	Max. 30 sensors	
Technology	RFID	
Possible actuators	M RFID A S	M RFID A B

Environmental features

Protection class	IP67 (all models) / IP6K9K (only models with cable)
Operating temperature	- 25 70° C
Shock resistance	30 g / 11 ms
Vibration resistance	10 55 Hz, amplitude 1 mm

Mechanical data

Housing material	PBT /	/ PC
Housing	Rectan	igular
Connector type	Pigtail M12 / 8- ₁	pole / 150 mm
Cable	5 m PVC /	/ 8 wires
Cross-section of wire	0,25 mm²	
Temp. range cable	- 25	80° C
Dimensions (height x width x depth)	26 x 36 x 13 mm	26 x 88 x 13 mm
Mounting type	M4 screws (co	ountersunk)

Approvals

CE	Yes
UL	Yes
SGL (Ecolab)	Yes
PL	е
SIL	3
SIL CL	3
SIL CL Category	4

next generation RFID safety sensor

Quality, reliability and an extensive range to fit all applications

Cost-effective and reliable solutions

Multiple options of actuation technology



Individual coding

The actuator is programmed via teach-in and permanently assigned to the sensor during set-up (the process can be repeated if necessary).

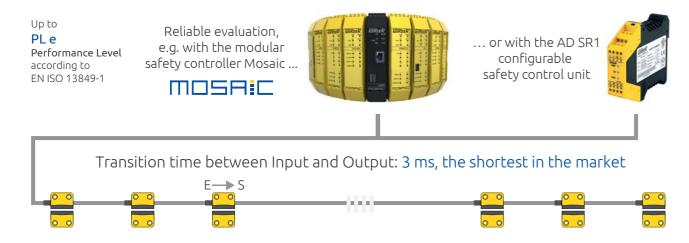
Unique coding

The actuator is permanently assigned to the sensor during manufacturing (it cannot be replaced with another actuator).

Actuator coded

The actuator is free and not specifically assigned to the sensor (one actuator can work with multiple sensors).

Series connection with maximum safety



2 series ideal for all applications





Ideal also in the most demanding applications

Unique mechanical characteristics allow protection againts cleaning agents and washdown processes, a typical requirement of the food industry.



Resistant to aggressive elements, e.g. cleaning agents used in the food industry.



Waterproof housing compliant with IP67 and IP6K9K requirements (SGL according to Ecolab standards).

Connectivity

Cable or M12 Connector

Magnus RFID satisfies all requirements with regards to connectivity. Cables and connectors approved for the food industry complete the range of sensors.





Magnus RFID



More than 50 years of quality and innovation

Founded in Turin, Italy in 1959, ReeR distinguished itself for its strong commitment to innovation and technology.

A steady growth throughout the years allowed ReeR to become a point of reference in the safety automation industry at a worldwide level.

The Safety Division is in fact today a world leader in the development and manufacturing of safety optoelectronic sensors and controllers.

ReeR is ISO 9001, ISO 14001 and BS OHSAS 18001 certified.



Distributed in the USA by



PowerSafe Automation 129 N Main St. Wolcottville, IN 46795

P: 844-520-7233 F: 844-662-4359 psa365@powersafeautomation.com www.powersafeautomation.com

ReeR SpA

Via Carcano, 32 10153 Torino, Italy

T +39 011 248 2215 F +39 011 859 867

www.reersafety.com | info@reer.it



Issue 2 - Rev. 1.0 July 2018 8946242 Brochure MAGNUS RFID - English

Printed in Italy

