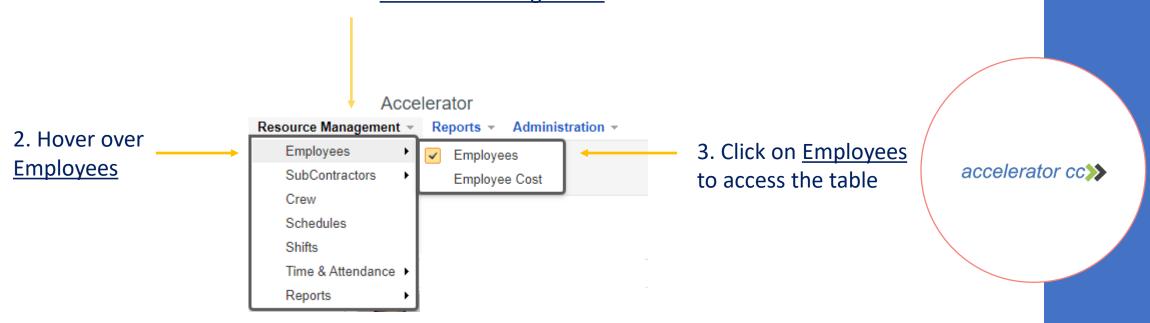


Language Preference

How to set up translation service for Work Orders in Accord

Navigate to Employee Table

1. Hover over Resource Management



You will see a list of Employees

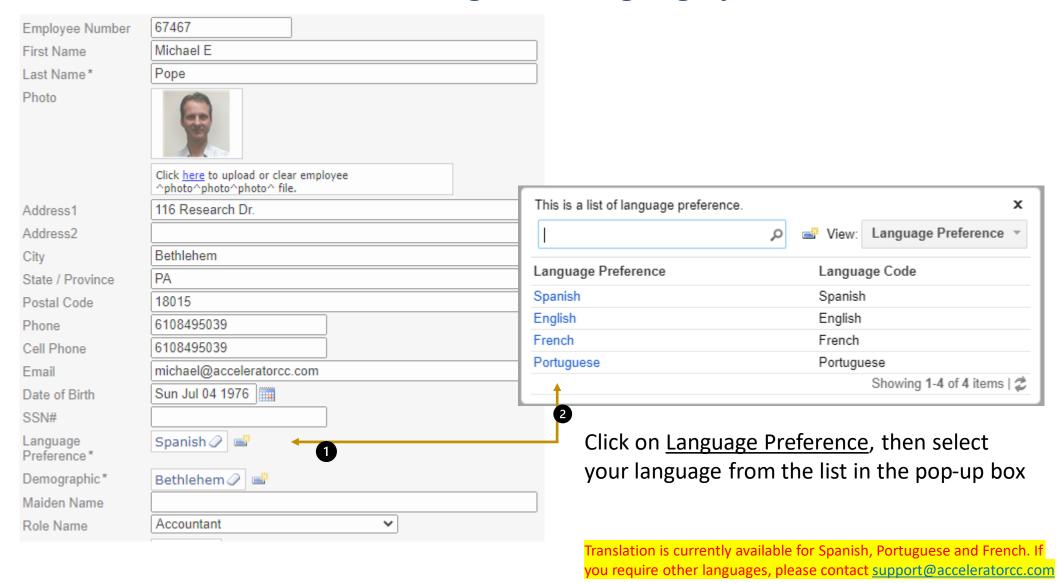
Quickly view their language preference

Emplo	yee													
This is a list	t of employees.													
Quick Find		م				•	↓							
Employee	Employee Name	Employee	Number First Name	Last Name	Email	Languag	e Preference	Photo	Address1	Address2	City	State / Province	Branch	Role Name
5	Pope, Michael E	67467	Michael E	Pope	michael@acceleratorcc.com	Spanish			116 Research Dr.	n/a	Bethlehem	PA	n/a	Accountant
6	Theilsen, Liz	64780	Liz	Theilsen	acceleratorcc@gmail.com	Portuguese			116 Research Dr.	n/a	Bethlehem	PA	n/a	Office Manager
7	Brown, Bob	67342	Bob	Brown	bob@acceleratorcc.com	Spanish			1661 Weedon Rd	n/a	Wayne	Pa	ISSA	Account Manager
8	Little, John	35434	John	Little	support@acceleratorcc.com	English			2030 W. Desert Cove	n/a	Phoenix	AZ	n/a	Quality Control Inspecto
9	Clarity, Seeith	2342	Seeith	Clarity	accounting@acceleratorcc.com	English			116 Research Dr	Suite 2100	Bethlehem	PA	n/a	Account Manager

To edit, click on the employee

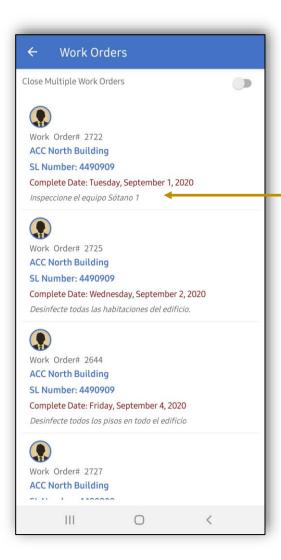


To change the language preference





See it in Accord



Comments,
Descriptions and
Service Types all get
translated in the
preferred language

