[ORAL ARGUMENT NOT SCHEDULED]

IN THE UNITED STATES COURT OF APPEALS FOR THE DISTRICT OF COLUMBIA CIRCUIT

IN RE: FLYERS RIGHTS EDUCATION FUND, INC., DOING BUSINESS AS FLYERSRIGHTS.ORG, AND PAUL HUDSON,

No. 22-1004

Petitioners.

RESPONSE IN OPPOSITION TO PETITION FOR WRIT OF MANDAMUS

Respondents respectfully oppose the petition for a writ of mandamus filed by Flyers Rights Education Fund, Inc., doing business as FlyersRights.org, and Paul Hudson. The petition asserts that the Federal Aviation Administration has unreasonably delayed promulgating a rule establishing minimum seat dimensions on commercial aircraft that petitioners say is mandated by Section 577(a) of the FAA Reauthorization Act of 2018. Based on that assertion, the petition asks this Court to "order the agency to commence and finalize" a rulemaking by "a date certain." Pet. 1.

There is no warrant for extraordinary relief of this kind. The Reauthorization Act requires the agency to seek public comment with regard to safety issues posed by seat dimensions and then issue a rule if it concludes that promulgating standards is necessary for passenger safety. The agency has continued to diligently examine the relationship between seat dimensions and passenger safety. The agency has conducted an extensive study mandated by the Act and recently issued a report to Congress. *See* Ex. A, https://go.usa.gov/xzz7n. The agency has also informed Congress that it "plans to seek public comment on the issue of minimum seat dimensions, inviting the public to provide technical information and other comments on the minimum seat dimensions necessary for passenger safety." *Id.* at 2 (transmittal letter). The agency "will then consider the information submitted by the public in making a final determination, pursuant to Section 577, regarding the minimum seat dimensions that are necessary to ensure passenger safety." *Id.*

Petitioners' invocation of this Court's authority under the All Writs Act is particularly anomalous in light of their past requests that the Federal Aviation Administration engage in rulemaking to establish minimum seat dimensions. After the agency denied their first petition, petitioners sought review in this Court, which remanded to the agency "for a properly reasoned disposition of the petition's safety concerns about the adverse impact of decreased seat dimensions and increased passenger size on aircraft emergency egress." *Flyers Rights Educ. Fund, Inc. v. Federal Aviation Admin.*, 864 F.3d 738, 749 (D.C. Cir. 2017). When the agency again denied their petition in a new decision, petitioners could have timely sought judicial review and pressed their contention that the agency had not satisfied the terms of the remand order, but they chose not to do so. The Court should be particularly reluctant to grant a request for extraordinary relief made by parties that chose not to pursue the ordinary avenue for review provided by statute.

In sum, petitioners have provided no sound basis for the remedy they seek, and the petition should be denied.

STATEMENT

1. Congress has charged the Federal Aviation Administration, a component of the Department of Transportation, with ensuring the safety of commercial airline passengers. *See, e.g.*, 49 U.S.C. §§ 40101(d), 44701. The Federal Aviation Act directs the agency to "promote safe flight of civil aircraft in air commerce by prescribing . . . minimum standards required in the interest of safety for . . . the design, material, construction, quality of work, and performance of aircraft," as well as "regulations and minimum standards for other practices, methods, and procedure[s] . . . necessary for safety in air commerce." *Id.* § 44701(a)(1), (5).

The agency has promulgated comprehensive regulations establishing the minimum safety standards that aircraft must meet to be certified to fly passengers. *E.g.*, 14 C.F.R. pt. 25 (standards for "transport category" airplanes, which generally include airplanes with a maximum takeoff weight of more than 12,500 pounds). Each proposed aircraft model must obtain a "type certificate" from the agency certifying that the model is properly designed and manufactured, performs

3

properly, and meets applicable safety standards and regulations. *See* 49 U.S.C. § 44704(a).

These design standards and regulations require all transport category airplanes to have "emergency means to allow rapid evacuation in crash landings," precluding the agency from approving a proposed seating configuration that does not allow a rapid evacuation. 14 C.F.R. § 25.803(a). Agency regulations also limit the number of passenger seats permitted on a plane depending on the type and number of emergency exits, id. § 25.807(g), and prescribe the location of exits, id. § 25.807(f). Agency regulations prescribe a minimum aisle width depending on the passenger seating capacity of the plane, see id. § 25.815, and limit the number of seats that may be placed on each side of the aisle in any given row, see id. § 25.817. Other relevant regulations include standards relating to fire retardation, 14 C.F.R. pt. 25, app. F; seat deformation during emergency landings, id. § 25.562(c)(8); seat numbers, *id.* § 25.807(g); the occupant weight a seat must be designed for, *id.* § 25.785(f); and floor surface properties, *id.* 25.793. These and other standards are intended to protect passengers from serious injury in the event of a crash landing and to allow them to evacuate the plane quickly in an emergency.

The regulations provide, for example, that "[e]ach seat, berth, safety belt, [and] harness . . . must be designed so that a person . . . will not suffer serious

4

injury in an emergency landing as a result of the inertia forces." 14 C.F.R. § 25.785(b). Passengers "must be protected from head injury by a safety belt and, as appropriate to the type, location, and angle of facing of each seat," by a "shoulder harness that will prevent the head from contacting any injurious object"; the "elimination of any injurious object within striking radius of the head"; or an "energy absorbing rest that will support the arms, shoulders, head, and spine." *Id.* § 25.785(d). And "[e]ach seat or berth, and its supporting structure, and each safety belt or harness and its anchorage must be designed for an occupant weight of 170 pounds, considering the maximum load factors, inertia forces, and reactions among the occupant, seat, safety belt, and harness for each relevant flight and ground load condition." *Id.* § 25.785(f).

2. Members of the public may petition the Federal Aviation Administration to promulgate, amend, or repeal regulations. *See* 49 U.S.C. § 106(f)(3)(A); 14 C.F.R. § 11.61(a). The agency may respond "by dismissing such petition[], by informing the petitioner of an intention to dismiss, or by issuing a notice of proposed rulemaking or advanced notice of proposed rulemaking." 49 U.S.C. § 106(f)(3)(A); *see* 14 C.F.R. § 11.73(a), (e).

In 2015, Flyers Rights petitioned the agency to promulgate rules establishing minimum requirements for seat sizes and spacing on commercial passenger airlines based on Flyers Rights' concerns about passenger comfort and safety. After the agency denied the petition, Flyers Rights sought review in this Court, which granted the petition for review in part. *See Flyers Rights Educ. Fund, Inc. v. Fed. Aviation Admin.*, 864 F.3d 738 (D.C. Cir. 2017). The Court rejected Flyers Rights' challenge to the agency's decision to decline to regulate dimensions for aircraft seats as matters of physical comfort and routine health. *Id.* at 747-49. But the Court "remand[ed] to the Administration for a properly reasoned disposition of the petition's safety concerns about the adverse impact of decreased seat dimensions and increased passenger size on aircraft emergency egress." *Id.* at 749.

On remand, the agency again denied the petition. *See* Letter from Federal Aviation Administration to Paul Hudson (July 2, 2018), https://go.usa.gov/xzzAD (July 2018 Letter), Declaration of Jeffrey C. Gardlin (July 3, 2018), https://go.usa.gov/xzzAp. Addressing the concerns identified by this Court regarding emergency egress, the agency stated that it "has no evidence . . . demonstrat[ing] that current seat dimensions (width and pitch) hamper the speed of passenger evacuation, or that increasing passenger size creates an evacuation issue." July 2018 Letter 1. The agency likewise explained that "[t]he reason that seat width and pitch, even in combination with increasing passenger size, do not hamper the speed of an evacuation is the timeline and sequence of the evacuation." *Id.* at 2. Specifically, the agency noted that both actual and simulated evacuations showed that "[t]he time it takes passengers to get out of their seats, even if those

seats are relatively narrow and close together, is less than the time it takes for the emergency exits to begin functioning and for the line that begins forming in the aisle to clear." *Id.*; *see id.* ("The key is that the time it takes to stand up from one's seat, even if the seat is relatively narrow and installed at a 28-inch pitch, and even if the passenger is relatively large, is less than the time it will take to get the emergency exits opened and functional and for the line that begins forming in the aisle to clear.").

Flyers Rights filed a petition for review of the agency's decision, but this Court dismissed the petition because Flyers Rights had also sought agency reconsideration. *See* Order, *Flyers Rights Educ. Fund, Inc., v. Federal Aviation Admin.*, No. 18-1227 (D.C. Cir. Dec. 28, 2018) (per curiam); *Clifton Power Corp. v. FERC*, 294 F.3d 108, 110 (D.C. Cir. 2002) (the filing of a request for agency reconsideration during the pendency of a petition for judicial review renders that petition "not only premature but incurably so"). Flyers Rights had withdrawn the reconsideration request, and the agency explained to this Court that Flyers Rights had "60 days from the date they withdrew [the] request for reconsideration to file a new petition for review." Respondents' Motion to Dismiss 5, No. 18-1227 (Oct. 5, 2018). Flyers Rights chose not to file a new petition for review.

Congress enacted the FAA Reauthorization Act of 2018. Pub. L. No.
115-254, 132 Stat. 3186 (2018). The Reauthorization Act includes several

7

provisions related to aircraft evacuations. Section 337 of the Reauthorization Act directs the agency to "review . . . evacuation certification of transport-category aircraft," including "any relevant changes to passenger seating configurations, including changes to seat width, padding, reclining, size, pitch, leg room, and aisle width," and to issue a report to Congress. Id. § 377, 132 Stat. at 3281. Section 577 states that, "[n]ot later than 1 year after the date of enactment of this Act, and after providing notice and an opportunity for comment, the Administrator of the Federal Aviation Administration shall issue regulations that establish minimum dimensions for passenger seats on aircraft operated by air carriers in interstate air transportation or intrastate air transportation, including minimums for seat pitch, width, and length, and that are necessary for the safety of passengers." Id. § 577, 132 Stat. at 3394. And Congress directed the agency to review current safety procedures regarding unoccupied exit rows, id. § 323, 132 Stat. at 3270-3271.

4. In September 2020, the Department of Transportation's Office of Inspector General issued a report addressing the Federal Aviation Administration's aircraft evacuation standards. *See* Office of Inspector Gen., U.S. Dep't of Transp., Report No. AV2020045, *FAA's Process for Updating Its Aircraft Evacuation Standards Lacks Data Collection and Analysis on Current Evacuation Risks* (Sept. 16, 2020). The report found no inadequacy in the agency's evacuation standards and found no basis for concluding that any recent evacuation would have been more successful if the agency had imposed different standards (including larger seat dimensions). The report instead recommended that the agency update its tools for data collection and analysis. *Id.* at 22.

5. The agency's examination of existing evidence has not yet demonstrated a safety need for minimum seat dimensions but, as contemplated by the statute, the agency will seek public comment as to the need for seat-dimension standards, including "technical information and other comments on the minimum seat dimensions necessary for passenger safety." Ex. A Transmittal Letter 2. The agency will consider the information it gathers "in making a final determination, pursuant to Section 577, regarding the minimum seat dimensions that are necessary to ensure passenger safety." *Id.*

REASONS FOR DENYING THE PETITION

The "central question in evaluating 'a claim of unreasonable delay' is 'whether the agency's delay is so egregious as to warrant mandamus.'" *In re Core Commc'ns, Inc.*, 531 F.3d 849, 855 (D.C. Cir. 2008) (quoting *Telecommunications Research & Action Ctr. v. FCC*, 750 F.2d 70, 79 (D.C. Cir. 1984)). Each case "must be analyzed according to its own unique circumstances." *American Hosp. Ass 'n v. Burwell*, 812 F.3d 183, 189 (D.C. Cir. 2016) (quoting *Air Line Pilots Ass 'n v. Civil Aeronautics Bd.*, 750 F.2d 81, 86 (D.C. Cir. 1984)). And "even if the plaintiff overcomes all the[] hurdles, whether mandamus relief should issue is discretionary." *In re Cheney*, 406 F.3d 723, 729 (D.C. Cir. 2005) (en banc).

1. Petitioners have identified no egregious delay that would warrant the relief they seek from this Court. As an initial matter, although the Court need not reach the issue here, the Federal Aviation Administration does not understand Section 577 of the Reauthorization Act to require issuance of seat-dimension standards if the agency concludes after notice and comment that such standards are not required to protect passenger safety. The agency's organic statute vests it with the authority to "promote safe flight of civil aircraft in air commerce." 49 U.S.C. § 44701(a); see also 49 U.S.C. § 44704(a)(2). Section 577 did not expand that authority. It instead directs the Federal Aviation Administration to promulgate only such regulations "that are necessary for the safety of passengers." Pub. L. No. 115-254, § 577, 132 Stat. at 3394. Congress did not make any particular findings regarding seat dimensions and passenger safety, and did not dictate the outcome of the notice-and-comment process or establish a new requirement that the agency issue regulations about seat dimensions unrelated to safety on the basis of unidentified criteria. Petitioners' contrary assumption disregards both the syntax of the Reauthorization Act and the broader statutory scheme that governs the agency's authority. Petitioners and other commenters will of course be free to submit their views on that question as part of the notice-and-comment process, as

well as provide views on the principal question whether minimum dimensions are necessary for safe evacuations, and the Federal Aviation Administration will take action to further address the issue, if necessary, after the comment period.

2. The Federal Aviation Administration did not seek and respond to comments within the one-year timeframe contemplated by the Reauthorization Act but, as it explained in its recent letter to Congress, it has continued to actively study the relationship of safety and seat dimensions before seeking general public comment. The agency stated that it had "conducted simulated emergency evacuations at the Civil Aerospace Medical Institute" from late 2019 to early 2020 in an effort to isolate the effects of seat size and spacing on safe evacuation. Ex. A Transmittal Letter 1; see Ex. A App. D (Civil Aerospace Medical Institute final report). The agency further noted that it had chartered the Emergency Evacuation Standards Aviation Rulemaking Committee, which met between October 2019 and May 2020, "reviewed nearly 300 real-world evacuation events that occurred over the previous decade," and "found the overall level of safety in emergency evacuations to be very high." Ex. A Transmittal Letter 1.

These studies, like past investigations and actual emergency evacuations, have not, in the agency's view, demonstrated that new seat-dimension regulations are necessary to protect passenger safety. To ensure broad public input regarding the scope and methodology of these studies as well as any other relevant issues, the

11

agency will proceed "to seek public comment on the issue of minimum seat dimensions, inviting the public to provide technical information and other comments on the minimum seat dimensions necessary for passenger safety," and it "will then consider the information submitted by the public in making a final determination, pursuant to Section 577, regarding the minimum seat dimensions that are necessary to ensure passenger safety." Ex. A Transmittal Letter 2.

Given the agency's recent, ongoing, and planned activities, this is plainly not a case in which agency officials have "just been twiddl[ing] their thumbs" or have "manifested bad faith" by "asserting utter indifference to a congressional deadline." In re Barr Labs., Inc., 930 F.2d 72, 75-76 (D.C. Cir. 1991) (quotation marks omitted). And it does not present the "extraordinary circumstances" necessary to "interfere with an ongoing agency process." In re United Mine Workers of Am. Int'l Union, 190 F.3d 545, 549 (D.C. Cir. 1999) (quotation marks omitted); see Mashpee Wampanoag Tribal Council, Inc. v. Norton, 336 F.3d 1094, 1102 (D.C. Cir. 2003) (reversing district court finding that agency's six-year delay was unreasonable and remanding with instructions to reconsider the "complexity of the task at hand" and "the resources available to the agency"); In re Monroe Commc 'ns Corp., 840 F.2d 942, 945-47 (D.C. Cir. 1988) (denying mandamus petition, despite agency's three-year delay, where the issue was "a delicate one"

which could reasonably be expected to "take longer than might rulings on more routine items").

3. Petitioners suggest that this Court should depart from normal precepts because "the interests at stake are the safety of more than a billion passengers and aircraft crew who fly in our nation's sky annually." Pet 19. It should go without saying that the Federal Aviation Administration places the highest priority on airline safety. *See* 49 U.S.C. § 44701(d)(1).

The agency must prioritize its activities, however, and the agency is regularly confronted with a host of pressing safety concerns demanding its attention. See Fed. Aviation Admin., FAA Strategic Plan FY 2019-2022, at 5 (2018) (listing safety, infrastructure, innovation, and accountability as the agency's strategic goals). The agency's rulemaking priorities in the last two years have included rulemaking that directly protects the safety of the public. Each year, including in 2020 and 2021, the agency develops and issues numerous airworthiness directives that address unsafe conditions on aircraft and engines, including on the transport category airplanes that carry the flying public. See Fed. Aviation Admin., Airworthiness Directives, https://go.usa.gov/xzzAS; see, e.g., 86 Fed. Reg. 13445 (Mar. 9, 2021) (airworthiness directive to address safety issues reflected in a fan blade failure and engine fire on a flight). The agency's priorities in the last two years have also included rulemaking to address rapidly emerging

technology, such as rules to safely integrate drones into the national airspace system, 86 Fed. Reg. 4390 (Jan. 15, 2021), and rules to allow design certification of electric engines, 86 Fed. Reg. 53508 (Sept. 27, 2021). Urgent rulemaking priorities in the last two years have further included several efforts to address the transportation-related impacts of COVID-19, such as developing and issuing the technical conditions needed to allow air carriers to carry cargo, including vaccines, in airplane passenger cabins. *See* Fed. Aviation Admin., *Regulatory Updates due to Coronavirus*, https://go.usa.gov/xzzsq.

In addition to implementing the safety provisions described above as well as numerous other regulations, the agency has also adopted data-driven analyses and programs to improve, for example, airport runway safety and data sharing with industry and international stakeholders. *FAA Strategic Plan, supra*, at 11. And the agency engages in continuous dialogue with Congress, including when it submits numerous reports to Congress required by law. *See* Fed. Aviation Admin., *Reports to Congress*, https://go.usa.gov/xzFFW.

Of course "[s]afe and efficient emergency evacuations are an essential component of air safety," Pet. 19, and the agency has protected passenger safety through numerous regulations and constant supervision of the airline industry. And the report to Congress identified a number of proposed changes to improve emergency management. *See* Ex. A. At this juncture, however, the agency is

unaware of any connection between currently approved commercial airline seat dimensions and passenger safety. For example, the study by the Civil Aerospace Medical Institute included over 700 participants used to conduct a "comprehensive" laboratory assessment of the effects of seat pitch and seat width on egress." Ex. B, at 42, https://go.usa.gov/xzzsY. It "found no significant statistical differences in egress time based on seat pitch, seat width, or a combination of the two." Id.; see id. at 44 (noting that "the general U.S. population is getting larger and heavier, although this did not significantly impact egress time"); Ex. A Transmittal Letter 1 (transmittal letter) (noting that "[i]n these tests, seat size and spacing did not adversely affect the success of emergency evacuations"). Notice-and-comment proceedings will provide the opportunity for the agency to receive and review any additional information. The point here is that the agency has continued to investigate the issue of passenger safety and seat dimensions, and there is no factual basis to depart from this Court's usual standards in considering petitioners' request for relief. This Court has long observed that "[t]he agency is in a unique and authoritative—position to view its projects as a whole, estimate the prospects for each, and allocate its resources in the optimal way." Barr Laboratories, 930 F.2d at 76. That is the case here.

4. Finally, petitioners' demand for extraordinary relief is particularly anomalous because it chose not to timely seek review of the agency's 2018 denial

of its petition for rulemaking. As noted above, this Court granted Flyers Rights' first petition for rulemaking in part, remanding to the Federal Aviation Administration to provide "a properly reasoned disposition of the petition's safety concerns about the adverse impact of decreased seat dimensions and increased passenger size on aircraft emergency egress." 864 F.3d at 749. The agency did just that. If petitioners believed that the agency had failed to satisfy the terms of the mandate they could, and should, have timely sought this Court's review. Instead, they now invoke this Court's authority under the All Writs Act.

In sum, the Federal Aviation Administration is committed to conducting notice and comment on the issue of safety and seat dimensions and to giving full consideration to comments and all relevant information in evaluating whether regulations regard seat dimensions are necessary to protect passenger safety. Petitioners' request for extraordinary relief is unwarranted.

CONCLUSION

The petition for a writ of mandamus should be denied.

Respectfully submitted,

MARK B. STERN /s/ Martin Totaro MARTIN TOTARO Attorneys, Appellate Staff Civil Division, Room 7525 U.S. Department of Justice 950 Pennsylvania Avenue NW Washington, DC 20530 (202) 514-5048

APRIL 2022

CERTIFICATE OF COMPLIANCE

I certify that this response complies with the type-volume and typeface/typestyle limitations of Federal Rule of Appellate Procedure 21(d) because it contains 3584 words (excluding exempted matter) according to the count of Microsoft Word, and has been prepared in proportional Times Roman 14-point font.

> <u>/s/ Martin Totaro</u> MARTIN TOTARO

CERTIFICATE OF SERVICE

I certify that on April 4, 2022, I electronically filed the foregoing Response in Opposition to Petition for Writ of Mandamus with the Clerk of the Court by using the appellate CM/ECF system.

I certify that the participants in the case are registered CM/ECF users and that service will be accomplished by the appellate CM/ECF system.

<u>/s/ Martin Totaro</u> MARTIN TOTARO

CERTIFICATE AS TO PARTIES AND AMICI

Pursuant to D.C. Circuit Rules 21(d) and 28(a)(1)(a), respondents hereby certify:

Parties and Amici: Petitioners are Flyers Rights Education Fund, Inc., doing business as FlyersRights.org, and Paul Hudson. Respondent is the Federal Aviation Administration. Stephen Dickson, former Administrator of the Federal Aviation Administration, was named as a respondent but he has recently left the agency. Pursuant to Rule 43(c)(2), Billy Nolen, Acting Administrator, should be substituted for Dickson. There are no amici.

> <u>/s/ Martin Totaro</u> MARTIN TOTARO

Exhibit A



U.S. Department of Transportation Federal Aviation Administration Office of the Administrator

800 Independence Ave., S.W. Washington, DC 20591

March 31, 2022

The Honorable Maria Cantwell Chair Committee on Commerce, Science, and Transportation United States Senate Washington, DC 20510

Dear Chair Cantwell:

In Section 337 of the FAA Reauthorization Act of 2018 (Pub. L. 115-254, "the Act"), Congress directed the agency to review, with stakeholders, the evacuation certification of transport-category aircraft used in air transportation, and report the results to Congress. The required report is enclosed.

In support of the agency's compliance with Section 337 of the Act, the FAA chartered the Emergency Evacuation Standards Aviation Rulemaking (ARC), which met between October 2019 and May 2020. The ARC included dozens of aviation stakeholders, including the National Transportation Safety Board (NTSB), the European Union Aviation Safety Agency, FlyersRights, the Allied Pilots Association, and the Association of Flight Attendants. The ARC reviewed nearly 300 real-world evacuation events that occurred over the previous decade. The ARC found the overall level of safety in emergency evacuations to be very high, but made 27 recommendations to the FAA related to how the safety of such evacuations could be improved.

Additionally, in Section 577 of the Act, Congress directed the agency to issue, after notice and comment, such rules as necessary for the safety of passengers with regard to the minimum dimensions of passenger seats. To gather data in furtherance of the agency's implementation of Section 577, and in further compliance with Section 337, the FAA in late 2019 to early 2020 conducted simulated emergency evacuations at the Civil Aerospace Medical Institute (CAMI). In these tests, seat size and spacing did not adversely affect the success of emergency evacuations. CAMI recommended, however, that the FAA continue to monitor anthropometric issues related to passenger seats. The CAMI study is included as an appendix to the report required by Section 337. FAA recognizes that the CAMI tests relied on able-bodied adult subjects under age 60, consistent with regulatory and ethical standards for human testing. As a result, they provide useful, but not necessarily definitive information, regarding the effects of seat dimensions on safe evacuations for all populations.

2

In furtherance of the agency's implementation of Section 577 and continuous review of aviation safety data and information, the FAA plans to seek public comment on the issue of minimum seat dimensions, inviting the public to provide technical information and other comments on the minimum seat dimensions necessary for passenger safety. As part of this invitation for public comment, the enclosed report to Congress along with the ARC report and the CAMI study will be placed into the docket for review. This invitation will include the opportunity to provide information regarding minimum seat dimensions necessary for passenger safety as they pertain to children, individuals over 60, and individuals with disabilities, because the CAMI study did not include participants from those communities. The FAA will then consider the information submitted by the public in making a final determination, pursuant to Section 577, regarding the minimum seat dimensions that are necessary to ensure passenger safety.

FAA will continue its oversight of the issue and looks forward to working with the committee on increasing aviation safety.

A similar response has been sent to the Ranking Member of the Senate Committee on Commerce, Science and Transportation and the Chair and Ranking Member of the House Committee on Transportation and Infrastructure.

Sincerely,

Steve Dickson Administrator

Enclosures



U.S. Department of Transportation Federal Aviation Administration Office of the Administrator

800 Independence Ave., S.W. Washington, DC 20591

March 31, 2022

The Honorable Roger F. Wicker Ranking Member Committee on Commerce, Science, and Transportation United States Senate Washington, DC 20510

Dear Ranking Member Wicker:

In Section 337 of the FAA Reauthorization Act of 2018 (Pub. L. 115-254, "the Act"), Congress directed the agency to review, with stakeholders, the evacuation certification of transport-category aircraft used in air transportation, and report the results to Congress. The required report is enclosed.

In support of the agency's compliance with Section 337 of the Act, the FAA chartered the Emergency Evacuation Standards Aviation Rulemaking (ARC), which met between October 2019 and May 2020. The ARC included dozens of aviation stakeholders, including the National Transportation Safety Board (NTSB), the European Union Aviation Safety Agency, FlyersRights, the Allied Pilots Association, and the Association of Flight Attendants. The ARC reviewed nearly 300 real-world evacuation events that occurred over the previous decade. The ARC found the overall level of safety in emergency evacuations to be very high, but made 27 recommendations to the FAA related to how the safety of such evacuations could be improved.

Additionally, in Section 577 of the Act, Congress directed the agency to issue, after notice and comment, such rules as necessary for the safety of passengers with regard to the minimum dimensions of passenger seats. To gather data in furtherance of the agency's implementation of Section 577, and in further compliance with Section 337, the FAA in late 2019 to early 2020 conducted simulated emergency evacuations at the Civil Aerospace Medical Institute (CAMI). In these tests, seat size and spacing did not adversely affect the success of emergency evacuations. CAMI recommended, however, that the FAA continue to monitor anthropometric issues related to passenger seats. The CAMI study is included as an appendix to the report required by Section 337. FAA recognizes that the CAMI tests relied on able-bodied adult subjects under age 60, consistent with regulatory and ethical standards for human testing. As a result, they provide useful, but not necessarily definitive information, regarding the effects of seat dimensions on safe evacuations for all populations.

2

In furtherance of the agency's implementation of Section 577 and continuous review of aviation safety data and information, the FAA plans to seek public comment on the issue of minimum seat dimensions, inviting the public to provide technical information and other comments on the minimum seat dimensions necessary for passenger safety. As part of this invitation for public comment, the enclosed report to Congress along with the ARC report and the CAMI study will be placed into the docket for review. This invitation will include the opportunity to provide information regarding minimum seat dimensions necessary for passenger safety as they pertain to children, individuals over 60, and individuals with disabilities, because the CAMI study did not include participants from those communities. The FAA will then consider the information submitted by the public in making a final determination, pursuant to Section 577, regarding the minimum seat dimensions that are necessary to ensure passenger safety.

FAA will continue its oversight of the issue and looks forward to working with the committee on increasing aviation safety.

A similar response has been sent to the Chair of the Senate Committee on Commerce, Science and Transportation and the Chair and Ranking Member of the House Committee on Transportation and Infrastructure.

Sincerely,

for Dina

Steve Dickson Administrator

Enclosures



U.S. Department of Transportation Federal Aviation Administration Office of the Administrator

800 Independence Ave., S.W. Washington, DC 20591

March 31, 2022

The Honorable Peter A. DeFazio Chair Committee on Transportation and Infrastructure House of Representatives Washington, DC 20515

Dear Chair DeFazio:

In Section 337 of the FAA Reauthorization Act of 2018 (Pub. L. 115-254, "the Act"), Congress directed the agency to review, with stakeholders, the evacuation certification of transport-category aircraft used in air transportation, and report the results to Congress. The required report is enclosed.

In support of the agency's compliance with Section 337 of the Act, the FAA chartered the Emergency Evacuation Standards Aviation Rulemaking (ARC), which met between October 2019 and May 2020. The ARC included dozens of aviation stakeholders, including the National Transportation Safety Board (NTSB), the European Union Aviation Safety Agency, FlyersRights, the Allied Pilots Association, and the Association of Flight Attendants. The ARC reviewed nearly 300 real-world evacuation events that occurred over the previous decade. The ARC found the overall level of safety in emergency evacuations to be very high, but made 27 recommendations to the FAA related to how the safety of such evacuations could be improved.

Additionally, in Section 577 of the Act, Congress directed the agency to issue, after notice and comment, such rules as necessary for the safety of passengers with regard to the minimum dimensions of passenger seats. To gather data in furtherance of the agency's implementation of Section 577, and in further compliance with Section 337, the FAA in late 2019 to early 2020 conducted simulated emergency evacuations at the Civil Aerospace Medical Institute (CAMI). In these tests, seat size and spacing did not adversely affect the success of emergency evacuations. CAMI recommended, however, that the FAA continue to monitor anthropometric issues related to passenger seats. The CAMI study is included as an appendix to the report required by Section 337. FAA recognizes that the CAMI tests relied on able-bodied adult subjects under age 60, consistent with regulatory and ethical standards for human testing. As a result, they provide useful, but not necessarily definitive information, regarding the effects of seat dimensions on safe evacuations for all populations.

2

In furtherance of the agency's implementation of Section 577 and continuous review of aviation safety data and information, the FAA plans to seek public comment on the issue of minimum seat dimensions, inviting the public to provide technical information and other comments on the minimum seat dimensions necessary for passenger safety. As part of this invitation for public comment, the enclosed report to Congress along with the ARC report and the CAMI study will be placed into the docket for review. This invitation will include the opportunity to provide information regarding minimum seat dimensions necessary for passenger safety as they pertain to children, individuals over 60, and individuals with disabilities, because the CAMI study did not include participants from those communities. The FAA will then consider the information submitted by the public in making a final determination, pursuant to Section 577, regarding the minimum seat dimensions that are necessary to ensure passenger safety.

FAA will continue its oversight of the issue and looks forward to working with the committee on increasing aviation safety.

A similar response has been sent to the Ranking Member of the House Committee on Transportation and Infrastructure and the Chair and Ranking Member of the Senate Committee on Commerce, Science and Transportation.

Sincerely,

Steve Dickson Administrator

Enclosures



U.S. Department of Transportation Federal Aviation Administration Office of the Administrator

800 Independence Ave., S.W. Washington, DC 20591

March 31, 2022

The Honorable Sam Graves Ranking Member Committee on Transportation and Infrastructure House of Representatives Washington, DC 20515

Dear Ranking Member Graves:

In Section 337 of the FAA Reauthorization Act of 2018 (Pub. L. 115-254, "the Act"), Congress directed the agency to review, with stakeholders, the evacuation certification of transport-category aircraft used in air transportation, and report the results to Congress. The required report is enclosed.

In support of the agency's compliance with Section 337 of the Act, the FAA chartered the Emergency Evacuation Standards Aviation Rulemaking (ARC), which met between October 2019 and May 2020. The ARC included dozens of aviation stakeholders, including the National Transportation Safety Board (NTSB), the European Union Aviation Safety Agency, FlyersRights, the Allied Pilots Association, and the Association of Flight Attendants. The ARC reviewed nearly 300 real-world evacuation events that occurred over the previous decade. The ARC found the overall level of safety in emergency evacuations to be very high, but made 27 recommendations to the FAA related to how the safety of such evacuations could be improved.

Additionally, in Section 577 of the Act, Congress directed the agency to issue, after notice and comment, such rules as necessary for the safety of passengers with regard to the minimum dimensions of passenger seats. To gather data in furtherance of the agency's implementation of Section 577, and in further compliance with Section 337, the FAA in late 2019 to early 2020 conducted simulated emergency evacuations at the Civil Aerospace Medical Institute (CAMI). In these tests, seat size and spacing did not adversely affect the success of emergency evacuations. CAMI recommended, however, that the FAA continue to monitor anthropometric issues related to passenger seats. The CAMI study is included as an appendix to the report required by Section 337. FAA recognizes that the CAMI tests relied on able-bodied adult subjects under age 60, consistent with regulatory and ethical standards for human testing. As a result, they provide useful, but not necessarily definitive information, regarding the effects of seat dimensions on safe evacuations for all populations.

2

In furtherance of the agency's implementation of Section 577 and continuous review of aviation safety data and information, the FAA plans to seek public comment on the issue of minimum seat dimensions, inviting the public to provide technical information and other comments on the minimum seat dimensions necessary for passenger safety. As part of this invitation for public comment, the enclosed report to Congress along with the ARC report and the CAMI study will be placed into the docket for review. This invitation will include the opportunity to provide information regarding minimum seat dimensions necessary for passenger safety as they pertain to children, individuals over 60, and individuals with disabilities, because the CAMI study did not include participants from those communities. The FAA will then consider the information submitted by the public in making a final determination, pursuant to Section 577, regarding the minimum seat dimensions that are necessary to ensure passenger safety.

FAA will continue its oversight of the issue and looks forward to working with the committee on increasing aviation safety.

A similar response has been sent to the Chair of the House Committee on Transportation and Infrastructure and the Chair and Ranking Member of the Senate Committee on Commerce, Science and Transportation.

Sincerely,

Steve Dickson Administrator

Enclosures



FAA **Aviation Safety**

REPORT TO CONGRESS:

AIRCRAFT CABIN EVACUATION PROCEDURES

FAA Reauthorization Act of 2018 (Public Law 115-254) — Section 337

Executive Summary

The Federal Aviation Administration (FAA) submits this report in accordance with Section 337 of the FAA Reauthorization Act of 2018¹ (the Act). Section 337, <u>Aircraft</u> <u>Cabin Evacuation Procedures</u>, requires the Administrator of the FAA to conduct a review of evacuation certification of transport-category aircraft used in air transportation, with regard to specific considerations and a review of recent accidents and incidents in which passengers evacuated such aircraft.

Section 337(b) of the Act requires that, in conducting these reviews, the FAA Administrator consult with the National Transportation Safety Board (NTSB), transportcategory aircraft manufacturers, air carriers, and other relevant experts and Federal agencies, including groups representing passengers, airline crewmembers, maintenance employees, and emergency responders. It also mandates a review of all relevant data with respect to evacuation certification of transport-category aircraft. In accordance with Section 337(b), the FAA chartered the Emergency Evacuation Standards Aviation Rulemaking Committee (the ARC) to assist in carrying out the requirements of the Act.

This report summarizes the results of the FAA's review and related recommendations. The FAA concludes that the overall level of safety in evacuations is very high. In addition, evacuation events are extremely infrequent in proportion to the total number of flights that occur. Nonetheless, some areas for improvement remain, especially in terms of the requirements, guidance, and data collection used to evaluate evacuation standards and events, such as over-wing exits when no escape slide is provided, and the survivability and use of flightcrew communication systems in emergencies.

¹ Pub. L. 115-254 (Oct. 5, 2018).

Table of Contents

Executive Summary2
Table of Contents
Legislative Mandate4
Background5
Section 337 Review Results and Related FAA Recommendations6
FAA Recommendation #18
FAA Recommendation #29
FAA Recommendation #39
FAA Recommendation #410
FAA Recommendation #510
FAA Recommendation #611
FAA Recommendation #711
FAA Recommendation #812
FAA Recommendation #913
FAA Recommendation #1013
FAA Recommendation #1114
FAA Recommendation #1214
Conclusion15
Appendix A: Evacuation-Related Regulatory Requirements and Advisory Material 16
Appendix B: ARC Recommendations that Did Not Result in Action
Appendix C: The Emergency Evacuation Standards Aviation Rulemaking Committee (ARC) Final Report20
Appendix D: Civil Aerospace Medical Institute (CAMI) Final Report
Appendix E: Transport Airplane Crashworthiness and Ditching Working Group (TACDWG) Final Report22

Legislative Mandate

Section 337 of the Act states as follows:

(a) REVIEW.—The Administrator of the Federal Aviation Administration shall review—

(1) evacuation certification of transport-category aircraft used in air transportation, with regard to—

- (A) emergency conditions, including impacts into water;
- (B) crew procedures used for evacuations under actual emergency conditions;
- (C) any relevant changes to passenger demographics and legal requirements, including the Americans with Disabilities Act of 1990 (42 U.S.C. 12101 et seq.), that affect emergency evacuations; and
- (D) any relevant changes to passenger seating configurations, including changes to seat width, padding, reclining, size, pitch, leg room, and aisle width; and

(2) recent accidents and incidents in which passengers evacuated such aircraft.

(b) CONSULTATION; REVIEW OF DATA.—In conducting the review under subsection (a), the Administrator shall—

(1) consult with the National Transportation Safety Board, transportcategory aircraft manufacturers, air carriers, and other relevant experts and Federal agencies, including groups representing passengers, airline crew members, maintenance employees, and emergency responders; and

(2) review relevant data with respect to evacuation certification of transport-category aircraft.

(c) REPORT TO CONGRESS.—Not later than 1 year after the date of enactment of this Act, the Administrator shall submit to the appropriate committees of Congress a report on the results of the review under subsection (a) and related recommendations, if any, including recommendations for revisions to the assumptions and methods used for assessing evacuation certification of transport-category aircraft.

Background

Evacuation safety involves multiple factors, grouped in three broad areas.

- 1. Occupant Protection (i.e., occupants are able to evacuate).
- 2. Time available for egress (i.e., conditions remain suitable for evacuation for as long as possible).
- 3. Speed of egress (i.e., occupants can evacuate as fast and safely as possible).

Section 337 mandates the FAA perform a two-part review. First, the FAA worked with the ARC to review evacuation certification standards and information concerning transport-category aircraft. Then, considering all three of the areas identified above, the FAA studied findings concerning accidents and incidents in which passengers evacuated such aircraft.

1) Section 337(a)(1) Review of evacuation certification of transport-category aircraft:

The ARC reviewed evacuation certification of transport-category aircraft with respect to the considerations outlined in Section 337(a)(1)² and used the work of two recent FAA studies. One of these studies reviewed evacuation certification with respect to impacts onto water.³ A separate study reviewed evacuation certification with regard to relevant changes to passenger seat spacing and size.⁴ While the ARC did not duplicate these efforts, the FAA used the results of these studies for the purposes of this report.

2) <u>Section 337(a)(2) Review of recent accidents and incidents in which passengers</u> <u>evacuated such aircraft:</u>

In addition to the Section 337(a)(1) review, the ARC studied recent accidents and incidents⁵ ("evacuation events") in which passengers evacuated transport-category aircraft in accordance with Section 337(a)(2). The ARC identified more than 290 evacuation events in the last 10 years, the most recent of which occurred in November 2019. In the course of studying these 290-plus evacuation events, the ARC reviewed factors such as passenger behavior, which Section 337 does not explicitly require the FAA to study.

This report includes the results of this two-part review and related FAA recommendations.

² Appendix A lists the regulations the ARC reviewed.

³ See Appendix E, Transport Airplane Crashworthiness and Ditching Working Group (TACDWG) Recommendation Report.

⁴ See Appendix D, FAA Civil Aerospace Medical Institute (CAMI) Study final report.

⁵ The NTSB did not classify many of the events the FAA and ARC reviewed as accidents or incidents according to NTSB definitions. See Title 49 of the Code Federal Regulations (Title 49) § 830.2. As a result, little data is available about these evacuation events.

Section 337 Review Results and Related FAA Recommendations

The two-part review resulted in the following general observations:

- 1. The large majority of evacuation events are successful, but areas for improvement exist.
- 2. With respect to evacuation certification of transport-category aircraft, there have been few "relevant changes to passenger demographics and legal requirements" as described in Section 337(a)(1)(C).
- 3. With respect to evacuation certification of transport-category aircraft, there have been no "relevant changes to passenger seating configurations, including changes to seat width, padding, reclining, size, pitch, leg room, and aisle width" as described in Section 337(a)(1)(D).
- 4. Many evacuations take place even though the flightcrew is aware that there is not an actual emergency.
- 5. Communication among the flightdeck and the cabin, the flightcrew and aircraft rescue and firefighting (ARFF), and flightcrew and passengers often is neither timely nor clear.
- 6. Passengers often are confused about the escape route when using exits over the wing, particularly when no escape slide is available.
- 7. With regard to assumptions and methods used in evaluating evacuation standards, no systematic process exists for gathering evacuation data from in-service events when the evacuation event is not classified as an accident, and therefore not formally investigated.⁶
- 8. With regard to assumptions and methods used in evaluating evacuation standards, regulatory standards that have prescriptive or dimensional requirements may become out of date as population demographics or technologies evolve.

While there was a noticeable increase in passenger load factor from 2002-2010, the load factor remained relatively constant from 2010-2020 when the events that the ARC

⁶ Title 49 CFR § 830.2 provides, "*Aircraft accident* means an occurrence associated with the operation of an aircraft which takes place between the time any person boards the aircraft with the intention of flight and all such persons have disembarked, and in which any person suffers death or serious injury, or in which the aircraft receives substantial damage." Given this limited definition, official, documented investigations of certain evacuation events might not occur. As a result, little data and information is available about many events.

reviewed took place. The vast majority of evacuations that occurred as a result of such events were successful.

Additional Review Items

In addition to the issues that emerged from its review of in-service information and NTSB recommendations, the ARC considered factors identified by the FAA as potentially affecting an evacuation. While Section 337 does not require this report to address these items, the FAA acknowledges various other factors the ARC considered. Table 1 lists these factors.

Table 1: Other Emergency Evacuation Factors

No.	Issue	Disposition after discussion
1	Service or emotional support animals	Not identified as an issue in any of the events reviewed. The ARC had no recommendation on this subject.
2	Passenger load factors	Not identified as an issue in any of the events reviewed. The ARC had no recommendation on this subject.
3	Seat spacing*	Evaluated by CAMI.
4	Passenger anthropometry*	Evaluated by CAMI.
5	Quantity of carry-on baggage	Observed in the events reviewed and the subject of an ARC recommendation.
6	Family groups being separated	Not identified as an issue in any of the events reviewed. The ARC had no recommendation on this subject.
7	Electronic device/entertainment distractions	Not identified as an issue in any of the events reviewed. The ARC had no recommendation on this subject.
8	Passenger age and disabilities*	Not identified as an issue in any of the events reviewed. The ARC had no recommendation on this subject.
9	Unoccupied exit seating	Not identified as an issue in any of the events reviewed. Subject of a separate report to Congress. ⁷
10	Lack of systematic data collection on evacuation events	This was a finding and recommendation by the ARC. The

⁷ See section 323 of the Act ("Exit Rows").

^{*}Consideration of this is required by statute in § 337(a)(1)

No.	Issue	Disposition after discussion
		FAA intends to implement a system to capture data regularly and use that information to assess the requirements.

The FAA determined only two of the above factors were directly relevant to the review of in-service events. These factors were: item 5 (passengers frequently take carry-on baggage in an evacuation) and item 10 (there is no systematic collection of data for evacuation events). For items 3 and 4, CAMI analyzed data from its study of the impact of seat spacing on egress.⁸ The study includes an assessment of participant anthropometry as compared with the national averages. See Appendix D, FAA Civil Aerospace Medical Institute (CAMI) Study final report.

After completing the review under Section 337 in consultation with industry experts and stakeholders, the FAA considered a number of recommendations, including those from the ARC. The FAA makes 12 final recommendations, described below.⁹

FAA Recommendation #1

Finding: Based on a review of the evacuations that occurred through over-wing exits, some evacuees do not understand where or how to egress from a wing when no escape slide is provided. A review of the applicable regulations and guidance reveals potential for improvement because, although the flightcrew shows evacuees the escape route, evacuees need additional information to transition from the wing to the ground safely.

Section 25.810(c) ("Emergency egress assist means and escape routes") addresses the creation of the escape route on the wing with respect to width and contrast ratio. Section 25.813(c)(3)(ii) addresses instructions on how to open the exit, but does not provide guidance to indicate where an evacuee should go after the exit is opened.

Section 25.810(d) mandates the installation of a means to assist evacuees if the place on the wing at which the escape route required by Section 25.810(c) terminates is more than six feet from the ground with the aircraft on the ground and the landing gear extended.

Recommendation: The FAA recommends conducting, in coordination with other aviation authorities, a review of the requirements for marking the escape routes for

⁸ The CAMI test parameters were chosen for the purpose of isolating the effects of seat size and spacing. FAA recognizes that the CAMI tests relied on able-bodied adult subjects under age 60, consistent with regulatory and ethical standards for human testing. As a result, the tests provide useful, but not necessarily definitive information, regarding the effects of seat dimensions on safe evacuations for all populations.

⁹ The FAA did not conduct a cost-benefit analysis for any recommendations included in this Report. If the FAA makes regulatory changes, the FAA envisions working with experts to develop standards, as appropriate, and completing rulemaking. As a result, final implementation of any recommendation could differ from the recommendation described in this Report.

over-wing exits in Section 25.810 to determine what actions are necessary to improve passenger recognition and allow for transition from the wing to the ground in a manner that is faster and safer than the current types of transitions.

FAA Recommendation #2

Finding: Of the 290 aircraft evacuation events the ARC reviewed, approximately 25 percent involved an aircraft at a non-normal attitude, due to the loss of one or more legs of landing gear. After reviewing the pertinent regulations and guidance, the ARC determined the condition is addressed by the regulations.

However, the ARC also discovered that guidance is unavailable regarding how airframe manufacturers should establish the aircraft adverse attitudes and exit sill heights corresponding to the loss of one or more legs of landing gear. Through its discussions, the ARC discovered that, due to the lack of FAA guidance or industry consensus standards, differences exist in the assumptions airframe manufacturers use to establish the aircraft adverse attitudes and exit sill heights.

Recommendation: The FAA recommends updating guidance for determining aircraft attitudes and measuring sill heights corresponding to the loss of one or more legs of landing gear.¹⁰

FAA Recommendation #3

Finding: Due to the lack of information on survival aspects in some of the events the ARC reviewed, it is not clear how many cases of poor communication resulted from either a failure of the communication or public address systems or difficulty in the use of communication handsets. The ARC learned that for some events, the communication system and public address systems were inoperative as a result of aircraft damage. In at least one accident, crewmembers experienced difficulty in using the communication handsets, due to unfamiliarity with them.

Some airlines use a variety of communication handset designs within their fleet. When crewmembers are under severe pressure, their lack of familiarity with a handset compromised their ability to use the communication system.

Recommendation: The FAA recommends conducting a review of Sections 25.1362 ("Electrical supplies for emergency conditions"), 25.1423 ("Public address system"), and 121.319 ("Crewmember interphone system") to ensure the regulations adequately cover all aspects of the survivability and use of flightcrew communication systems. The FAA also recommends evaluating standards for communication system handsets and considering standardization of handsets for communication systems for all aircraft types.

¹⁰ Transport Aircraft Cabin Interiors Crashworthiness Handbook (May 18, 2009), *available at* <u>https://www.faa.gov/regulations_policies/advisory_circulars/index.cfm/go/document.information/documentID/7459</u> <u>6</u>.

FAA Recommendation #4

Finding: In the aircraft evacuation events reviewed, the ARC concluded the overall performance of the escape slides was satisfactory. Therefore, the finding did not result in specific recommendations for regulatory changes to improve performance. However, when reviewing the pertinent regulations and guidance, the ARC determined that inconsistencies exist in the requirements for escape slides that are provided for non-over-wing and over-wing exits.

Through its discussions, the ARC determined that while there are inconsistencies in the requirements, airframe manufacturers and escape slide suppliers consistently demonstrate compliance for non-over-wing and over-wing escape slides. The guidance AC 25-17A provides also suggests consistency should exist in the means to comply with Section 25.810(a)(1) and (d).

Recommendation: The FAA recommends considering revisions to Section 25.810(d) to make the requirements for off-wing assist means (escape slides) consistent with those in Section 25.810(a), which applies to assist means used at non-over-wing exits.

FAA Recommendation #5

Finding: The FAA promulgated requirements for emergency lighting in 1967. The requirement for illumination level for exit signs and for cabin emergency lighting on transport-category aircraft has not changed since this amendment.

The illumination technologies used 40 years ago, such as incandescent lighting, are different from the technologies used today, such as light emitting diodes. The industry has evolved, without any regulatory changes, and all aircraft delivered today have an emergency lighting system and illuminated exit signs with a performance well above the minimum requirements. In many cases, lighting is now an order of magnitude brighter. The same is true for evacuation slide lighting.

Improving the required levels of minimum illumination would be an effective way to achieve an effective level of performance of state-of-the-art emergency lighting systems, which the FAA has recently certified for installation on large aircraft. Such improvement would not burden the industry, as existing systems still would be compliant. Moreover, doing so would prevent an applicant for a new aircraft type from designing an emergency lighting system with a questionable performance level.

Because the applicable requirement already provides for dispatch relief, the FAA considered whether amending the standards would reduce the existing flexibility that dispatch relief affords. Given that the goal is to neither go beyond what exists today, nor mandate a retrofit, increasing the standards would not prompt a new burden or remove flexibility.

Recommendation: The FAA recommends examining the existing requirements applicable to emergency lighting systems of transport category airplanes to determine whether the FAA should mandate higher illumination levels consistent with current state-of-the-art lighting systems.

FAA Recommendation #6

Finding: Of the 290 aircraft evacuation events the ARC reviewed, approximately 16 percent involved evacuations using Type III over-wing exits, which Section 25.807(a)(3) defines, in part, as "a rectangular opening of not less than 20 inches wide by 36 inches high with corner radii not greater than seven inches, and with a step-up inside the airplane of not more than 20 inches." The ARC observed that when the Type III exit is a removable hatch, persons using the hatch did not dispose of the hatch out of the egress path of evacuees in a consistent manner, although Section 25.813(c)(iii) requires placards to indicate an appropriate location to place the hatch after removal. Placing the hatch in the Type III exit area—either on seats adjacent to the exit, in the passageway leading to the exit, or on the wing—potentially increases the difficulty of egress through the Type III exit or introduces an obstacle in the escape route on the wing required by Section 25.810(c). Such difficulty might delay evacuation.

With Certification Specification (CS) 25.813, amendment 9, the European Union Aviation Safety Authority (EASA) introduced the concept of the Automatically Disposable Hatch (ADH).¹¹ When this hatch is fully opened, it automatically must go to a position that will not reduce the size of the exit opening or the passageway(s) leading to the exit below their minimum required dimensions. It also must not obstruct egress from the exit via the escape route specified in EASA CS 25.810.

Section 25.813(c)(3)(iii) ("Emergency exit access") states, "if the exit is a removable hatch, state the weight of the hatch and indicate an appropriate location to place the hatch after removal." In comparison, EASA CS 25.813(c)(6) states:

Each Type III exit must be designed such that when operated to the fully open position, the hatch/door is automatically disposed so that it can neither reduce the size of the exit opening, the passageway(s) leading to the exit, nor the unobstructed space specified in sub-paragraph I(2)(ii) of this paragraph, to below the required minimum dimensions. In the fully open position it must also not obstruct egress from the exit via the escape route specified in CS 25.810(c).

Recommendation: The FAA recommends reviewing Section 25.813(c) further to determine whether it should harmonize the regulation with EASA CS 25.813(c) or whether the FAA can accomplish the objective of EASA CS 25.813(c) by other means.

FAA Recommendation #7

Finding: Within the accident set reviewed, the ARC observed at least two common negative trends related to flightcrew operation before or during the initiation of the emergency evacuation:

¹¹ EASA Certification Specifications For Large Aeroplanes CS-25 Amendment 9 (August 5, 2010), *available at* <u>https://www.easa.europa.eu/sites/default/files/dfu/CS-25%20Amendment%209.pdf</u>.

- The complexity of applicable Non-Normal Checklist(s) and the Emergency Evacuation Checklist led to delays in rendering the aircraft safe for the initiation or completion of the emergency evacuation.
- The physical execution of an emergency evacuation (exiting the aircraft) is challenging.

The ARC determined many of the evacuations it studied could have occurred more efficiently and expeditiously if crewmembers had additional training concerning emergency evacuation scenarios.

Recommendation: The FAA recommends completing research and promoting essential actions for crewmembers to perform during an actual or potential emergency evacuation scenario and, based on the results of this review, as appropriate, issue guidance for:

- 1. Aircraft manufacturers to review and revise, as necessary, the Emergency Evacuation Checklist to ensure the actions included on the Checklist are logical, necessary, and appropriately ordered.
- 2. Aircraft operators to-
 - Revise the applicable Emergency Evacuation Checklist to align with manufacturer guidance;
 - Revise procedures to align with industry best practices and FAA research, as described above;
 - Update emergency procedures to remove ambiguity concerning the decision to initiate, continue, or stop an emergency evacuation;
 - Ensure appropriate crewmembers complete initial and recurrent emergency evacuation training incorporating the findings of the FAA's review.

FAA Recommendation #8

Finding: In 18 of the 290-plus events reviewed, many of which occurred recently, operators decided to use the emergency escape systems to unload the aircraft in a non-emergency manner. These non-urgent evacuations often are labeled as "rapid disembarkations." The use of escape systems that are designed to unload in urgent situations to unload the aircraft at a modest rate poses safety concerns. Operators might intend this form of evacuation to minimize the number of injuries that might arise from the use of slides during events that present, in the judgment of the flightcrew, a less than imminent threat to the health and safety of the aircraft's occupants, or there may be other reasons for these rapid disembarkations. Unfortunately, the reports of these incidents, which generally are superficial because these evacuations rarely lead to full investigations, lack sufficient detail of underlying factors. These evacuations generally occur away from the gate and do not involve the full and aggressive use of crewmember commands and emergency egress equipment. This category of events occurs frequently, indicating the need to improve the FAA's understanding of the circumstances and decision-making involved.

Recommendation: The FAA recommends that, in coordination with other aviation authorities and aircraft accident investigative agencies, it collect, catalogue, and analyze non-urgent evacuations to improve its understanding of the decision-making processes that lead to these events. Based on the results of this recommended review, the FAA might issue guidance to inform potential improvements to operator procedures.

FAA Recommendation #9

Finding: In its June 2000 safety study titled <u>Emergency Evacuation of Commercial</u> <u>Airplanes</u>, the NTSB stated passengers attempting to take their carry-on baggage during an evacuation interrupted the flow of the evacuation by stopping to retrieve bags from overhead bins. The report also stated that flight attendants reported that they attempted to take carry-on bags from passengers before exiting an aircraft during an emergency. Subsequent accident investigations by the NTSB indicate concern about passengers taking carry-on baggage with them during an emergency evacuation. The ARC's review of 290 evacuation events noted several examples of passengers retrieving carry-on baggage during an evacuation. However, many reports that the ARC reviewed lacked details, such as information about baggage.

No clear examples existed in the accidents the ARC reviewed that noted a measured delay in the evacuation time due to passengers taking carry-on bags with them during the evacuation. Nonetheless, the FAA recognizes that delays that result from passengers retrieving carry-on baggage could introduce risk.

Some air carriers' pre-flight safety briefings currently include statements reminding passengers that in the event of an emergency, passengers should leave all carry-on baggage on the aircraft, but some briefings do not include these statements.

Recommendation: Guidance or oversight by the FAA should address the lack of uniformity in instructions about taking carry-on baggage during an emergency. As an unplanned emergency evacuation can occur either on takeoff or landing, improved briefings should apply to both pre-takeoff and pre-landing announcements.

The FAA recommends revising Advisory Circular 121-24D, titled "Passenger Safety Information Briefing and Briefing Card" to include a new paragraph recommending that pre-flight safety announcements and pre-landing safety announcements include instructions that all carry-on baggage is left on the aircraft if an emergency occurs during either takeoff or landing.¹²

FAA Recommendation #10

Finding: Of the aircraft evacuation events the ARC reviewed, up to eight of them occurred or began with at least one engine running. The FAA and EASA have long considered engines running during an emergency evacuation to be a foreseeable event. As a result, various means of compliance (MOC) issue papers and certification review items have addressed the problem of the engine running as part of the certification of

¹² <u>Passenger Safety Information Briefing and Briefing Cards</u> (Mar. 5, 2019), *available at* <u>https://www.faa.gov/documentLibrary/media/Advisory_Circular/AC_121-24D.pdf</u>.

escape slides positioned in close proximity to an engine inlet. The FAA's process for reviewing such MOC issue papers and certification review items includes evaluating airframe and escape slide manufacturers' demonstrations of the escape slide. During this review, the FAA confirms that the mechanism provides for safe evacuation in a 25-knot wind combined with the effects of the engine running at ground-idle. EASA recently adopted an explicit requirement and associated guidance in CS 25.810, amendment 18, meaning the current FAA rule is not consistent with CS 25.810.

Recommendation: The FAA recommends reviewing Section 25.810(a)(1)(iv) to determine whether it should require the 25-knot wind standard be combined with the effects of an engine running at ground idle for the certification of an escape slide in close proximity to the engine inlet. The FAA may also examine other means to fulfill this intent.

FAA Recommendation #11

Finding: As discussed above, many evacuation requirements are intended to address scenarios for which a straightforward performance standard is not readily available. In those cases, the requirements often specify dimensions meant to address both the demographics and anthropometry of the flying public, as well as situations too hazardous to test with human subjects. Examples of these requirements include aisle width, passageway dimensions, exit opening sizes, and the prescriptive standards for flight attendant staffing. The FAA intended these requirements to provide adequate provisions for egress, considering a range of occupant sizes, under varying conditions where rapid egress is essential, e.g., when a fire occurs or the aircraft is not on all its landing gear. Due to the difficulty in maintaining standardization and evolving demographics, the FAA has not characterized requirements based on dimensions as performance standards. In addition, guidance exists for certain dimension parameters that are based on the anthropometry of the population at a given time (e.g., flight attendant seat size). Such guidance would benefit from a periodic review against the current population.

Recommendation: The FAA recommends implementing a process for periodic review of evacuation-related standards that are based on demographics and anthropometry, such that as those characteristics evolve, the FAA can anticipate the need for changes to the requirements and update the requirements when necessary. This includes regulatory requirements such as those for aisle width and exit size, as well as guidance for dimensions of seat and assist spaces.

FAA Recommendation #12

Finding: Collection of specific information from investigations of accidents or incidents will prompt improvements to aviation safety. Despite the ability to use resources available to the NTSB, the ARC found it difficult to obtain specific details regarding many of the 290 evacuation events. For many of the events, official investigative reports were unavailable and the events were referenced only in the media. It is unclear whether this lack of information is because the relevant authority had not completed its investigation or the relevant authority had not initiated an investigation. If the event did

not rise to the level of an accident as defined by the NTSB, little data was available. Safety studies that have the goal of preventing accidents and incidents and improving the survivability of occupants often rely on detailed information from investigative reports.

The ARC would have benefited from complete documentation of the 290 evacuation events and the FAA would benefit from information and analysis of actual or potential safety deficiencies. Additional and detailed information also would support future studies regarding aircraft evacuation safety certification and procedures. Multiple resources exist to support uniform collection of information in the United States and abroad.

Both the International Civil Aviation Organization (ICAO) and the NTSB have tools and recommendations to collect information missing in most of the events. For example, ICAO uses the <u>Manual on the Investigation of Cabin Safety Aspects in Accidents and Incidents (Doc 10062)</u> to encourage the uniform application of the Standards and Recommended Practices contained in Annex 13, particularly regarding accident survival aspects. Similarly, the NTSB encourages uniform collection of information and investigations to improve transportation safety and provides a suggested template for collecting information related to survival factors. However, neither of these tools applies if no formal investigation occurs.

Recommendation: The FAA recommends using available data-gathering tools to work with organizations, companies, and individuals to improve evacuation certification and procedures through comprehensive data collection and analysis. Additional data will help identify survival factors in aviation accidents and incidents involving evacuation and will contribute to the periodic review of relevant requirements.

Conclusion

The overall level of safety and likelihood of survivability in events involving evacuations is very high. Based on available data, there are approximately 30 evacuation events per year worldwide out of more than 10 million scheduled passenger flights per year in the U.S. alone. No evacuation-related fatalities in the U.S. occurred during the ten-year period covered by the ARC's review.¹³ Due to regulatory advancements and improvements in materials and training, the safety of commercial aircraft has improved with regard to evacuation and occupant protection. Nonetheless, the FAA recognizes that the factors affecting evacuation are continually evolving and several areas for improvement exist.

¹³ The ARC completed its review in March 2020.

Appendix A: Evacuation-Related Regulatory Requirements and **Advisory Material**

Section 25.561(c)(1)(iii) and (d) "General"

Section 25.562(c)(8), "Emergency landing dynamic conditions." Guidance: AC 25.562-1B, "Dynamic Evaluation of Seat Restraint Systems and Occupant Protection on Transport Aircrafts"

Section 25.735(g), "Brakes and braking systems."

Section 25.793, "Floor surfaces."

Section 25.801, "Ditching."

Section 25.803, "Emergency evacuation." Guidance: AC 25.803-1A, "Emergency Evacuation Demonstrations"

Appendix J to Part 25—Emergency Evacuation

Section 25.807, "Emergency exits."

Section 25.809, "Emergency exit arrangement."

Section 25.810, "Emergency egress assist means and escape routes."

Section 25.811, "Emergency exit marking."

Section 25.812, "Emergency lighting."

Guidance: AC 25.812-1A, "Floor Proximity Emergency Escape Path," and AC 25.812-2, "Floor Proximity Emergency Escape Path Marking Systems Incorporating Photoluminescent Elements"

Section 25.813, "Emergency exit access."

Section 25.815, "Width of aisle."

Section 25.817, "Maximum number of seats abreast."

Section 25.851(b)(2), "Fire extinguishers."

Section 121.291, "Demonstration of emergency evacuation procedures."

Appendix D to Part 121—Criteria for Demonstration of Emergency Evacuation **Procedures Under Section 121.291**

Section 121.309, "Emergency equipment."

Section 121.310, "Additional emergency equipment."

Section 121.311, "Seats, safety belts, and shoulder harnesses."

Section 121.319, "Crewmember interphone system."

Section 121.391, "Flight attendants."

Section 121.393, "Crewmember requirements at stops where passengers remain on board."

Section 121.394, "Flight attendant requirements during passenger boarding and deplaning."

Section 121.397, "Emergency and emergency evacuation duties."

Section 121.417, "Crewmember emergency training."

Section 121.421, "Flight attendants: Initial and transition ground training."

Section 121.570, "Airplane evacuation capability."

Section 121.571, "Briefing passengers before takeoff."

Section 121.585, "Exit seating."

Advisory Circulars (ACs):

AC 25-17A	Transport Aircraft Cabin Interiors Crashworthiness Handbook
AC 25.562-1B	Dynamic Evaluation of Seat Restraint Systems and Occupant
	Protection on Transport Aircrafts
AC 25.785-1B	Flight Attendant Seat and Torso Restraint System Installations
AC 25.803-1A	Emergency Evacuation Demonstrations
AC 25.807-1	Uniform Distribution of Exits
AC 25.812-1	Floor Proximity Emergency Escape Path Marking
AC 25.812-2	Floor Proximity Emergency Escape Path Marking Systems
	Incorporating Photoluminescent Elements
AC 120-47	Survival Equipment for use in Overwater Operations
AC 120-48A	Communication and Coordination Between Flightcrew Members
	and Flight Attendants
AC 121-24D	Passenger Safety Information Briefing and Briefing Cards
AC 121-29B	Carry-On Baggage

Appendix B: ARC Recommendations that Did Not Result in Action

EES-1. The ARC recommends the FAA establish a working group to document cause(s) for smoke/fume issues and develop corrective actions that will prevent or minimize smoke/fume events and consider effects on passengers as well (to the extent that it affects evacuation).

<u>FAA Assessment:</u> Some events involving smoke/fume issues might lead to evacuations. The FAA already has ongoing efforts to assess in-flight smoke/fume events, for their primary effects on occupants.

EES-6. The ARC recommends the FAA review the Continuous Analysis and Surveillance System data and other data sources and determine if the fire detection system failure rate warrants a corrective action plan.

<u>FAA Assessment:</u> The FAA has ongoing research efforts to explore improved fire detection systems. Because a fire detection system must detect every fire (i.e., avoid any failure to detect a fire), and because the probability of a fire is extremely low, there will always be a greater number of false alarms than actual fires. The FAA continues to work with industry to establish criteria for improved fire detectors.

EES-10. The ARC recommends the FAA ensure flight attendants who conduct an evacuation demonstration for an original equipment manufacturer use emergency evacuation procedures valid for foreseeable evacuation scenarios.

<u>FAA Assessment:</u> This is already part of the FAA's certification and operational approval process.

EES-12. The ARC recommends the FAA evaluate the staffing requirements of § 121.391 to determine if any updates are needed, including whether to amend § 121.391(a).

<u>FAA Assessment:</u> This review was essentially conducted during the ARC's work, and did not identify current flight attendant staffing is inadequate. However, in keeping with the FAA's action to periodically assess prescriptive standards, the FAA will assess the requirements for flight attendant staffing on a regular basis.

EES-13. The ARC recommends the FAA revise AC 121-24D Appendix 1(6)(a)2, "Exit Seating."

<u>FAA Assessment:</u> The FAA will submit a separate report to Congress that addresses this subject to satisfy Section 323 of the Act ("Exit Rows").

EES-22. The ARC recommends the FAA adopt the sub-team 4 (Equipage) recommendations in the TACDWG report to the FAA, dated September 20, 2018, pertaining to the above items and the recommendation pertaining to the emergency equipment and its associated guidance material.

<u>FAA Assessment:</u> The FAA's review and process of the Crashworthiness and Ditching Working Group's recommendations is underway and no separate actions are required.

EES-5. The ARC recommends the FAA amend AC 150/5210-17C, section 1.3.6 "Training Curriculum (Application of Extinguishing Agents)."

EES-14. The ARC recommends the FAA establish a universal designated emergency radio frequency (such as 121.500) at all airports certified under 14 CFR part 139 and amend AC 150/5210-7D (or current revision) to ensure flightcrew, ARFF personnel, and air traffic control personnel are aware of its designation.

EES-23. The ARC recommends the FAA amend § 139.317 to require a mobile stair truck vehicle with sufficient reach to aircraft cabin doors to allow safe and organized deplaning of passengers and crew and/or to allow rapid entry into aircraft by fire suppression and rescue personnel at all § 139.315 Index B, C, D and E airports.

EES-24. The ARC recommends the FAA act on the recommendations contained in the ARFF Requirement Working Group (ARFFRWG) and ARFF Working Group reports and National Fire Protection Association (NFPA) Standard 403.

EES-25. The ARC recommends the FAA modernize ARFF services at U.S. airports by amending and updating § 139.315, "Aircraft rescue and firefighting: Index determination;" § 139.317, "Aircraft rescue and firefighting: Equipment and agents;" and § 139.319, "Aircraft rescue and firefighting: Operational requirements." The ARC also recommends the FAA review the ARFFRWG final report submitted to the FAA in March 2004 and incorporate relevant NFPA Standards (see below) as they pertain to ARFF services.

EES-26. The ARC recommends the FAA consider including cargo operations as part of the overall airport response to an aircraft accident as applicable to 14 CFR part 139 to ensure one level of safety for all occupants onboard cargo operations.

<u>FAA Assessment:</u> Recommendations EES-5, -14, and -23 through -25 all pertain to ground-based Aircraft Rescue and Fire Fighting. Recommendation EES-14 also involves air traffic communications. Although these issues arose from the ARC's review of in-service events, the ARC membership consisted of aircraft design, certification, and operations experts, as per the direction in Section 337 of the Act. Thus, the makeup of the ARC did not fully represent the ARFF community. While these recommendations may have merit, further staffing is required to assess the relative benefits of the recommendations, in the context of other safety initiatives, and the impact that implementation of these recommendations would have.

Appendix C: The Emergency Evacuation Standards Aviation Rulemaking Committee (ARC) Final Report¹⁴

Emergency Evacuation Standards Aviation Rulemaking Committee Final Report

May 20, 2020

¹⁴ A copy of the ARC Final Report is available at https://www.faa.gov/regulations_policies/rulemaking/committees/documents/

Appendix D: Civil Aerospace Medical Institute (CAMI) Final Report¹⁵



DOT/FAA/AM-21/01 Office of Aerospace Medicine Washington, DC 20591

Effects of Airplane Cabin Interiors on Egress I: Assessment of Anthropometrics, Seat Pitch, and Seat Width on Egress

David B. Weed Melissa S. Beben David J. Ruppel Kelly J. Guinn Susan M. Jay

Civil Aerospace Medical Institute Federal Aviation Administration Oklahoma City, OK 73125

January 2021

Final Report

¹⁵ A copy of the CAMI Final Report is available at https://www.faa.gov/data_research/research/med_humanfacs/oamtechreports/2020s/2022/

Appendix E: Transport Airplane Crashworthiness and Ditching Working Group (TACDWG) Final Report¹⁶

Octob	er 22, 2018
Ms. Li	
	or, Office of Rulemaking
_	aated Federal Official for the Aviation Rulemaking Advisory Committee al Aviation Administration
	dependence Avenue, SW
Washi	ngton, DC 20591
RE: Tra	ansport Airplane Crashworthiness and Ditching Working Group Recommendation Report;
Appro	ved Direction of ARAC at September 20, 2018, Meeting
Dear M	As. Liu,
Attach	ed is the Recommendation Report of the Transport Airplane Crashworthiness and Ditching
	ng Group (TACDWG), a Working Group established under the Transport Airplane and Engine (TAE)
	mmittee. This report was approved by the Aviation Rulemaking Advisory Committee (ARAC) on nber 20, 2018, in accordance with the following stipulations:
1.	Pages 2-3 of the report submitted to ARAC prior to the September 20, 2018, meeting were
	directed by ARAC to be removed.
2.	The record was ordered to be kept open until October 20, 2018, to allow for the Association of
3	Flight Attendants (AFA) to submit a dissent to the report's Executive Summary. The AFA's dissent was ordered to be inserted into the report directly after the report's Executive
-	Summary.
	confirmed the actions directed by ARAC have been followed, therefore, on behalf of the ARAC
	ers, please accept the attached TACDWG Recommendation Report and forward it to the relevant
	Im offices within the Federal Aviation Administration (FAA). Please also accept the TACDWG's as completion of its tasking, See 80 Fed. Reg. 31946 (June 4, 2015).
Please	do not hesitate to contact me with any questions. Thank you very much.
Sincer	ely yours,
\sim	Herry
\geq	July
	A. Rose
ARAC	Chair
cc:	David Oord, ARAC Vice Chair
	Kevin Davis, Boeing, TACDWG Chair
	Keith Morgan, Pratt & Whitney, TAE Chair
	Chris Witkowski, Association of Flight Attendants, ARAC Member

¹⁶ A copy of the TACDWG Report is available at

https://www.faa.gov/regulations_policies/rulemaking/committees/documents/media/ARAC-TACDWG_FAA_Report-Final_September20_2018ARAC%20W%20AFA%20DISSENT.pdf.

Exhibit B

Filed: 04/04/2022



Federal Aviation Administration

DOT/FAA/AM-21/01 Office of Aerospace Medicine Washington, DC 20591

Effects of Airplane Cabin Interiors on Egress I: Assessment of Anthropometrics, Seat Pitch, and Seat Width on Egress

David B. Weed Melissa S. Beben David J. Ruppel Kelly J. Guinn Susan M. Jay

Civil Aerospace Medical Institute Federal Aviation Administration Oklahoma City, OK 73125

January 2021

Final Report

NOTICE

This document is disseminated under the sponsorship of the U.S. Department of Transportation in the interest of information exchange. The United States Government assumes no liability for the contents thereof.

This publication and all Office of Aerospace Medicine technical reports are available in full-text from the Civil Aerospace Medical Institute's publications website: (http://www.faa.gov/go/oamtechreports)

Technical Report Documentation Page

reclinical Report Documentation Fage				
1. Report No. DOT/FAA/AM-21/01	2. Government Accession No.		3. Recipient's Catalog No.	
4. Title and Subtitle			5. Report Date	
Effects of Airplane Cabin Interior	at of	January 2021 6. Performing Organization Co	ode	
Anthropometrics, Seat Pitch, and	11 01	***************************************		
7. Author(s)	Sear Whath on Egress		8. Performing Organization R	eport No.
Weed, D.B., Beben M.S., Ruppel	, D.J., Guinn, K.J., Jay, S	.M.		
9. Performing Organization Name and Address	atituta		10. Work Unit No. (TRAIS)	
FAA Civil Aerospace Medical In P.O. Box 25082	stitute		11. Contract or Grant No.	
Oklahoma City, OK 73125			The contract of Grant Pro-	
12. Sponsoring Agency name and Address			13. Type of Report and Period	l Covered
Office of Aerospace Medicine				
Federal Aviation Administration				
800 Independence Ave., S.W.				
Washington, DC 20591			14. Sponsoring Agency Code	
15. Supplemental Notes				
16. Abstract				
10. Adstract				
Within the Federal Aviation Adm	inistration (FAA) Reauth	orization Act	of 2018, Pub. L. No. 1	15-254 § 577,
Congress required that "the Ad	ministrator of the Federal	Aviation Adr	ninistration shall issue	regulations
that establish minimum dimensio	ns for passenger seats on	aircraft operat	ed by air carriers in int	terstate air
transportation or intrastate air transportation	nsportation, including mir	nimums for sea	at pitch, width, and len	gth, and that
are necessary for the safety of pas	ssengers." This research p	roject was dev	veloped to provide info	ormation to
rule-makers within the FAA to m	eet this requirement.			
A total of 775 participants were re-	ecruited to assist with me	eting two resea	arch objectives: first, to	o determine
what percentage of the American	population, based on antl	nropometric m	easurements, would be	e unable to sit
in transport airplane passenger se	ats at the currently narrow	vest width and	even narrower seat pit	tch. The
second objective was to determin	e the effect of seat pitch a	nd seat width	on individual egress tin	me. The
study included 718 participants as	ssigned to 12 groups who	participated in	n up to four evacuation	is from the
FAA's Flexible Aircraft Cabin Si	mulator (FlexSim), with	various seat pi	tch and width combina	tions.
Based on this study's results, curr	ently flying seat pitches u	sing seats of s	imilar size or smaller t	than those
used in this project can accommo	date and not impede egre	ss for 99% of t	the American population	on. This
project also concluded that, simila	ar to previous evacuation	research, as lo	ng as ergonomic minii	mums are
maintained, the transport airplane	's interior configuration, i	ncluding seat	pitch and width, has no	ot been
shown to influence evacuations.	-			
17. Key Words		18. Distribution Stat	rement	
Evacuation, Seat Pitch, Anthropomet	trics	Document is available to the public through the		
			Internet:	-
		http://www.	faa.gov/go/oamtechre	eports/
19. Security Classif. (of this report)	20. Security Classif. (of this page)		21. No. of Pages	22. Price
Unclassified	Unclassified	1	68	
				I

ACKNOWLEDGMENTS

Research reported in this paper was conducted under the sponsorship of the Federal Aviation Administration (FAA) Office of Aerospace Medicine (AAM) and the FAA Aircraft Certification Service (AIR). This project was accomplished by the Aerospace Medical Research Division, Protection and Survival Branch, Engineering Sciences Section, Cabin Safety Research Team (AAM-632), at the FAA Civil Aerospace Medical Institute.

Please address questions or comments to the Principal Investigator, David B. Weed, Team Coordinator and Human Factors Research Specialist, Cabin Safety Research Team (AAM-632), P.O. Box 25082, Oklahoma City, OK 73125.

The authors wish to thank the following FAA employees who joined with the Cabin Safety Research Team to form project staff essential to accomplish the seemingly endless tasks that make up a research project with human participants:

Roni Anderson, Jeff Ashmore, Alicia Bean, Valerie Bell, Erin Bonin, Dotti Call, Kacey Cliburn, Racquel Crisp, Tami Davis, DK Deaderick, Rick Deweese, Kelene Fercho, Ashley Griffin, Ian Hellstrom, Christy Hileman, Heather Hunn, Cammey Kasper, Kristi Kraft, Joseph Mandella, Ronnie Minnick, David Moorcroft, Susan Munster, Scott Nicholson, Jason Nigh, Stephanie Norwood, Leah Olson, Daniel Outon, Donneen Parrott, Zachary Perkins, Sunday Saenz, Shannon Salinsky, Lori Samuel, Valerie Skaggs, Mohammad Siddiki, Amanda Taylor, Kristi Thompson, Crystal Trammel, Anthony Tvaryanas, Hilary Uyhelji, Debra Yarbrough, Stacey Zinke-McKee.

The authors would also like to thank Maria Teresa Cook, Giff Beuker, Janice Hatton-Santiago, Jenny Briganti, Katie Denis, Megan Murphy, Corrine Leara, and United Airlines for their dedication to service and the safety of the flying public, and by providing our evacuations with the extra level of safety and realism that made our research project successful.

The authors wish to thank the IZone team, Derek Ferguson and Richard Butler, at the Civil Aerospace Medical Institute for providing audio, video, and still media coverage of the project detailed herein.

The authors would also like to thank the staff of SGC²³ for their work acquiring and organizing the human research participants who agreed to take part in this project.

We could not have done this without all of you.

Rev	Description of Change	Effective Date
0	Final draft approved through AAM-1. Report number 21/01 assigned.	1/12/2021
1	Pg 42: added footnote. Pg 43, 1 st paragraph: fixed typo	2/16/2022
2	Abstract: changed paraphrase to direct quote. Acknowledgements: fixed typo. Pg 1, 1 st paragraph: changed paraphrase to direct quote. Pg 1, 1 st paragraph: removed wordiness. Pg. 1, 2 nd paragraph: removed wordiness. Pg. 44, Conclusions, 2 nd paragraph: removed wordiness for clarity. Appendix F-1, 1 st paragraph: fixed typo	3/17/2022

REVISION HISTORY

TABLE OF CONTENTS

ACKNOWLEDGMENTSiii
REVISION HISTORY iv
TABLE OF CONTENTS
Table of Tables vii
Table of Figures viii
Introduction1
Seat Pitch vs. Available Space1
Expanding American Body Size4
Methods
Experimental Design7
Facilities, Materials, and Staff8
Location and Buildings8
Experimental Seat Mock-up9
Flexible Aircraft Cabin Simulator11
Measurement Equipment13
Recording Equipment and Video15
General16
Staff19
Participants
Procedure20
Measurement/Variable Definitions
Testing Procedure
Data Reduction/Analysis25
Results
Demographics
Overall:
Females:
Males:28
Anthropometrics
General Population:
Experimental Seating Self-Report Questionnaire/Ability to Sit in Experimental Seating
Group Egress Times

Individual Egress Times	
Individual Egress Times - Interaction of Seat Pitch and Seat Width	
Individual Egress Times – Main Effect of Seat Pitch	
Individual Egress Times – Main Effect of Seat Width	40
Discussion	40
Demographics and Anthropometrics	41
Seat Dimensions and Egress	42
Limitations	43
Conclusions	44
References	45

Table of Tables

Table 1: Total Number of Participants per Age Group	. 27
Table 2: Participant Reported Education Level	
Table 3: Number of Female Participants per Age Group	28
Table 4: Female Participant Reported Education Level	
Table 5: Number of Male Participants per Age Group	
Table 6: Male Participant Reported Education Level	
Table 7: Anthropometric Measurement Descriptive Statistics (Overall Group)	
Table 8: Female Participant Anthropometric Descriptive Statistics	
Table 9: Female Anthropometrics Percentile Statistics	
Table 10: Male Participant Anthropometric Descriptive Statistics	
Table 11: Male Participant Anthropometric Percentile Statistics	
Table 12: NHANES Overall Group Anthropometric Descriptive Statistics.	
Table 13: Female NHANES Anthropometric Percentiles	
Table 14: Male NHANES Anthropometric Percentiles	
Table 15: Comparison of similar NHANES and Study anthropometrics with Delta.	
Table 16: Anthropometrics of Participants Unable to Sit in the 28-inch (71.12 cm) Seat Pitch	
Mock-up.	34
Table 17: Responses to "On a scale of 1 (very difficult) to 5 (very easy), how easy was it to ge	t
in to seat number 5 (middle row, middle seat)?"	
Table 18: Responses to "On a scale of 1 (very difficult) to 5 (very easy), how easy was it to ge	t
out of seat number 5 (middle row, middle seat)?"	35
Table 19: Responses to "On a scale of 1 (very uncomfortable) to 5 (very comfortable), how	
would you rate seat number 5 (middle row, middle seat)?"	35
Table 20: Responses to "On a scale of 1 (very difficult) to 5 (very easy) how difficult do you	
think it would be for you to get out of seat number 5 (middle row, middle seat) quickly?"	35
Table 21: Responses to "On a scale of 1 (very unsafe) to 5 (very safe), how safe do you think	
seat number 5 (middle row, middle seat) would be to use on a short (30 to 120 minute) flight?"	"36
Table 22: Responses to "On a scale of 1 (very unsafe) to 5 (very safe), how safe do you think	
seat number 5 (middle row, middle seat) would be to use on a longer (2 hour+) flight?"	. 36
Table 23: Overall Group Egress Times (in seconds) by Test Day and Egress Trial Order	. 37
Table 24: Adjusted Group Egress Times (in seconds) by Test Day and Egress Trial Order	. 37
Table 25: First Testing Matrix Groups by Seat Pitch and Seat Width Combinations	. 37
Table 26: Second Testing Matrix Groups by Seat Pitch and Seat Width Combinations	38
Table 27: RM-ANCOVA: Interaction of Seat Pitch and Seat Width on Individual Egress Time	S
	39
Table 28: RM-ANCOVA: Main Effect of Seat Pitch on Individual Egress Times	40
Table 29: RM-ANCOVA: Main Effect of Seat Width on Individual Egress Times	40

Table of Figures

2
3
)
l
2
3
1
5
7
7
3
3
)

Effects of Airplane Cabin Interiors on Egress I: Assessment of Anthropometrics, Seat Pitch, and Seat Width on Egress

Introduction

Within the Federal Aviation Administration (FAA) Reauthorization Act of 2018, Pub. L. No. 115-254 § 577, Congress required "...the Administrator of the Federal Aviation Administration shall issue regulations that establish minimum dimensions for passenger seats on aircraft operated by air carriers in interstate air transportation or intrastate air transportation, including minimums for seat pitch, width, and length, and that are necessary for the safety of passengers.". This requirement came after many years of passenger advocacy groups calling on the FAA to do the same, with the rationale that the American public's physical dimensions have been getting larger and that seat size and available seated space (i.e., seat pitch) has been reduced. The FAA and the aviation industry have conducted a considerable amount of research on airplane evacuations; however, none of the research specifically focused on what effect airplane seat dimensions throughout the cabin may have on evacuation speed and safety. Indeed, one of the primary conclusions about airplane cabin interior factors and their effect on evacuations from the last major FAA evacuation research project involving human participants was that as long as ergonomic minimums were maintained, the effects of the interior cabin configuration leading to the exits were minimal (McLean et al., 2002). The McLean et al. (2002) project specifically addressed the interior cabin configuration adjacent to the type-III overwing exit; however, their conclusions have been extended to the rest of the aircraft cabin in arguments about why minimum seat size standards or spacing are not needed. Given the Congressional mandate, it was determined that more information was required to better inform rule-makers on how changes to seat dimensions or available space may affect evacuation speed and safety and to provide data on how anthropometric (i.e., physical size and dimensions) changes in the American population may affect the ergonomic minimums required within the airplane cabin.

This research project had two objectives to address the Congressional mandate as noted above. The first objective was to determine the percentage of the American population for whom ergonomic minimums are being violated at the lowest average seat spacing, and the percentage affected if that spacing was further reduced. Second, to determine what, if any, effect various seat pitch and width configurations have on the speed of a simulated airplane evacuation.

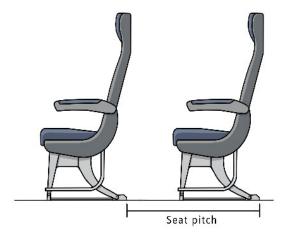
Seat Pitch vs. Available Space

A common misconception about the available occupiable space for a passenger onboard a transport category airplane involves the seat pitch dimension and how it relates to the available occupiable space. Seat pitch is the distance between a single point on an airplane seat (reference seat) to the same point on the airplane seat forward or aft of the reference seat, typically a fixed

point such as the aft foot or fitting where the seat attaches to the airplane floor (Figure 1). Seat pitch has become the focal point of public interest because, as seat pitch decreases, so apparently does the available occupiable space, and comparing the average seat pitch of the 1980s to the 2010s, there is a trend for decreasing seat pitch. However, the perception that less seat pitch equates to less space for passengers has a flawed underlying assumption that other seat dimensions have remained unchanged, which they have not.

Figure 1

Seat Pitch Measurement Diagram

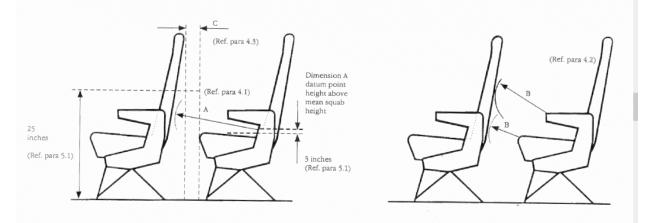


A comparison of airplane passenger seats from the mid-1900s to the 2000s reveals many physical differences that mirror changes in regulations, testing, and available materials and technology. These changes include seat leg placement and attachment points, the type and weight of structural materials used in seat construction, and the material for and thickness of the cushions on airplane seats. These changes were made to increase passenger safety and survivability in the event of an aircraft accident, and some of these changes resulted in seats that provide a high level of passenger safety while taking up less space and reducing the weight of the seat (Freed, 2013). Therefore, seat pitch (essentially the distance from one seat to the next) may stay the same, while differently designed seats offer more or less available occupiable space to the passenger. In addition to seat pitch, there is a more precise (if less intuitive) series of airplane seat measurements developed by the United Kingdom Civil Aviation Authority (UK CAA), which better defines the true variables of interest for determining the available occupiable space of an aircraft seat of any pitch. UK CAA airworthiness notice 61 (AN-64) describes these seat measurements as Dimensions A, B, and C (UK CAA, 1988). AN-64 defined Dimension A as measuring at the level approximately three inches above the seat cushion, the distance between the seat back and the back of the seat, or any fixed object in front of the seat. Dimension B was defined as the minimum distance between a seat and the back of the seat or other fixed

object in front of the seat. Dimension C was defined as the "vertically projected distance between seat rows or between a seat and any fixed structure forward of the seat" (UK CAA, 1988, p. 2, Section 4.3) (Figure 2).

Figure 2:

Visual Description of Dimensions A, B, and C



Note. From "Airworthiness Notice (AN) 64: Minimum Space for Seated Passengers" by the United Kingdom Civil Aviation Authority, 1988. In the public domain.

AN-64 also set minimum sizes for these dimensions, with Dimension A to be at least 26 inches (66.04 cm), Dimension B to be at least 7 inches (17.78 cm), and Dimension C to be at least 3 inches (7.62 cm). The criteria for seat dimensions established by AN-64 were withdrawn in November 2014 (Butcher et al., 2020); however, other regulations established similar criteria to ensure passengers' ability to be able to egress from airplane seats in the event of a crash. Specifically, UK CAA's Dimension B has been established as 6 inches (15.24 cm) in a post-crash situation, and typically 9 inches (22.86 cm) in normal operations, to meet the requirement that deformed seats do not impede egress as required by 14 CFR 25.562(c)(8) (Emergency landing dynamic conditions; Appendix 2, 1988). Given the current FAA 14 CFR 25.562(c)(8) regulation and the trend that seat bottom length has remained approximately 18 inches (45.72 cm) for more than 30 years, it is unlikely that seat pitch would fall below 27 inches (68.58 cm) while Dimension A may fluctuate. Although the term "seat pitch" was used for this study and report for ease of communication, this report also provides information on Dimension A of the test articles. Note that the seats used in this project had larger constituent parts (e.g., thicker seat cushions) than newer "slim-line" aircraft seating (Freed, 2013; Limitations section of this report).

Expanding American Body Size

A comparison of the published National Health and Nutrition Examination Survey (NHANES) data and report data from 1988 (McDowell et al., 2009) to 2014 (Fryar et al., 2016) indicates that Americans have, on average, gained 14.77 lbs (6.7 kg) for males aged 20 years and older and 15.87 lbs (7.2 kg) for females aged 20 years and older. The average American waist size has grown from 37.48 inches to 39.96 inches (95.2 cm to 101.5 cm) for males aged 20 years and older and 34.88 inches to 38.15 inches (88.6 cm to 96.9 cm) for females aged 20 years and older. This growth may be impressive or depressing depending on reader inclination; however, given the previous discussion about available occupiable space and how airplane seat dimensions have changed over the years to provide more space while seat pitch has decreased, the average increase in Americans' girth and weight may not be the most valid physical dimensions to use to assess passengers' ability to evacuate. Indeed, other physical dimensions within the NHANES dataset, such as upper leg length and overall height, might be more pertinent in determining seat ergonomic minimums relevant to airplane evacuation. A review of the NHANES tables for the same 1988 to 2014 time period shows that upper leg length decreased by 0.39 inches (1 cm) for males aged 20 years and older and 0.59 inches (1.5 cm) for females aged 20 years and older, while overall height increased by 0.04 inches (0.1 cm) for males but remained unchanged, on average, for females.

While previous evacuation research surrounding the Type-III emergency exit has shown that, on average, increased girth leads to slower movement and evacuation speed of individuals (McLean et al., 2002), changing seat dimensions have not intersected with what might be thought of as hard ergonomic limitations, such as those derived from bone structure (height/leg length). However, those changing seat dimensions may appear to have intersected with softer ergonomics (i.e., fatty tissues). This intersection of seat dimensions (e.g., seat pitch) and softer ergonomics may seem alarming without understanding the previously discussed changes in actual occupancy space. With that understanding, and looking at the history of airplane evacuations, be they for certification, research, or real-life (precautionary and emergency), the FAA's response to previous calls for research and regulation from advocacy groups included the assertion that spacing issues were relevant to comfort (intersection of seat dimensions and softer ergonomics) rather than safety (intersection of seat dimensions and harder ergonomics). This study aims to ascertain the veracity of this position, with a focus on collecting a wider range of anthropometric data than previous evacuation research projects.

Historical Airplane Evacuation Research

The FAA, through the Civil Aerospace Medical Institute (CAMI; Oklahoma City, OK), in conjunction with the William J. Hughes Technical Center (Atlantic City, NJ,) has conducted airplane evacuation research since the 1960s to better understand and improve passenger

survivability (see the report by Mohler et al. (1965) for a review of early work at CAMI, see the report by Paskoff and Anderson (2016) for an index of historical research conducted at the FAA's Protection and Survival Laboratory). Much of this previous evacuation research, as well as research conducted at other institutions around the world, focused on exploring the evacuation of a transport airplane as a system, determining relevant variables within the system and their interactions while controlling as many extraneous variables as possible (McLean, 2001). Treating an airplane evacuation as a system has allowed researchers to gain an understanding of variables such as individual passenger attributes, crewmember actions, emergency lighting, egress assist means, passenger motivation, interior airplane configurations, use of personal breathing equipment, smoke obscured cabins, and exit size, as well as how these variables interact with each other to influence a successful (or not so successful) evacuation. The knowledge provided by the previous research influenced variable selection for the current research project and variables that could be ignored or at least controlled.

Previous evacuation research has shown that the individual attributes of passengers and learning effects can significantly contribute to variance found in airplane evacuation data, and evacuation performance tends to plateau (or lose variance) between evacuations after four to six evacuations (McLean & George, 1995a; McLean & George, 1995b; McLean, 2001). Two approaches have been explored to deal with this variance: trained vs. naïve evacuees. The use of trained evacuees, such as those in McLean and George, Parts I and II (1995a, 1995b), is beneficial for controlling unnecessary evacuation data variance. For example, comparing the evacuation data from a group of participants who had experienced six practice evacuations before their experimental trials would allow for much greater confidence in data analysis when looking at differences in evacuation times after experimental variables are introduced or manipulated. This would also allow the use of significantly fewer research participants in each study. However, the same previous research experience has shown that while the use of trained subjects may provide a "cleaner" result, the feedback received from the results of experiments using such a methodology-specifically that the use of trained participants was not representative of or generalizable to the general flying public—has led to the repetition of projects using a much larger sample of naïve participants to be more palatable to those critical of the research, though, in this specific example it produced similar if messier, results (McLean & George, 1995a, 1995b; McLean et al., 2002; McLean & Corbett, 2004). Given that history and the fact that using naïve evacuees requires a large number of participants, this project opted for the use of naïve participants for the evaluation of seat dimensions to allow for as much confidence in the generalizability of the results as possible.

Using evacuation slides contributes to variability within an evacuation system, as evacuees who have not encountered or used an airplane evacuation slide tend to hesitate at the airplane door before jumping, thus increasing their evacuation times. Some evacuees (e.g., typically young men) reduce their evacuation times after the first evacuation by engaging in potentially unsafe

egress techniques (e.g., launching onto the slide rather than stepping over the door threshold and onto the slide) (McLean et al., 1996, 1999). Evacuation slides are well designed to perform a specific function—to move passengers from the airplane door threshold to the ground quickly. Slides perform this function so well that there are risks to passengers such as friction burns and injuries from pile-ups at the bottom of slides due to passengers' inability to successfully (and correctly) dismount the slide. Given the above factors, the likely increase in evacuation time variability, the potential hazards, and because the current study was designed to evaluate cabin interior configurations on egress rather than exit configurations, this study excluded the use of evacuation slides.

Flight attendants are highly trained safety professionals who have accepted a role of responsibility and influence should an emergency event occur on an airplane. Previous research investigated what effects flight attendants have on evacuations and how much flight attendant assertiveness plays a role in facilitating a rapid egress event (Muir & Cobbett, 1995; McLean et al., 2002). Results indicate that cabin crew participation in evacuation research leads to better evacuee performance and increased fidelity to real-world evacuations. However, care must be taken when including flight attendants in an evacuation research project because they must remain consistent in their use of verbal commands (McLean et al., 2002). Given the benefits and effectiveness of flight attendants in previous evacuation studies, the current study requested and received the assistance of experienced and professional flight attendants from a major U.S. air carrier.

Passenger motivation is another crucial variable in evacuation research and has led to the use of three separately defined levels of motivation: no compensation, cooperative compensation, and competitive compensation. Research projects that manipulated participant motivation with extra payments show improved participant performance during egress events thought to be closer to real-world scenarios when compared to egress events during which no extra compensation was provided (Muir et al., 1989). Muir further refined this motivation manipulation by comparing a competitive approach (e.g., the first x number of participants to egress received more money) to a cooperative approach (e.g., if the group as a whole egressed within 90 seconds, all the participants received more money) and concluded that the cooperative approach more closely resembled a precautionary or certification evacuation while the competitive approach more closely resembled an actual airplane emergency evacuation (Muir & Cobbett, 1995). The cooperative approach also resulted in the fastest overall egress times, while the competitive approach was faster than no compensation at all. The faster egress times using the cooperative participation motivation approach were attributed to increased evacuee efficiency in the aisles and at the exits as the participants worked together instead of against each other. McLean and George (1995a, 1995b) explored cooperative/competitive compensation to manipulate participant motivation, and McLean and Corbett (2004) further explored the differences in performance between low motivation (i.e., no incentives) and high motivation with a refinement of the competitive motivation approach by offering the first 30% of participants to evacuate, averaged over four trials, would receive double the pay they were offered for participation in the study. A critical issue throughout these participant motivation studies was that there tended to be a "tail" in evacuation times when using the competitive motivation approach. Participants near the end of an evacuation queue did not try as hard as they believed they would not receive a bonus, especially in studies that used a stringent motivation condition, such as the first 30% of participants to evacuate. The current study elected to use a competitive motivation manipulation strategy with a larger number of study participants than has been previously used in evacuation studies to minimize any "tails" in the data while at the same time maintaining the level of performance likely to be seen in an actual emergency evacuation.

Methods

Experimental Design

This study had two research objectives. The first objective was to determine what percentage of the American population, based on anthropometric measurements, would not be able to sit in transport airplane passenger seats at the currently narrowest and even narrower seat pitch. Second, this study sought to determine the effect of seat pitch and seat width on individual egress time.

The first question was addressed in two parts. First, this study collected an amount and type of anthropometric data from each participant that has not been collected in previous evacuation research performed at CAMI, with the intent to use these data for ergonomic analyses of current and future seat designs and use in various computer-modeling efforts. Second, this study asked all participants to sit in a seat mock-up that matched the narrowest seat pitch they would experience in the evacuation trials. They were also asked to sit in a seat mock-up of a narrower seat pitch than what would be presented in the evacuation trials or, presumably, in the active-duty fleet of commercial transport category airplanes. This extra step was selected to investigate what percentage of the population would be unable to sit, and thus be unable to fly, should the occupiable seat space (Dimension A) be further reduced.

The second research question (i.e., what effect, if any, does seat pitch and seat width have on individual egress time) was addressed by a 2 x 3 factorial design with two levels of seat width and three of seat pitch. The seat width was defined as the distance between the armrests' inner faces over the airplane seat. Two experimental seat widths were selected for this study: 16 inches (40.64 cm) and 18 inches (45.72 cm). These seat widths were selected based on data available through seatguru.com (which tracks and lists seat dimensions of airplane seats by airline, airplane type, and cabin configuration), representing the average seat widths for single-aisle, economy class seating at the time of project design (February 2019). Three experimental seat pitches were selected for this study: 32 inches (81.28 cm), 28 inches (71.12 cm), and 34 inches

(86.36 cm), and these sizes were based on data obtained from seatguru.com for the average, smallest, and largest seat pitch values found onboard economy class commercial transport airplanes at the time of the current study.

Ideally, to collect the best data for this design, all groups would experience all combinations of target variables for comparison. However, to account for learning effects and the need to simulate a naïve evacuation population and equipment limitations, this project used a pair of 2 x 2 factorial tests under the same umbrella project. Due to the potential for safety implications based on the findings of this project, the majority of the groups were assigned to experience the narrowest pitch condition (28 inch/71.12 cm pitch) in conjunction with the "control" pitch of 32 inches (86.36 cm). The 34-inch (86.36 cm) condition was selected to see what, if any, improvements in egress times could be achieved by increasing the seat pitch over the average. Twelve groups of 60 participants each were adequate to provide sufficient egress data to find an effect based on pretest power analysis, with eight groups experiencing the 32/28 comparison and four groups experiencing the 32/34 comparison.

Each group participated in four evacuations with experimental seat width, and seat pitch conditions counterbalanced to control for presentation effects. The principal investigators developed a seating chart to ensure that no participant sat within three rows closest to or farther from the exit more than once throughout the four evacuation trials to maintain participant motivation.

Facilities, Materials, and Staff

Location and Buildings

All research facilities are located on the FAA's Mike Moroney Aeronautical Center (MMAC) campus in Oklahoma City, OK. The MMAC Visitors Center was used for participant arrival, initial check-in, briefing, and informed consent. Multiple rooms within CAMI (Building 13) were used. Anthropometric and seat mock-up data were collected in the Cabin Safety Research Team Lab (CAMI Room 127). The "High Bay" (CAMI Room 121) was used for participant staging, filling out pre-evacuation questionnaires, and mass participant debriefings. CAMI classroom 117 was a holding area for the pool of back-up participants if any of the evacuating participants were unable or unwilling to complete all four evacuation trials on a given day. The CAMI medical clinic (also located within Building 13) was on stand-by during the entirety of data collection on a given day to provide basic medical care to participants who sustained minor injuries.

Experimental Seat Mock-up

An experimental seat mock-up was built atop a 4-inch (10.16-cm) raised platform with carpet and an airplane seating track. Three sets of 3-abreast transport category airplane passenger seats were secured to the seat track with the first row as far forward on the platform as possible. The second row was secured to the platform at a 26-inch (66.04 cm) seat pitch, and the third row was secured to the platform at 28-inch (71.12 cm) seat pitch. CAMI acquired these airplane seats for use in a previous aircraft cabin simulator and, before that, the seats went through a service cycle in the flying commercial transport airplane fleet in the 1990s. The seats were used as references for developing the seats in the Flexible Aircraft Cabin Simulator (FlexSim) used in the evacuation portion of this study and resemble seats in the flying fleet. However, they are using older, thicker cushions than what has become the norm. The experimental seat mock-up was numbered using blue seat covers with the numbers embroidered on the headrest—numbers one to three in the first row (note that the seat cover for seat number two was removed to allow researchers and staff to evaluate participant interaction with the seatback in the narrowest seat pitch), numbers four to six in the second row, and numbers seven to nine in the third row (Figure 3).

Figure 3

Experimental Seating Mock-up



Flexible Aircraft Cabin Simulator

All evacuation trials were conducted in the FlexSim (Figure 4). The FlexSim was commissioned in 2014 as CAMI's newest and most versatile narrow-body aircraft cabin simulator. The FlexSim can be configured to resemble the interior dimensions of a range of narrow-body transport category aircraft by changing cabin width to simulate everything from four- to six-abreast seating. The FlexSim is equipped with individual airplane seats, rather than seat packs, to provide maximum flexibility in interior cabin configuration. For the current study, the FlexSim was configured into two distinct sections: (1) a control seat pitch section facing forward in the FlexSim, consisting of 11 seat rows in the 32-inch (81.28-cm) seat pitch configuration; and (2) the experimental seat pitch section, facing aft in the FlexSim, consisting of 11 seat rows placed in a 28-inch (71.12 cm) or 34-inch (86.36-cm) configuration depending on the experimental condition (Figure 5). Ramps were placed at the two exit doors (R1 for the control section, L4 for the experimental sections within the FlexSim were configured so that, from a participant's perspective, the egress pathway was the same for all four evacuation trials; participants traveled all the way forward and to the right to exit the FlexSim.

Figure 4

The Flexible Aircraft Cabin Simulator (FlexSim) During a Trial Day.



Figure 5

FlexSim Interior in the Experimental Configuration



Two large (10- x 20-foot) canopy tents were placed to the east of the FlexSim and served as a rallying point where participants completed post-evacuation trial surveys and were staged for preboarding in preparation for the next evacuation trial (see Figure 4).

The seat width was manipulated using arm-rest spacers fabricated by Newton Design, which built the FlexSim and the seats. The 1-inch (2.54-cm) thick thermoplastic spacers were formed to match the dimensions of and fit over the existing seat armrests to decrease the space between the armrests (Figure 6).

FlexSim Seats with Armrest Spacers Installed



Measurement Equipment

Two Health-O-Meter 500KL Digital Physician Scales were used to measure participant height and weight. We used 80-inch retractable body tape measures (Perfect Body) or 120-inch fabric tape measures (SumVibe; to accommodate larger girth participants) to measure participant girth. Two GPM Anthropometers were used to collect participant anthropometric measurements. Both anthropometers were calibrated before use for data collection. Two custom-built floor-to-knee measuring devices were used to collect leg length anthropometric data. These measuring devices consisted of a steel engineer's metric ruler modified for attachment and height range that was mounted to an aluminum footplate for stability and a handle for ease of movement and placement (Figure 7). These measuring devices were made in-house by CAMI Engineering Technicians and calibrated against existing rulers to ensure accurate measurements. Two custombuilt bench seats, 17 inches (43.18 cm) high, were used to collect seated anthropometric data. These bench seats were built to match existing aircraft seat height, with tall, narrow backs to accommodate straight-backed posture measurements (Figure 8). Newton Design, Inc., made the bench seats.

Knee-to-floor Height Measurement Tool (front and side view)



Anthropometric Measurement Chair (front and side view)



Recording Equipment and Video

This project used 21 cameras to record the events of the research project and the evacuations. Thirteen of these cameras were GoPro Hero 3+ models that were a part of the FlexSim original equipment, 12 were used in the FlexSim itself, and one was used in CAMI Room 117 to record the participants sitting in the experimental seating mock-up. Four additional GoPro Hero 8 cameras were purchased and used inside the FlexSim for additional camera coverage of the evacuations. These cameras were owned, set-up, and maintained by the research staff for multi-angle coverage of the inside of the FlexSim during each evacuation. The CAMI iZone team provided primary timing camera coverage using four GoPro Hero 7 cameras: two cameras were inside the FlexSim, and two cameras were outside. iZone staff provided expertise in camera placement, setup, and maintenance throughout the evacuation trials. Additionally, iZone staff produced the timestamped video used for data breakdown and analysis.

General

Participants used clipboards and blue or black pens to complete paperwork throughout the study. Participants wore identification vests consisting of front and back panels of white canvas cloth with large, high-contrast color numbers on each side, shoulder straps, and tie on side straps. The vest number was the primary means of identification once an individual consented to participate in the study. Two 14-passenger busses shuttled participants to and from the MMAC Visitors Center and the CAMI building. Participants were given sanitary foot covers, on request, during the anthropometric measurements (all measurements were made with footwear removed). Boarding passes were made from colored paper and laminated to allow for writing, cleaning, and reuse. The colored boarding passes corresponded to one of the four evacuation trials and were derived from the principal investigators' seating chart. Two megaphones were used by the research staff and investigators when extra volume was required to communicate with participants. A total of 600 hair ties were used by participants to secure hair high on the head or to prevent obscuration of participant vest numbers. Four propane heaters were used on days and nights that were below comfortable temperatures-two large outside heaters for use in the canopy tents/rally point and two smaller heaters, safety rated for enclosed spaces, to provide additional heat near the FlexSim exit doors in addition to the FlexSim's integral heating system. Measurement reference photos for each of the anthropometric measurements taken in this project were developed for staff training and reference and posted at measurement stations for staff to show participants what was being measured and how (Figures 9-13).

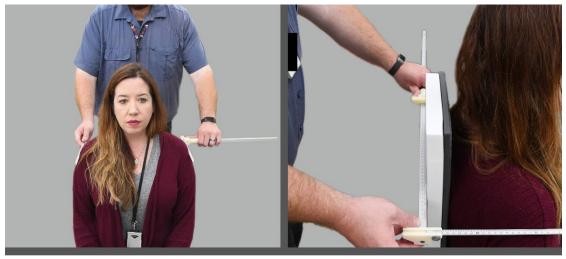
Anthropometric Measurement Reference: Buttock-to-knee Length, Knee-to-floor Height.



Buttocks-to-Knee Length/Knee Height, Sitting: * Seated, feet in line with thighs (apart), knees at 90° * Sit tall, look straight ahead with hands resting loosely on thighs

Figure 10

Anthropometric Measurement Reference: Shoulder Width.



Shoulder Width - Bideltoid Breadth:

* Seated, feet in line with thighs (apart), knees at 90°

* Sit tall, look straight ahead with hands resting loosely on thighs

* Flex elbows to 90°, hands straight, palms facing inward

USCA Case #22-1004 Document #1941769 Filed: 04/04/2022 Page 78 of 119

Figure 11

Anthropometric Measurement Reference: Sitting Hip Width.



Hip Width, Sitting:

* Seated, feet and knees together, knees at 90°

- * Sit tall, look straight ahead with hands resting loosely on thighs
 - * Flex elbows to 90°, hands straight, palms facing inward

Figure 12

Anthropometric Measurement Reference: Waist Circumference.



Waist Circumference (Girth):

* Stand tall

* *Weight evenly distributed on both feet, heels together as much as possible

* Point to belly button with LEFT index finger, once tape is in place let arms hang relaxed at the sides with shoulders relaxed

Page 79 of 119

Figure 13

Anthropometric Measurement Reference: Height and Weight.



Standing Height/Weight: * Face forward and stand tall *Weight evenly distributed on both feet, heels together as much as possible * Shoulders relaxed, arms hang loosely at sides * Look straight ahead at target

Staff

A total of 47 FAA employees provided safety and research assistance for this study: two principal investigators, two members of the Cabin Safety Research Team, and 43 full-time FAA/CAMI employees excused from their regular work duties or working additional hours to support the study during regular business hours, on nights, and weekends. Except for the two principal investigators, all research staff wore high visibility vests for ease of identification, especially for the research participants. All research staff involved in collecting and recording anthropometric measurements participated in practice familiarization events to ensure consistency.

United Airlines provided six flight attendant qualified individuals to provide an extra layer of realism and safety to the evacuations. These individuals shouted a modified list of standard evacuation commands employed by flight attendants during real-world situations, and they monitored the evacuations as they progressed to help the research staff ensure participant safety.

Oklahoma City Airport Rescue and Fire Fighting personnel were present on each test day to act as additional evacuation safety monitors and first responders in the event of participant injury, including those requiring immediate aid or stabilization before transportation to a local hospital.

Participants

A contract personnel company recruited study participants from within the state of Oklahoma via an advertising campaign that used social and physical media. Participants received a base compensation of \$20 per hour for a five-hour commitment, with the opportunity to earn up to double the day's pay based on evacuation performance (up to a total compensation of \$200). The contractor was tasked to provide 12 groups of up to 75 participants to allow for a 25% attrition rate and still meet the requested 60 participants per test day. The contractor was also tasked to provide back-up/reserve participants should a participant become unwilling or unable to continue with the evacuation trials. The contractor was tasked to provide groups with approximately equal numbers of males and females, as well as groups whose participants consisted of no more than 40% in any single age decade (i.e., 18–30-year-olds, 31–40-year-olds, 41–50 year-olds, and 51–60 year-olds). The contractor was also tasked with ensuring that no participants who signed up were older than age 60 due to the increased risk of injury during physical activity.

Procedure

Measurement/Variable Definitions

All participant anthropometric data were recorded with the participants' footwear removed before measurement to ensure consistency and decrease variability introduced by different types of/height differences in footwear (e.g., sandals, flats, tennis shoes, boots, heels, and others). Participant standing and sitting postures and measurement procedures were taken or modified from available anthropometric measurement procedures published in the Measurer's Handbook: US Army and Marine Corps Anthropometric Surveys, 2010-2011 (Hotzman et al., 2011). For all standing measurements, participants were instructed to adopt an "Anthropometric Standing" pose (Hotzman et al., 2011, p. 73, Section 6.1.1). For all sitting measurements, participants were instructed to adopt an "Anthropometric Sitting" pose (Hotzman et al., 2011, p. 74, Section 6.1.2) with the modification that participants' feet/knee heights were not manipulated to allow leg measurement geometry to reflect actual sitting in an aircraft seat. All anthropometric data were measured and recorded in standard metric units. All anthropometric measurements were taken by designated and trained research staff and recorded by designated and trained scribes. Each measurement was taken at least twice; measurement staff members were instructed to take additional measurements if the difference between measurements was greater than the allowed measurement error. The allowed measurement error ranges were taken from published anthropometric measurement guidelines (Hotzman et al., 2011).

Height: Participant height was measured using the Health-O-Meter 500KL Digital Physician Scale's built-in height measurement arm. Participants stood on the scale in the anthropometric standing pose with their back to the height measurement arm. The allowed height measurement error was 0.6 cm.

Weight: Participant weight was measured using the Health-O-Meter 500KL Digital Physician Scale. Participants stood on the scale in the anthropometric standing pose with their back to the height measurement arm. The allowed weight measurement error was 0.3 kg.

Girth: Participant girth was measured using an 80-inch (203.2-cm) retractable body tape measure or a 120-inch (304.8-cm) fabric tape measure depending on participant size. Participants indicated to the measurement staff the location of their navel (i.e., "belly button," the anthropometric measuring landmark) then maintained the anthropometric standing pose while girth measurements were taken. The measurement staff positioned the measuring tape over this landmark and around the participant's back with the measurement scribe checking the tape position to ensure that it was level. The allowed girth measurement error was 1.2 cm.

Shoulder Width: Participant shoulder width was measured using a GPM Anthropometer with participants sitting on an anthropometric bench seat in the anthropometric sitting pose. The measurement procedure was identical to that described in section 6.4.12 of the Measurer's Handbook: US Army and Marine Corps Anthropometric Surveys, 2010-2011 (Hotzman et al., 2011, p. 88) with the exception that participants were instructed to press their backs as firmly as possible against the bench seat back to help maintain their posture. To ensure standardization and consistency, all measurements were taken on the participant's right side. The allowed shoulder width measurement error was 0.8 cm.

Sitting Hip Width: Participant sitting hip-width was measured using a GPM Anthropometer with participants sitting on an anthropometric bench seat in the anthropometric sitting pose. The measurement procedure was identical to that described in section 6.4.52 of the Measurer's Handbook: US Army and Marine Corps Anthropometric Surveys, 2010-2011 (Hotzman et al., 2011, p. 128), with the exception that participants maintained the anthropometric sitting pose with their elbows at 90°. To ensure standardization and consistency, all measurements were taken on the participant's right side. The allowed hip-width measurement error was 0.6 cm.

Buttock-to-Knee Length: Participant buttock-to-knee (BtK) length was measured using a GPM Anthropometer with participants sitting on an anthropometric bench seat in the anthropometric sitting pose. The measurement procedure was identical to that described in section 6.4.20 of the Measurer's Handbook: US Army and Marine Corps Anthropometric Surveys, 2010-2011 (Hotzman et al., 2011, p. 96), with the exception that participants maintained the anthropometric sitting pose with their elbows at 90°. One anthropometric caliper arm was placed on the back of the bench seat, and the other caliper arm was placed across the participant's knee (maintaining a level anthropometer) per Handbook measurement procedure. To account for bench seat back thickness, 4.4 cm were subtracted from a participant's BtK measurement. To ensure standardization and consistency, all measurements were taken on the participant's right leg. Allowed BtK measurement error was 0.6 cm.

Knee-to-Floor Height: Participant knee-to-floor (KtF) height was measured using the previously described custom-built measurement devices with participants sitting on an anthropometric bench seat in the anthropometric sitting pose. The measurement procedure was

identical to that described in section 6.4.58 of the Measurer's Handbook: US Army and Marine Corps Anthropometric Surveys, 2010-2011 (Hotzman et al., 2011, p. 134), with the exception that participants maintained the anthropometric sitting pose with their elbows at 90°. A flat ruler was laid across the participant's knees (both knees) and provided a straight edge to measure knee height accurately on the custom-built floor-to-knee measuring device. To ensure standardization and consistency, all measurements were taken on the participant's right leg. Allowed KtF measurement error was 0.2 cm.

Seat Pitch: Seat pitch was defined as the distance between a fixed point on an airplane seat (reference seat) and the same fixed point on the seat in front of it. This study's airplane seat fixed point was the inboard (aisle-most) forward foot where it connected to the seat track on the FlexSim floor. Control seat pitch was 32 inches (81.28 cm), producing a Dimension A of 29 inches (73.66 cm). The two experimental seat pitches were 28 inches (71.12 cm) and 34 inches (86.36 cm). The "narrow," 28-inch (71.12-cm) experimental seat pitch produced a Dimension A of 25 inches (63.5 cm); the "wide," 34-inch (86.36-cm) experimental seat pitch produced a Dimension A of 31 inches (78.74 cm).

Seat Width: Seat width was defined as the distance between the armrests' inner faces over the airplane seat. The control seat width was 18 inches (45.72 cm); the experimental seat width was 16 inches (40.64 cm).

Group Egress Time: The study defined group egress time as the time from the start of the evacuation buzzer to when the last study participant completely exited the simulator. This time was calculated from the 60-frame-per-second timestamp on the evacuation videos and converted from base 60 to base 10 (seconds and milliseconds) for ease of analysis.

Individual Egress Time: Individual egress time was defined as the time from one participant's complete exit from the simulator to the next participant's complete exit from the simulator. This time definition has long been used in evacuation research studies as an indicator of evacuation flow and corresponds well to any difficulties participants may experience in reaching, traversing, or using an egress assist (e.g., evacuation slides) at an airplane exit.

Egress Assist Means: Ramps with handrails and surrounding ground padding (to cushion participant falls) were placed at the exit doors to aid participant egress once clear of the simulator exit door.

Passenger Motivation: An incentive protocol was used in which the first 70% of participants to egress during an evacuation trial received a \$25.00 bonus (a quarter of the study base pay rate). This motivation level was selected to increase participant competitive evacuation behavior while also enabling, with assigned seating for each evacuation trial, for approximately 99% of all participants to receive a bonus during the study. For example, if a participant was among the first 70% of participants to egress on each of the four evacuation trials, the participant received a total of \$200 for their participation and performance (i.e., \$100.00 base pay plus an additional \$25.00 for each evacuation trial).

Testing Procedure

Before the commencement of the research project, all procedures and documents were approved by the FAA's Institutional Review Board to ensure a reasonable safety and confidentiality level for all participants.

Before each testing day, the contractor providing the participants would coordinate their arrival and other requirements with the research team and MMAC security. Potential participants were informed of when and where to arrive and that they would be unable to bring anything onto the center other than identification and a means of getting into their vehicle once they were done with the day's activities. Participants were also instructed to wear tie-on shoes that covered their entire foot and wear long pants and tops appropriate for both work and the weather, as the evacuations were taking place in the winter months.

On arrival at the MMAC Visitor Center, participants were processed through security per FAA and MMAC procedures and provided with storage space for personal items that participants were unwilling or unable to leave elsewhere but were prohibited at the test site (e.g., cell phones). Once cleared through security, participants checked-in with the contractor, had their identities verified. They were counted to ensure a sufficient study population size and representation (i.e., a minimum of 60 participants, an approximately equal number of men and women, and sufficient age spread). The contractor was present to perform the day's research activities. After check-in, participants were escorted to a large conference room and given a pen and clipboard with the Pretest Information Form (Appendix A) and the Informed Consent document (Appendix B). Participants were instructed to complete the Pretest Information Form but not sign the Informed Consent document until briefed by the Principal Investigator. Once all the participants arrived, checked-in, and received their documents, the Principal Investigator read aloud an initial participant brief and the Informed Consent document. Once the brief was delivered, the Principal Investigator sat at a desk in the corner of the room (to afford some privacy) as each potential participant individually approached the Principal Investigator for the opportunity to ask questions before providing or declining their consent to participate in the study. Once both the participant and the Principal Investigator signed the Informed Consent document, the participant took the Pretest Information Form to a waiting research staff member who checked the form for completion and assigned the participant a numbered vest. The participant donned the vest, secured via side ties (both sides) by another research staff member, and then queued near the exit to be bussed to the CAMI building. The vest number was the primary identifier for a participant throughout the test day, and the overall study participant identification numbers were derived from a combination of the test day and vest number (i.e., 0101 for vest number 1 on the first test day; 1275 for vest number 75 on the 12th test day).

On arrival at the CAMI building, participants were escorted by research staff to the Cabin Safety Research Team Lab (CAMI Room 127) for anthropometric measurement by sex-matched research staff. Room 127 was divided into five stations: two stations (one male and one female) for measuring participant's height, weight, and girth; two stations (again, one male and one female) for the remaining anthropometric measurements (i.e., shoulder width, sitting hip-width, sitting buttock-to-knee length, and sitting knee-to-floor height); and one station for the experimental seat mock-up. All measuring stations had privacy screens so that only the participant being measured, the measuring staff member, and the recording scribe directly observed the measuring process. On entering the Cabin Safety Research Team Lab (CAMI Room 127), participants were instructed to go to the room's side corresponding to their gender and remove their footwear. Participants were called, one at a time, first to the height/weight/girth measurement area, then to the seated anthropometric measurements area. Once the seated measurements were complete, participants proceeded to the final station to re-don their footwear and participate in the experimental seat mock-up. At the seat mock-up, participants were asked, one at a time, to first sit in seat #8 (corresponding to the narrowest experimental seat pitch [28 inches; 71.12 cm]), and then attempt to sit in seat # 5 (corresponding to a seat pitch of 26 inches [66.04 cm] which was less than the narrowest experimental seat pitch). Once participants completed (or attempted to complete) sitting in the experimental seat mock-up, they were asked to complete the Experimental Seating Post-Test Questionnaire (Appendix C). Participants who were unable to sit in seat #8 received a blue copy of this questionnaire to indicate to the Principal Investigators that the participant was too large to fit in the simulator seats at the narrowest seat pitch. After measurement and experimental seating, participants were escorted by CAMI research staff to the High-Bay (CAMI Room #121) to complete their questionnaires and wait for their cohorts. Once all participants were measured and processed through the experimental seat mock-up, the Principal Investigators selected participants in excess of the 60 required for the evacuation trials and the participants who were unable to fit in the experimental seat mock-up and directed them to CAMI Room 117. Once in CAMI Room 117, the excess participants were held in reserve as substitutes if a selected participant was unwilling or unable to complete all four evacuation trials. Individuals too large to safely participate in the study were debriefed separately, paid for their time, thanked for their participation, and returned to the MMAC Visitor Center for release.

Once the excess participants were sequestered, the Principal Investigator entered the High Bay to give the pre-evacuation safety brief to the 60 selected participants. The safety brief included instructions on how to buckle the aviation passenger style seat belt. Participants were then led outside by CAMI research staff to the FlexSim for boarding and seat assignment.

Upon boarding the FlexSim, participants were given a boarding pass corresponding to their vest number, which directed them to a seat for the evacuation trial. Once all participants were seated, two research staff walked through the cabin, collecting boarding passes, verifying that

participants were in the correct seat, and visually checking that each participant had buckled their seat belt. Once complete, one of the two flight attendants also walked through the cabin performing a final visual seat belt check. The Principal Investigator then introduced the flight attendants, gave the final safety brief and the evacuation instructions, demonstrating the evacuation buzzer used as the "Go" signal. Participants were instructed that their egress path was "all the way forward and to the right" and treat the scenario/evacuation as if the plane was on fire. Participants were directed to follow flight attendant commands, egress as quickly as possible, and were reminded not to obstruct their vest number while exiting the simulator. Participants were told that should an evacuation buzzer would be activated again, and they were to cease movements (i.e., "freeze" in place). Finally, participants were instructed that once outside the simulator, they were to line-up in the order in which they had evacuated to ensure accurate calculation of bonus payments; CAMI research staff assisted in this effort to reinforce the recording activity performed by the participant recruitment contractor.

After completing an evacuation trial, participants were escorted to an area adjacent to the FlexSim to complete the Between Trial surveys (Appendix D). After the first evacuation and survey completion, CAMI research staff directed the participants to line-up in order of their vest numbers (lowest to highest) and re-board the FlexSim. The same boarding/pre-evacuation procedure (e.g., cabin walk-through, safety brief, and participant egress instructions) was repeated for each trial. After the second trial and once the Between Trial survey was completed, CAMI research staff escorted the participants back into the CAMI High Bay for a 30-minute break while the simulator was reconfigured for the third and fourth evacuations (i.e., the seat width was changed). Once the simulator reconfiguration was complete, the boarding and evacuation protocol was repeated for the remaining two evacuations. After the fourth and final evacuation and survey completion, CAMI research staff escorted the participants to the CAMI High Bay, where they completed the Post-Test Survey (Appendix E) and were debriefed by the Principal Investigator. During the debrief, participants were allowed to ask the Principal Investigators, the flight attendants, and the research staff questions. Once the debrief session was complete, and all questions answered, recruitment contract staff paid the participants their study base pay and any earned performance bonuses. Participants returned their vests and were offered a copy of the Informed Consent document, and were transported back to the MMAC Visitor Center to collect any personal items and return to their cars. The reserve participants, sequestered in CAMI Room 117 as potential substitutes, were released via the same procedure without the full debriefing in the High Bay. This allowed them to remain eligible as naïve candidates for participation on another test day.

Data Reduction/Analysis

Participant administrative data (e.g., general information and informed consent) and survey data were collected by pen and paper. Participant anthropometric data were entered into Microsoft

Excel and were the average of measurements within the acceptable error ranges for each specific anthropometric measurement. Participant free-form and Likert scale responses from the pretest information form, experimental seating post-test questionnaire, between-test surveys (up to four per participant), and post-test survey were divided among the Cabin Safety Research Team members for transcription into Microsoft Excel.

All video data were reviewed using Windows Media Player, using the advanced play speed settings to allow the research team to step through each video frame by frame. After establishing criteria for individual egress exit timing (described in Results – Individual Egress Times of this report), all four Cabin Safety Research Team members reviewed the same evacuation video individually, then compared their timings. This process was repeated until all timings were within two video frames to establish inter-rater reliability. After this, each team member was assigned 25% of the 48 evacuation videos to extract evacuation timings. Each reviewer was assigned one additional video also assigned to a separate reviewer for a crosscheck sampling of reviews to ensure inter-rater reliability of ± 2 video frames was maintained. All evacuation data points were entered into and collated in Microsoft Excel. All data were imported into IBM SPSS Statistics for Windows, Version 24.0. (Armonk, NY: IBM Corp.) for statistical analysis.

Results

Demographics

Overall: A total of 775 participants consented to participate in and be measured for this project. Four hundred seven participants (52.5%) identified as female, and the remaining 368 participants (47.5%) identified as male. Overall, the average participant age was 35.6 years, with a minimum of 18 and a maximum of 64^1 years (SD = 11.9 years). Table 1 lists the number of participants in each age group.

Of the 775 participants, two participants (0.3%; one 64-year-old man, one 24-year-old woman) did not provide information about their education level. Table 2 summarizes the education level for the remaining 773 participants.

¹ The inclusion of people over the age of 60 years old in the evacuations was an oversight issue not caught until approximately midway through the project during data entry by the PI. After reporting to and consultation with the IRB, tighter verification and checking of participant's ages during the consent and check-in process were implemented.

Age (years)	Frequency	Percent	Valid Percent	Cumulative Percent
18–30	293	37.8	37.8	37.8
31–40	213	27.5	27.5	65.3
41–50	160	20.6	20.6	85.9
51-60	105	13.5	13.5	99.5
61+	4	0.5	0.5	100.0
Total	775	100.0	100.0	

Total Number of Participants per Age Group

Table 2:

Participant Reported Education Level

Education Level	Frequency	Percent	Valid Percent	Cumulative Percent
Some High School	15	1.9	1.9	1.9
High School Graduate	103	13.3	13.3	15.3
Some College	274	35.4	35.4	50.7
Associate degree	101	13.1	13.1	63.8
Bachelor degree	173	22.4	22.4	86.2
Graduate degree	107	13.8	13.8	100.0
Total	773	100.0	100.0	

Females: Female participants in the study (n = 407) ranged in age from 18 to 62 years old, with an average age of 37.1 years (SD = 11.9 years). Table 3 lists the number of female participants in each age group. Table 4 summarizes the reported education level of the 406 female participants who provided education information. One female participant in the 51-60 age group who reported her education level as "Some High School" admitted to one of the research staff that she could not read (i.e., functionally illiterate).

Page 88 of 119

Table 3

Age (years)	Frequency	Percent	Valid Percent	Cumulative Percent
18-30	132	32.4	32.4	32.4
31-40	115	28.3	28.3	60.7
41-50	92	22.6	22.6	83.3
51-60	65	16.0	16.0	99.3
61+	3	0.7	0.7	100.0
Total	407	100.0	100.0	

Number of Female Participants per Age Group

Table 4

Female Participant Reported Education Level

Education Level	Frequency	Percent	Valid Percent	Cumulative Percent
Some High School	7	1.7	1.7	1.7
High School Graduate	48	11.8	11.8	13.5
Some College	130	32.0	32.0	45.6
Associate degree	60	14.8	14.8	60.3
Bachelor degree	94	23.2	23.2	83.5
Graduate degree	67	16.5	16.5	100.0
Total	406	100.0	100.0	

Males: Male participants in the study (n = 368) ranged in age from 18 to 64 years old, with an average age of 33.9 years (SD = 11.8 years). Table 5 lists the number of male participants in each age group. Table 6 summarizes the reported education level of the 367 male participants who provided education information.

Table 5

Age (years)	Frequency	Percent	Valid Percent	Cumulative Percent
18-30	161	43.8	43.8	43.8
31-40	98	26.6	26.6	70.4
41-50	68	18.5	18.5	88.9
51-60	40	10.9	10.9	99.7
61+	1	0.3	0.3	100.0
Total	368	100.0	100.0	

Number of Male Participants per Age Group

Education Level	Frequency	Percent	Valid Percent	Cumulative Percent
Some High School	8	2.2	2.2	2.2
High School Graduate	55	15.0	15.0	17.2
Some College	144	39.2	39.2	56.4
Associate degree	41	11.2	11.2	67.6
Bachelor degree	79	21.5	21.5	89.1
Graduate degree	40	10.9	10.9	100.0
Total	367	100.0	100.0	

Male Participant Reported Education Level

Anthropometrics

This study collected a wide range of anthropometric measurements from all 775 participants. Table 7 summarizes the overall group anthropometric measurements (height, weight, girth, shoulder width, sitting hip breadth, sitting BtK, and sitting knee-to-floor height).

Table 7

Anthropometric Measurement Descriptive Statistics	(Overall Group; N=775)
---	------------------------

	Range	Minimum	Maximum	Mean	Std. Deviation
Height (cm)	49.4	148.1	197.5	169.8	9.1
Weight (kg)	146.5	43.9	190.4	88.5	23.7
Girth (cm)	108.4	60.6	169.0	101.0	18.9
Shoulder Width (cm)	27.0	36.5	63.5	47.9	4.6
Hip Breadth (cm)	37.3	30.0	67.3	42.2	5.3
BtK (cm)	21.6	51.0	72.6	61.5	3.8
KtF (cm)	17.6	45.4	63.0	53.1	3.3
Valid N					

Note. BtK = buttock-to-knee length; KtF = knee-to-floor height.

Further refinement of these data allowed for easier comparison to the general U.S. population and anthropometric and ergonomic standards. The refinement separated the anthropometric data by gender and defined percentile profiles based on the collected data. These percentile profiles make it easier to discern what attributes define the average person per gender (i.e., the 50th percentile), as well as to define the generally largest average person (95th percentile male) and the smallest average person (5th percentile female) for anthropometric comparisons and ergonomic evaluations. Tables 8 and 9 summarize descriptive, and percentile definition statistics for female participants; Tables 10 and 11 summarize descriptive and percentile definition statistics for male participants.

	Range	Minimum	Maximum	Mean	Std. Deviation
Height (cm)	35.8	148.1	183.9	163.9	6.4
Weight (kg)	126.6	43.9	170.5	82.5	22.1
Girth (cm)	104.9	60.6	165.5	98.8	19.0
Shoulder Width (cm)	26.0	36.5	62.5	46.6	4.7
Hip Breadth (cm)	28.4	33.0	61.4	43.7	5.1
BtK (cm)	19.9	51.7	71.6	60.1	3.5
KtF (cm)	14.6	45.4	60.0	51.0	2.5

Female Participant Anthropometric Descriptive Statistics (N=407)

Note. BtK = buttock-to-knee length; KtF = knee-to-floor height.

Table 9

Female Anthropometrics Percentile Statistics (N=407)

		Height (cm)	Weight (kg)	Girth (cm)	Shoulder Width (cm)	Hip Breadth (cm)	BtK (cm)	KtF (cm)
	5	154.44	52.36	71.88	39.74	36.20	54.70	47.14
	25	159.30	65.30	83.70	43.10	39.80	57.30	49.00
Percentiles	50	163.60	79.90	96.90	46.10	43.10	60.20	50.70
	75	167.90	97.80	111.90	49.70	47.10	62.40	52.60
	95	174.66	123.86	132.10	54.80	53.60	66.06	55.56

Note. BtK = buttock-to-knee length; KtF = knee-to-floor height.

Table 10

Male Participant Anthropometric Descriptive Statistics (N=368)

	Range	Minimum	Maximum	Mean	Std. Deviation
Height (cm)	43.1	154.4	197.5	176.3	6.9
Weight (kg)	140.3	50.1	190.4	95.1	23.7
Girth (cm)	100.5	68.5	169.0	103.5	18.5
Shoulder Width (cm)	23.6	39.9	63.5	49.4	3.9
Hip Breadth (cm)	37.3	30.0	67.3	40.6	5.1
BtK (cm)	21.6	51.0	72.6	63.0	3.5
KtF (cm)	14.1	48.9	63.0	55.4	2.5

Note. BtK = buttock-to-knee length; KtF = knee-to-floor height.

		Height (cm)	Weight (kg)	Girth (cm)	Shoulder Width (cm)	Hip Breadth (cm)	BtK (cm)	(KtF (cm)
	5	165.30	62.69	77.00	43.55	33.40	57.40	51.30
	25	171.73	78.13	89.50	46.63	37.30	60.83	53.73
Percentiles	50	176.00	91.35	102.00	49.20	39.95	62.80	55.30
	75	180.50	109.15	115.00	51.90	43.18	65.10	57.10
	95	188.43	141.46	139.00	56.64	49.36	69.66	59.31

Male Participant Anthropometric Percentile Statistics (N=368)

Note. BtK = buttock-to-knee length; KtF = knee-to-floor height.

General Population: To compare study participants to the general U.S. population, the information collected by the U.S. Centers for Disease Control and Prevention for their NHANES is the most useful as it collects similar data points using similar methods as the current study. The NHANES data set is also more useful for comparison purposes than other available anthropometric data sets because it collects anthropometric data from a wide range of people within the U.S. population, not just a typically fit and healthy subset (such as military personnel), and the data are collected continuously. Finally, due to a lack of a database containing similar anthropometric information collected regularly from airline travelers (i.e., the flying public), this study comparison assumes that the general U.S. population well represents the flying public and that such a comparison is appropriate to see if the study population reasonably represents the U.S. flying public.

The following NHANES data were extracted from the raw data files from the 2017–2018 dataset released in March 2020 (NHANES Questionnaires, Datasets, and Related Documentation, 2020) (the most recent dataset available as of this writing). NHANES demographic and body measurement files were combined into a single database for analysis. From there, the NHANES data were filtered to exclude respondents younger than age 18 and older than age 60 to correspond to the current study's participant population. NHANES data were also removed from the database for respondents who failed to provide body measurement data, age, and gender information. This process reduced the initial 9212 NHANES data set to 3847 NHANES respondents whose recorded information included their age, gender, and one body measurement point. Table 12 lists NHANES anthropometric data (Height, Weight, and Waist Circumference [Girth]), similar to those collected in the present study. Tables 13 and 14 summarize the percentile definition statistics for female and male respondents from the NHANES dataset. Table 15 compares the anthropometric data of the current study participants with that of the NHANES respondent dataset.

	Ν	Range	Minimum	Maximum	Mean	Std. Deviation
Height (cm)	3609	57.5	138.3	195.8	167.3	10.0
Weight (kg)	3609	206.4	36.2	242.6	83.7	24.2
Girth (cm)	3468	113.1	56.4	169.5	98.8	18.2
Valid N	3462					

NHANES Overall Group Anthropometric Descriptive Statistics

Note. NHANES = National Health and Nutrition Examination Survey.

Table 13

Female NHANES Anthropometric Percentiles

		Height (cm)	Weight (kg)	Girth (cm)
Ν	Valid	1902	1902	1811
1	Missing	113	113	204
	5	149.70	49.20	70.92
	25	155.97	60.80	82.90
Percentiles	50	160.80	73.20	94.60
	75	165.30	90.60	108.50
	95	172.59	124.80	131.24

Note. NHANES = National Health and Nutrition Examination Survey.

Table 14

Male NHANES Anthropometric Percentiles

		Height (cm)	Weight (kg)	Girth (cm)
Ν	Valid	1707	1707	1657
1	Missing	125	125	175
	5	161.90	59.84	74.99
	25	169.30	73.60	88.15
Percentiles	50	174.60	85.50	98.90
	75	179.60	101.90	110.50
	95	187.20	132.80	132.60

Note. NHANES = National Health and Nutrition Examination Survey.

		Female									
	Cu	irrent Stu	dy	NH	IANES Da	ita	Delta				
Percentiles	Height	Weight	Girth	Height	Weight	Girth	Height	Weight	Girth		
1 er centiles	(cm)	(kg)	(cm)	(cm)	(kg)	(cm)	(cm)	(kg)	(cm)		
50	163.60	79.90	96.90	160.80	73.20	94.60	2.8	6.7	2.3		
95	174.66	123.86	132.10	172.59	124.80	131.24	2.07	-0.94	0.86		
					Male						
	Cu	irrent Stu	dy	NHANES Data			Delta				
	Height	Weight	Girth	Height	Weight	Girth	Height	Weight	Girth		
	(cm)	(kg)	(cm)	(cm)	(kg)	(cm)	(cm)	(kg)	(cm)		
50	176.00	91.35	102.00	174.60	85.50	98.90	1.4	5.85	3.1		
95	188.43	141.45	139.00	187.20	132.80	132.60	1.23	8.65	6.4		

Comparison of Similar NHANES and Study Anthropometrics with Delta.

Note. NHANES = National Health and Nutrition Examination Survey.

Experimental Seating Self-Report Questionnaire/Ability to Sit in Experimental Seating

All 775 study participants answered all the questions on the experimental seating post-test questionnaire. Responses from one participant were excluded from analysis due to the participant informing the research staff that she was unable to read – this participant was observed looking at other participants' questionnaires and asking a nearby participant to explain what was being asked in the questions.

Of the 774 valid self-reported responses to the question, "How many flights have you been on in the last 12 months", 315 participants (41%) indicated they had been on no flight, 240 participants (31.3%) had been on one to three flights, 120 participants (15.6%) had been on four to six flights, 39 participants (5.1%) had been on seven to nine flights, and 50 participants (6.5%) had been on 10 or more flights within the last 12 months.

When asked to self-report how experienced participants felt when flying on passenger airplanes (1 = No Experience; 5 = Very Experienced), 52 participants (6.8%) indicated "none" (1), 76 participants (9.9%) indicated "little" (2), 227 participants (29.6%) indicated "some experience" (3), 199 participants (25.9%) indicated "experienced" (4), and 213 participants (27.8%) indicated "very experienced" (5).

Of the total 775 study participants, six (0.7%) were completely unable to sit in the experimental seat mock-up at the 28-inch (71.12 cm) seat pitch (i.e., the smallest experimental seat pitch). Of these six, one (participant 1057) participated in the evacuations, as this participant was not in a

group experiencing the 28-inch (71.12 cm) seat pitch as an experimental condition. Table 16 summarizes the demographics and anthropometrics of the six participants who were unable to fit in the 28-inch (71.12 cm) seat pitch mockup.

Table 16

Anthropometrics of Participants Unable to Sit in the 28-inch (71.12 cm) Seat Pitch Mock-up.

Participant ID	Age (years)	Gender	Height	Weight	Girth	Shoulder	Hip	BtK	KtF
0326	42	Male	175.2	175.4	164.0	63.5	56.7	68.5	56.4
0338	36	Male	191.0	144.5	125.3	58.5	50.6	71.1	62.2
0504	59	Male	186.7	116.3	154.5	62.0	53.1	76.5	60.1
0737	33	Male	178.9	190.4	169.0	62.2	60.6	74.5	58.6
0824	39	Female	163.3	170.5	165.5	62.3	61.4	73.3	55.0
1057	21	Male	181.4	167.8	153.7	53.7	57.1	75.0	59.0

Note. BtK = buttock-to-knee length; KtF = knee-to-floor height.

Excluding the six participants who were unable to sit in the 28-inch (71.12-cm) seat pitch and the one participant who was unable to read the survey questions, 56 participants (7.2%) self-reported that they were unable to sit in the 26-inch (66.04-cm) seat pitch experimental seat mock-up. Responses from these 56 participants were also excluded from further analysis of the experimental seating post-test questionnaire. Tables 17 to 22 present the Likert Scale responses of the remaining 712 participants to questions about their opinions related to the ease of getting into and out of a 26-inch (66.04-cm) seat pitch and seat comfort.

Table 17

Responses to "On a scale of 1 (very difficult) to 5 (very easy), how easy was it to get into seat number 5 (middle row, middle seat)?"

Question: How easy was it to get into the 26-inch seat pitch?								
Response	Frequency	Percent						
Very Difficult	158	22.2						
Difficult	283	39.7						
Neutral	172	24.2						
Easy	73	10.3						
Very Easy	26	3.7						
Total	712	100.0						

Responses to "On a scale of 1 (very difficult) to 5 (very easy), how easy was it to get out of seat number 5 (middle row, middle seat)?"

Question: How easy was it to get out of the 26-inch seat pitch?								
Response	Frequency	Percent						
Very Difficult	161	22.6						
Difficult	266	37.4						
Neutral	187	26.3						
Easy	73	10.3						
Very Easy	24	3.4						
Missing	1	0.1						
Total	712	100.0						

Table 19

Responses to "On a scale of 1 (very uncomfortable) to 5 (very comfortable), how would you rate seat number 5 (middle row, middle seat)?"

Question: How comfortable was the 26-inch seat pitch?								
Response	Frequency	Percent						
Very Uncomfortable	287	40.3						
Uncomfortable	180	25.3						
Neutral	170	23.9						
Comfortable	51	7.2						
Very Comfortable	24	3.4						
Total	712	100.0						

Table 20

Responses to "On a scale of 1 (very difficult) to 5 (very easy), how difficult do you think it would be for you to get out of seat number 5 (middle row, middle seat) quickly?"

Question: How difficult would it be to get out quickly from the 26-inch seat pitch?								
Response	Frequency	Percent						
Very Difficult	257	36.1						
Difficult	241	33.8						
Neutral	127	17.8						
Easy	64	9.0						
Very Easy	23	3.2						
Total	712	100.0						

Responses to "On a scale of 1 (very unsafe) to 5 (very safe), how safe do you think seat number 5 (middle row, middle seat) would be to use on a short (30 to 120 minute) flight?"

Question: How safe do you think the 26-inch seat pitch would be for a short 30 to 120-									
minute flight?									
Response Frequency Percent									
Very unsafe	195	27.4							
Unsafe	217	30.5							
Neutral	200	28.1							
Safe	71	10.0							
Very Safe	26	3.7							
Missing	3	0.4							
Total	712	100.0							

Table 22

Responses to "On a scale of 1 (very unsafe) to 5 (very safe), how safe do you think seat number 5 (middle row, middle seat) would be to use on a longer (2+ hour) flight?"

Question: How safe do you think the 26-inch seat pitch would be for a long (2+ hours) flight?									
Response Frequency Percent									
Very unsafe	350	49.2							
Unsafe	197	27.7							
Neutral	114	16.0							
Safe	32	4.5							
Very Safe	16	2.2							
Missing	3	0.4							
Total	712	100.0							

Group Egress Times

Group egress times provide a good starting point when looking at egress times in airplane evacuation research. Table 23 lists the overall group egress times for each trial. Due to participant recruitment issues and participant dropout, two of the 12 test days had fewer than the requested 60 participants per evacuation group; Test Day 1 had 54 participants, and Test Day 5 had 58 participants. Therefore, group egress times were adjusted to include only the first 54 participants out of the simulator. Table 24 lists the adjusted group egress times. Table 25 lists the adjusted group egress times and basic statistics for the first comparison group (test days 1– 8/trials 1–32), sorted by experimental condition (i.e., seat pitch and seat width). Table 26 lists the

same information for the second comparison group (test days 9–12/trials 33–48). All times are in seconds.

Table 23

Overall Group Egress Times (in seconds) by Test Day and Egress Trial Order

		Test Day (N)										
Run	1	2	3	4	5	6	7	8	9	10	11	12
	(54)	(60)	(60)	(60)	(58)	(60)	(60)	(60)	(60)	(60)	(60)	(60)
1	43.77	43.22	46.27	47.02	42.42	39.27	39.72	42.65	41.40	42.83	39.55	42.63
2	39.92	43.02	42.92	41.63	36.50	38.12	43.25	37.60	34.40	37.35	36.43	37.37
3	39.10	41.30	40.10	41.92	40.43	38.15	37.12	42.82	37.02	42.62	37.73	38.02
4	37.95	43.33	41.22	40.75	34.37	34.38	40.58	37.35	38.13	37.88	37.38	38.43

Table 24

Adjusted Group Egress Times (in seconds) by Test Day and Egress Trial Order

		Test Day (N = 54)										
Run	1	2	3	4	5	6	7	8	9	10	11	12
1	43.77	39.42	42.52	43.03	39.90	35.32	35.95	38.67	37.70	38.07	36.08	38.38
2	39.92	39.03	39.45	36.65	33.98	34.82	39.87	33.53	30.77	38.22	32.67	33.03
3	39.10	37.18	35.83	37.82	37.75	34.23	32.83	39.00	32.48	38.95	33.65	34.05
4	37.95	38.03	37.25	36.52	32.00	30.63	37.02	33.68	34.17	33.75	33.73	34.13

Table 25

First Testing Matrix Groups by Seat Pitch and Seat Width Combinations

		Day (N=54)							Basic Descriptive Statistics			
Condition	1	2	3	4	5	6	7	8	Min (Fast)	Mean	Max (Slow)	
32/18	43.77	37.18	39.45	36.52	33.98	30.63	35.97	39.00	30.63	37.06	43.77	
32/16	39.10	39.42	37.25	36.65	32.00	34.82	32.85	38.67	32.00	36.34	39.42	
28/18	37.95	39.03	35.83	43.03	37.75	35.32	37.03	33.53	33.53	37.43	43.03	
28/16	39.92	38.03	42.52	37.82	39.90	34.23	39.87	33.68	33.68	38.25	42.52	

		Day (N=54)				Basic Descriptive Statistics			
Condition	9	10	11	12	Min (Fast)	Mean	Max (Slow)		
32/18	37.70	38.95	32.67	34.13	32.67	35.86	38.95		
32/16	32.48	38.07	33.73	33.03	32.48	34.33	38.07		
34/18	34.17	38.22	33.65	38.38	33.65	36.10	38.38		
34/16	30.77	33.75	36.08	34.05	30.77	33.66	36.08		

Second Testing Matrix Groups by Seat Pitch and Seat Width Combinations

A factorial analysis of variance was performed to determine if any statistical differences existed in group egress times. The interaction between seat pitch and seat width did not statistically significantly affect egress times (F(2,42) = .87, p = .43), and neither did the main effects (at p = .05) for seat pitch (F(2,42) = 2.90, p = .07) and seat width (F(1,42) = .83, p = .37). The first eight groups did not show statistically significant differences in egress times based on the interaction of seat pitch and seat width, (F(1,28) = .46, p = .50), and the main effects of seat pitch (F(1,28) =1.02, p = .32) and seat width (F(1,28) = .002, p = .996) did not significantly affect egress times. Groups nine to 12 also did not show statistically significant differences in egress times for interaction of width and pitch (F(1,12) = .125, p = .73) or the main effects of seat pitch (F(1,12) =.027, p = .87) or seat width (F(1,12) = 2.39, p = .15).

Individual Egress Times

Of the total 775 study participants, 718 (92.65%) participated in at least one of the four evacuations, with the majority (n=707; 91.23%) participating in all four of their group's evacuations. Individual egress time analysis used a procedure from previous evacuation studies (McLean et al., 2002). Group egress times were deconstructed into individual egress times. Individual egress times were derived by analyzing each evacuation video to determine at what timestamp each participant completely exited the simulator (i.e., no part of their person or clothing was within the simulator doorway). Finally, a participant's timestamp was subtracted from the timestamp of the participant immediately preceding them out the simulator door. The times for the first participant to exit the simulator for a given trial (i.e., first-out-times) ranged from a minimum of 2.38 seconds to a maximum of 5.72 seconds with an average of 3.70 seconds (SD = 3.70 seconds), with a general trend that subsequent group evacuations had shorter firstout-times. Given that these first-out-times were the "zero point" of an evacuation trial and were essentially a measure of reaction time and evacuation speed for the first evacuee, they were excluded from further analysis. Thus, 48 individual egress times were removed from the initial individual egress times analysis, resulting in a total of 2,544 individual egress times (i.e., 53 participants \times four evacuation trials per test day \times 12 total test days).

The individual egress times were then screened for significant egress time outliers—egress times three standard deviations above or below the average group egress time for each combination of seat pitch and seat width. Using these outlier criteria, 34 individual egress times were removed, resulting in 2,510 individual egress times for final analysis. Outlier egress times ranged from 1.3 to 3.08 seconds. All removed egress times were greater than three standard deviations above the average group egress times three standard deviations below the average group egress time. Appendix F provides a list of the removed egress times for all seat pitch and seat width combinations with the average group egress time and standard deviations for reference.

Once outlier times were removed, a multiple regression analysis was performed on the remaining 2,510 individual egress times to assess the relative significance of participant attributes (i.e., demographics and anthropometrics) to the average individual egress times for each participant. This analysis revealed that participant gender, girth, age, and KtF were significant predictors of average individual egress times ($R^2 = .146$, F(4,711) = 30.476, p = .000) and should be covariates in any further analyses. The statistical significance of gender, girth, and age is consistent with previous evacuation research results (McLean & Corbett, 2004), and the statistical significance of KtF is a new finding.

Individual Egress Times - Interaction of Seat Pitch and Seat Width

Two 2x2 Repeated-Measures Analysis of Covariance (RM-ANCOVA) were performed to determine if a significant interaction existed between seat pitch and seat width while accounting for the significant covariates of gender, girth, age, and KtF. Both RM-ANCOVAs were non-significant at the p = .05 level (Table 27). There were no significant differences in individual egress times due to seat pitch and seat width when accounting for the covariates of gender, girth, age, and KtF.

Table 27

Comparison				DF	Error DF	F	р		Me	ans		Ν
32/18	32/16	28/18	28/16	1	289	0.74	0.39	0.611	0.615	0.612	0.622	294
32/18	32/16	34/18	34/16	1	132	0.06	0.81	0.551	0.546	0.580	0.552	137

RM-ANCOVA: Interaction of Seat Pitch and Seat Width on Individual Egress Times

Note. RM-ANCOVA = Repeated-Measures Analysis of Covariance; DF = degrees of freedom.

Individual Egress Times – Main Effect of Seat Pitch

Multiple RM-ANCOVAs were performed to evaluate the main effect of seat pitch on individual egress times while accounting for the previously identified covariates. Four separate ANCOVA's

were performed and all four were insignificant at the p = .05 level (Table 28). There were no significant differences in individual egress times due to seat pitch when accounting for the covariates of gender, girth, age, and KtF.

Table 28

RM-ANCOVA: Main Effect of Seat Pitch on Individual Egress Times

Comp	arison	DF	Error DF	F	р	Me	ans	Delta	Ν
32/18	28/18	1	358	1.857	0.174	0.614	0.617	-0.003	363
32/16	28/16	1	369	1.024	0.312	0.612	0.628	-0.016	374
32/18	34/18	1	170	1.281	0.259	0.599	0.586	0.013	175
32/16	34/16	1	180	0.144	0.705	0.560	0.559	0.001	185

Note. RM-ANCOVA = Repeated-Measures Analysis of Covariance; DF = degrees of freedom.

Individual Egress Times - Main Effect of Seat Width

Multiple RM-ANCOVAs were performed to evaluate the main effect of seat width on individual egress times while accounting for the previously identified covariates. Three additional ANCOVAs were performed, and all three were insignificant at the p = .05 level (Table 29). There were no significant differences in individual egress times due to seat width when accounting for the covariates of gender, girth, age, and KtF.

Table 29

RM-ANCOVA: Main Effect of Seat Width on Individual Egress Times

Comp	arison	DF	Error DF	F	р	Me	ans	Delta	Ν
32/18	32/16	1	537	0.610	0.435	0.594	0.599	-0.005	542
28/18	28/16	1	367	0.147	0.702	0.619	0.626	-0.007	372
34/18	34/16	1	176	0.160	0.690	0.579	0.556	0.023	181

Note. RM-ANCOVA = Repeated-Measures Analysis of Covariance; DF = degrees of freedom.

Discussion

This study addressed multiple questions within two specific domains: (1) the anthropometric makeup of the American flying public and (2) the evacuation safety implications of seat dimensions within transport category airplane cabins. Of note, a significant amount of collected data is not reported in this first in a series of reports. Future publications will report collected data not directly related to the seat pitch/seat width or anthropometric questions, such as the

participant questionnaire response, participant injuries, and instances of odd participant behavior observed during the evacuations.

Demographics and Anthropometrics

In addition to the research question investigating the ability of the flying public to sit in a range of seats either at or below the minimum seat pitch, this study also addressed questions and criticisms about the suitability of CAMI's standard practice of recruiting research participants from within the local Oklahoma population for evacuation research projects. The Principal Investigators for this study used a contract personnel service to locate and recruit research participants to ensure that CAMI researchers were not directly involved in nor influenced participant recruitment. In response to previous criticism over selective recruitment, CAMI researchers have maintained that CAMI's evacuation studies are conservative compared to the U.S. population because the Oklahoma population is typically larger, heavier, and can be assumed to be slower than the average U.S. population. Oklahoma is ranked as one of the heaviest states in the union, with 30% to 38% of adults classified as obese since 2011 (Centers for Disease Control and Prevention, 2020). Evidence that CAMI evacuation research participants are larger than the general U.S. population was seen in the CAMI Access to Egress studies of the 2000s (McLean et al., 2002) when CAMI data were compared with available contemporary U.S. population anthropometric data. This trend continued within the current study. Comparing study participant anthropometrics to the latest available NHANES data showed that, except for the 95th percentile female weight, the present study participants were slightly larger than the American public. While not as conservative as previous CAMI studies, wherein the participants were, on average, statistically larger and heavier than the general U.S. population at the time, this finding demonstrates that, anthropometrically, the current study population was slightly larger and heavier, and thus could be considered generally to move slower than the general U.S. population.

To address the research question concerning which body dimensions affect a person's ability to fit into an aircraft seat, this study found that six of 775 participants (less than 1%) were unable to fit in the experimental seat mock-up at the 28-inch (71.12-cm) seat pitch. With one exception, the anthropometrics of participants who were unable to sit in the experimental seat mock-up strongly correlated with BtK above the 95th percentile for both male and female participants. Upon video review, the one exception was a participant who was unable to sit mainly due to the interaction of weight, girth, and height, leading to an inability to traverse easily across the seats to reach and sit in the middle seat. This participant may have been able to sit in the aisle seat of the mock-up but would have found considerable difficulty attempting to sit in the FlexSim seats with their fixed armrests and spacers used to manipulate seat width experimentally.

The seats used in this study were modeled after an older design utilizing thicker seat cushions which provide less occupiable space (Dimension A) for a given seat pitch than is typical of those

currently flying². This, in turn, supports the conclusion that the study seats provided a conservative assessment of each seat pitch evaluated, since the space between rows they provide is less than provided by modern seats at the same pitch. However, without a formal survey of the Dimension A of the flying fleet, this report must itself be conservative in its generalizability (see Limitations, final paragraph). Even working within that limitation, the study findings indicate that the percentage of the flying public who would find it difficult to occupy a 28-inch (71.12-cm) seat pitch is extremely small. This percentage increased as seat pitch and Dimension A reduced, with 62 study participants (8%; six unable to fit in the 28-inch mock-up and 56 self-reporting the inability to fit in the 26-inch mock-up) being unable to sit in the 26-inch (66.04-cm) experimental set mock-up. The percentage of passengers who find it difficult to fit in an airplane seat could be higher still if the airplane is at full occupancy. A review of the video data showed many study participants had to move the seat backs forward in the 26-inch (66.04 cm) seat pitch configuration just to be able to access the seat and to sit—an option that would be curtailed in an actual airplane should the forward seats be occupied, and a possible detriment in an evacuation.

Seat Dimensions and Egress

Building on previous CAMI evacuation research findings, this study identified key participant characteristics that accounted for significant variation in egress times. In addition to previously identified characteristics of participant age, girth, and gender, this study identified participant KtF as a covariate of interest. Post hoc correlational analysis showed small positive correlations between the mean egress times and girth, age, and KtF—as these three measurements increased, egress times also increased. However, in contrast to previous CAMI research, male participants tended to have a higher average mean egress time than female participants. This was an interesting initial finding; however, additional post hoc correlational analyses indicated that there was a stronger positive correlation between girth and age for male participants and that the male participants were, on average, girthier than the female participants. A final post hoc analysis revealed that the study population conformed to previous findings in that, as female age and girth increased, their evacuation times increased (i.e., they become slower) when compared with similar age/girth combinations of male participants; there simply were fewer large, older female participants involved in this current study than previous CAMI evacuation studies.

For the second research question, this project achieved a conservative and comprehensive laboratory assessment of the effects of seat pitch and seat width on egress. Starting with an evaluation of group egress times, we found no significant statistical differences in egress time based on seat pitch, seat width, or a combination of the two. No statistically significant

² Informal field measurements taken by members of the research team between December 2018 and February 2020 found that the Dimension A of seats in the economy section of in-use aircraft were approximately 1 to 1.5 inches greater than the Dimension A of the seats used in this project.

difference in egress times was noted across the 12 groups as a whole or when breaking down the groups into sub-groups to evaluate different sets of the independent variables. Individual egress times were analyzed once outliers were removed, which, as shown in Appendix F, were concentrated in the individual egress times in the control seat pitch of 32 inches (86.36 cm; 16 outliers of a total of 38 outliers, or 47%). Both outlier removal and accounting for the variability attributed to participant individual differences increased statistical power and the ability to detect significant differences (if any) in individual egress times. The analyses indicated that, while there were differences in mean egress times among the different seat pitches and seat widths, the differences were so minuscule (tenths to ten-hundredths of a second) to be neither statistically nor practically significant.

Limitations

As discussed in McLean (2001), airplane evacuations are chaotic with many variables that can change and influence outcomes, and attempting to study everything in a single project is an exercise in futility. The factorial approach taken by the current study and by previous evacuation research studies is logical. By distilling individual variables critical to an evacuation and testing them in near-isolation, one can build, piece by piece, a picture of emergency evacuations and what variables critically affect the safety of the flying public. Examples of previously identified critical variables include equipment such as escape slides (McLean et al., 1996, 1999), aisle configuration and lighting (Muir & Cobbett, 1996), access to exits (McLean et al., 2002), or smoke inside the cabin (Muir et al., 1992). The current study followed the same factorial approach and isolated *only* seat pitch and seat width for study via live evacuations. The study findings are a small, but relevant, part of the many variables that influence real-world airplane evacuations.

Study results indicate that evacuations at a narrow seat pitch are safe for virtually all (99%) of the able-bodied population. However, the study results do not consider passenger comfort (or the lack thereof), which impacts a passenger's sense of well-being during a flight (Kremser et al., 2012). While this study did collect self-reported information on participants' feelings about their seating experiences, those data, along with the other self-reported data, will be presented in future reports. The current report focused on the safety aspect of seat pitch and seat width concerning evacuation time, just as the FAA's regulatory mandate focuses on the safety of the flying public. Ensuring passenger comfort is not within the FAA's regulatory mandate. Passenger comfort is left to the airlines, and a result of the choices passengers make when making travel arrangements.

Dimension A of airplane seats is arguably a better occupiable space measurement than seat pitch; however, the researchers were unable to find any published survey or study of Dimension A in any iteration of the flying fleet for a direct comparable reference to the Dimension A used in this project. The relationship between the Dimension A that were used in this project and the flying fleet were instead inferred from a logical assessment. That assessment comparing modern seats (with typically thinner cushions and smaller/relocated tray tables and magazine storage) to the 1980s and 1990s era seats used for the experimental seating mock-up, and the FlexSim seats which were modeled on them. A formal survey of the Dimension A of the flying fleet, for reference, would allow for better generalizability of the findings of this study.

Conclusions

Following the factorial approach to evacuation research described by McLean (2001), the current study attempted to obtain an objective assessment of the influence of seat pitch and seat width on egress time. This study adds to the body of knowledge of previous airplane evacuation research with the findings of no discernable difference in evacuation times due to seat dimensions. Combined with this previous knowledge, a logical assessment shows that additional variables, that may have or have already been shown to influence evacuation times (e.g., evacuation slides) would mask seat dimension effects on egress times. The results of the current study support McLean et al. (2002), who indicated that as long as ergonomic minima are maintained, an aircraft's interior configuration does not have a significant impact on evacuations. Although, given the nature of new, emerging airplane interior configurations and designs, evacuation research should continue.

This study examined the previously mentioned ergonomic minima and found that the experimental seat pitches, which are similar to the seat pitches currently found on flying commercial large transport category aircraft, should provide protection and not impede egress for 99% of the general U.S. population. However, the results also indicated that reduction of Dimension A past the 28-inch (71.12-cm) seat pitch used in this study (Dimension A of 25 inches [63.5cm]) begins to have a detrimental impact on a larger percentage of the population, since more average-sized Americans are unable to fit in narrower seat pitches, which in turn may impede egress.

This study developed standard anthropometric data points and measurement procedures for use in future CAMI evacuation research studies. This standardization will facilitate developing a database for future projects with similar anthropometric data and will be available for use by researchers and manufacturers in the validation and verification of airplane evacuation computer models.

The study's findings confirm the NHANES data that the general U.S. population is getting larger and heavier, although this did not significantly impact egress time as expected based on previous research. However, the findings lend support for continued, ongoing evaluation of U.S. population anthropometric data, specifically for anthropometric data that may interact with airplane seat dimensions, because while airplane seat size may remain unchanged, passenger size and shape may change enough that ergonomic minima shift to being unfavorable for safe egress.

References

- Butcher, N. J., Barnett, J. C., & Buckland, T. (2020). *Emergency Evacuation of Commercial Passenger Aeroplanes, Second Edition, 2020.* Royal Aeronautical Society. <u>https://www.aerosociety.com/media/14129/raes-emergency-evacuation-of-commercial-passenger-aeroplanes-paper-second-edition-june-2020.pdf</u>
- Centers for Disease Control and Prevention (2020). *Data, Trend and Maps*. National Center for Chronic Disease Prevention and Health Promotion, Division of Nutrition, Physical Activity, and Obesity. Retrieved July 16, 2020, from <u>https://www.cdc.gov/nccdphp/dnpao/data-trends-maps/index.html</u>.
- Centers for Disease Control and Prevention. (2020, March). *NHANES Questionnaires, Datasets, and Related Documentation*. Retrieved March 19, 2020, from https://wwwn.cdc.gov/nchs/nhanes/continuousnhanes/default.aspx?BeginYear=2017
- Emergency landing dynamic conditions. 14 C.F.R. § 25.562 (1988). https://www.govinfo.gov/app/details/CFR-2011-title14-vol1/CFR-2011-title14-vol1sec25-562
- Freed, J. (2013). Skinny Seats: New seats let airlines squeeze in more passengers. *Dallas News*. <u>http://res.dallasnews.com/interactives/2013_October/AirlineSeats/index.html#.X7Z_L8h</u> <u>TmUl</u>
- Fryar, C. D., Gu, Q., Ogden, C. L., & Flegal, K. M. (2016). Anthropometric Reference Data for Children and Adults: United States, 2011–2014. National Center for Health Statistics. Vital Health Stat 3(39). <u>https://www.cdc.gov/nchs/data/series/sr_03/sr03_039.pdf</u>
- Hotzman, J., Gordon, C. C., Bradtmiller, B., Corner, B. D., Mucher, M., Kristensen, S., Paquette, S., & Blackwell, C. L. (2011). *Measurer's handbook: US Army and Marine Corps anthropometric surveys, 2010-2011* (Technical Report, Natick/TR-11/017). U.S. Army Natick Solider Research, Development and Engineering Center.
- Kremser, F., Guenzkofer, F., Sedlemeier, C., Sabbah, O., & Bengler, K. (2012). Aircraft seating comfort: the influence of seat pitch on passenger' well-being. *Work*, 41(Supplement 1), 4936-4942. <u>https://doi.org/10.3233/WOR-2012-0789-4936</u>
- McDowell, M. A., Fryar, C. D., & Ogden, C. L. (2009). Anthropometric reference data for children and adults: United States, 1988-1994. *Vital and health statistics. Series 11, Data* from the National Health Survey, (249), 1–68.

- McLean, G. A., (2001). Access-to-egress: a meta-analysis of the factors that control emergency evacuation through the transport airplane type-III overwing exit. Office of Aerospace Medicine Technical Report DOT/FAA/AM-01/02, Washington, D.C: U.S. Department of Transportation.
- McLean, G. A., & Corbett, C. L. (2004). Access-to-egress III: repeated measurement of factors that control the emergency evacuation of passengers through the transport airplane type-III overwing exit. Office of Aerospace Medicine Technical Report DOT/FAA/AM-04/02, Washington, D.C: U.S. Department of Transportation.
- McLean, G. A., Corbett, C. L., Larcher, K. G., McDown, J. R., Palmerton, D. A., Porter, K. A., Shaffstall, R. M., & Odom, R. S. (2002). Access-to-egress I: interactive effects of factors that control the emergency evacuation of naïve passengers through the transport airplane type-III overwing exit. Office of Aerospace Medicine Technical Report DOT/FAA/AM-02/16, Washington, D.C: U.S. Department of Transportation.
- McLean, G. A., & George, M. H. (1995a). Aircraft evacuations through type-III exits I: effects of seat placement at the exit. Office of Aerospace Medicine Technical Report DOT/FAA/AM-95/22, Washington, D.C: U.S. Department of Transportation.
- McLean, G. A., & George, M. H. (1995b). Aircraft evacuations through type-III exits II: effects of individual subject differences. Office of Aerospace Medicine Technical Report DOT/FAA/AM-95/25, Washington, D.C: U.S. Department of Transportation.
- McLean, G. A., George, M. H., Funkhouser, G. E., & Chittum, C. B. (1996). Aircraft evacuations onto escape slides and platforms I: effects of passenger motivation. Office of Aerospace Medicine Technical Report DOT/FAA/AM-96/18, Washington, D.C.: U.S. Department of Transportation.
- McLean, G. A., George, M. H., Funkhouser, G. E., & Chittum, C. B. (1999). Aircraft evacuations onto escape slides and platforms II: effects of exit size. Office of Aerospace Medicine Technical Report DOT/FAA/AM-99/10, Washington, D.C.: U.S. Department of Transportation.
- Mohler, S.R., Swearingen, J.J., McFadden, E.B., & Garner, J.D. (1965). *Human factors of emergency evacuation*. Office of Aerospace Medicine Technical Report DOT/FAA/AM-65/7, Washington, D.C.: U.S. Department of Transportation.
- Muir, H. C., Bottomley, D. M., & Hall, J. (1992). *Aircraft evacuation: competitive evacuations in conditions of non-toxic smoke*. CAA Paper 92005. Civil Aviation Authority.

- Muir, H., & Cobbett, A. M. (1995). *Influence of cabin crew during emergency evacuations at floor level exits*. CAA Paper 95006. Civil Aviation Authority.
- Muir, H., & Cobbett, A. (1996). Aircraft evacuation tests, an initial assessment of the influence of various aisle configurations and lighting conditions under different evacuation scenarios. Prepared for the JAA Type III Exit Ad Hoc Working Group. College of Aeronautics, Cranfield University.
- Muir, H. C., Marrison, C., & Evans, A. (1989). *Aircraft evacuations: the effect of passenger motivation and cabin configuration adjacent to the exit.* (CAA Paper 89019). College of Aeronautics, Cranfield University.
- NHANES Questionnaires, Datasets, and Related Documentation. (2020, March). Retrieved March 19, 2020, from <u>https://wwwn.cdc.gov/nchs/nhanes/continuousnhanes/default.aspx?BeginYear=2017</u>
- NHANES About the National Health and Nutrition Examination Survey. (2017, September 15). Retrieved February 20, 2020, from https://www.cdc.gov/nchs/nhanes/about_nhanes.htm
- Paskoff, L. N., & Anderson, R. G. (2016). Index of historical research reports and documents in the protection and survival laboratory at the civil aerospace medical institute. Office of Aerospace Medicine Technical Report DOT/FAA/AM-16/1
- United Kingdom Civil Aviation Authority. (1988). *Airworthiness Notice (AN) 64: Minimum Space for Seated Passengers*.

Appendix A: Pre-Test Participant Information Form

As part of my participation in this project, I agree to provide the information requested below. This includes my age, gender, select recent health information, and evacuation history. I understand that my anthropometric information will be recorded by a trained member of the research staff. I understand that I may retrieve this information form should my participation in this project not be needed. I certify that any information I provide is accurate to the best of my ability (Check One):Yes_____ No_____

What is the high	nest level of education you have completed (c	ircle on	ne)?
Some high school	High school graduate or equivalent	Some	college
Associates Degree	Bachelor's Degree	Gradu	ate degree
What is your age (in years)?			
What is your gender?			
Have you participated in eva	cuation research or training in the past (circle	e one)? Yes	No
Have you recently (within th or ankles?	e last 6 months) undergone surgery related to	your b	ack, legs, feet,
or anxies:		Yes	No
Are you currently under the affect your mobility or reaction	influence of alcohol or drugs (prescription or ion time?	otherwi Yes	ise) which may No
Do you currently have troubl	le moving quickly?	Yes	No
•	c condition which may affect your ability to e nporary loss of hearing, balance issues, etc)?		an aircraft No
Do you wish to continue you	r participation in this study?	Yes	No

To be filled in by research staff

Participant Vest Number:

Appendix B: Informed Consent to Participate in Research Study

(FAA Evacuation Research Project 2019)

Principal Investigator (PI): **David Weed**, M.A., Civil Aerospace Medical Institute Co-investigators: **Melissa Beben**, M.S., Civil Aerospace Medical Institute Sponsors: **Federal Aviation Administration** Contractor: **SGC23**

Invitation to Participate in Research Study

David Weed invites you to participate in a research study about the Effects of Seat Dimensions on Airplane Egress. This study is sponsored by the Federal Aviation Administration (FAA) and funded by the Fire and Cabin Safety Technical Committee Representative Group (F&CS TCRG), who have no financial interest in this study. This study is being conducted to partially meet requirements set forth in the FAA Reauthorization Act of 2018 (Public Law #115-254). The study will be conducted at the Mike Monroney Aeronautical Center (MMAC) Campus, Civil Aerospace Medical Institute (CAMI) Building, and the Flexible Aircraft Cabin Simulator (FlexSim), located adjacent to CAMI. The estimated total of participants who will take part in this study is at least 720 people, consisting of 12 groups of at least 60 participants each.

You have been hired by SGC23 as a possible research participant for this project. You have been selected as a possible participant in this study because you are a representative of the flying public, have no previous airplane evacuation experience, real or simulated, and are reasonably healthy, mobile, and not under the influence of any alcohol or drugs, prescription or otherwise, which may impair your mobility, cognition, or decision-making process, and are not receiving any form of disability payment. Any potential participant having previous airplane evacuation experience, and not reasonably healthy, mobile, or who is under the influence of any alcohol or drugs, prescription or otherwise, which may impair your mobility, cognition, or decision-making process, or receiving any form of disability payment may impair your mobility, cognition, or decision-making process, or receiving any form of disability payment may not participate in the study. Please take some time to consider these requirements and review this document. If you meet the requirements and decide to participate, after consideration and a verbal review with the researcher, please sign this form to show that you want to voluntarily take part. Please do not sign this document until you have fully reviewed it. Also, please keep in mind that, even after signing this document, you may withdraw from participation at any time.

Description of participant involvement

If you agree to participate in this study, your involvement will last approximately 5 hours. During this time, you will be asked to arrive at the MMAC Visitors Center, located at 6500 S. MacArthur Blvd, Oklahoma City, Oklahoma. You will be prohibited from bringing any extra items with you other than your identification and any keys for transportation. Cell phones and purses are explicitly forbidden and must be left in a vehicle or with the contractor representative for the duration of your participation in this project. At the MMAC visitors center you will receive a group briefing about this form and project and be given a chance to sign this form to signal your voluntary participation in this project. After signing, you will be given a participant number and transported to the CAMI building for anthropometric recording, including measurement of your height, weight, girth, shoulder width, sitting hip breadth, sitting knee to floor height, and sitting buttocks-to-knee length, and pre-test briefing. Next, you will go

to the Flexsim and participate in, at most, four simulated airplane evacuations, each with a flight attendant and slightly different cabin configurations. Each of these evacuations will be going through one designated floor level exit onto a ramp leading to grass or concrete. After the evacuations, you will be taken back to the CAMI building for debriefing, and transported back to the MMAC visitors center for any final paperwork with SGC23 before being dismissed.

Voluntary nature of the study

Participation in this research project is completely voluntary. You have the right to withdraw from this study at any point during or between trials without penalty or loss of benefits to which you are otherwise entitled. If you choose to withdraw before full completion of the study, you will be paid for the time worked by SGC23 as calculated from the time of initial briefing at the MMAC visitor's center, to the time of your withdrawal. If you choose to withdraw before the evacuation trials have started, you may request your demographic and anthropomorphic data be returned to you. If you choose to withdraw after participating in any evacuation trials, your data will be retained for the integrity of the research data already collected.

Potential Benefits

Your direct benefit for participating in this project is your payment from SGC23. You may qualify for an additional bonus for todays participation as well. This project will benefit aviation safety and the flying public as a whole by providing information to allow the FAA to maintain or improve safety on commercial aircraft.

Risks and discomforts

The researcher has taken steps to minimize the risk of this study. Even so, you may experience some risks related to your participation. Previous evacuation research has included participant injuries including bruises, lacerations, strains, sprains, and/or broken bones. These injuries have been the result of slips, trips, falls, over-vigorous inter- participant interaction, or a failure to properly navigate obstacles during an evacuation. You may experience discomfort during the anthropometric measurement portion of this project as a same sex researcher will measure around your waist with a tailor's tape measure, and, with an anthropometer, touch the tops of your shoulders, the front and top of one of your knees, and the sides of your hips while seated. You may also experience discomfort in the form of loud noises and uncomfortable simulated airplane seating during the simulated evacuation trials.

Compensation

You will be paid \$100 by SGC23 for your participation in this study. You have the possibility of earning a 25% bonus for each trial you are among the first 70% of participants to evacuate the FlexSim during the experimental trials for a potential to earn up to an additional \$100. If, during the testing today, it is determined that you have willfully or intentionally caused harm to another participant in the course of the evacuation trials, you will not be eligible for this bonus compensation.

Participant's Rights

You will not give up any legal rights or release any individual or institution from liability for negligence by signing this form and participating in this study. You have the right to withdraw from this study at any point during or between trials without penalty or loss of benefits to which you are otherwise entitled.

You have the right to be informed should any new findings develop during the course of this research project that may relate to your decision to continue participation.

By signing this form, you agree to allow still photographs and/or videos to be made as required during the research with the understanding that these records are the property of the U.S. Government. You will not be entitled to monetary or other benefits, now or in the future, for the use of this material.

You have the right to receive and keep a signed copy of this form for your records. You have the right to receive an electronic copy of any publications relating to this research project. You can contact the P.I. at the number provided at the bottom of this form.

Participation in this research project does not protect you from legal consequences should it be determined you have intentionally harmed another participant in the course of this project.

Cost to Participant

You will not incur any costs for participating in this research study.

Confidentiality

All paper records created during the course of this study will be kept in a locked file cabinet maintained by the Protection and Survival Laboratory, Cabin Safety Research Team, in the CAMI building. All records of this study will refer only to the participant number you will be assigned should you agree to participate in this study. Electronic data, including all audio-visual recordings, collected during this research project will be kept on a password protected, external storage drive, kept in a locked filing cabinet when not in use. All still photographs or videos used in publications related to this research project will have participant faces blurred or otherwise obscured to ensure participant confidentiality. In the event of any publication or presentation resulting from the research, no personally identifiable information will be shared. The recordings and data generated from this project may be used or distributed by the researchers without being required to obtain your consent in addition to this document.

All paper records and electronic data collected or generated from this project will be maintained, as stated above, for a minimum of 15 years at CAMI. After that time, if the records are deemed essential, they will be maintained at CAMI, otherwise they will be transferred to the National Archives in accordance with FAA order 1350.14B.

Observers from the FAA Evacuation Aviation Rulemaking Committee may or may not be observing this particular days trials. Any such observers will be required to remain sequestered from all research participants and will be bound by federal employment or nondisclosure agreement to federal regulations requiring confidentiality and other protections for human subjects.

By participating in this study, you are agreeing not to disclose any personal information about any other participants in this study that you may acquire through the course of your participation with the understanding that they will extend you the same courtesy.

Injury

Every effort to prevent injury as a result of your participation will be taken. It is possible, however, that you could develop complications or injuries as a result of participating in this research study. In the event of

injury during this research project, first aid will be provided by on-site first responders. Any required followon care will be coordinated by your contractor's representative and the first responders.

Participation and Withdrawal

Your participation in this study is voluntary and it is your choice whether to participate or not. You may decline or withdraw participation from the study at any time. The choice to decline or withdraw from the study will not cause any penalty or loss of any benefit to which you are entitled as described above.

David Weed, or another research staffer, may decide to stop or withdraw you from the study under certain circumstances without your permission. Some possible reasons that you may be removed from the study are such as; a risk or harm to your medical or psychological interest; not following the study instructions; intentionally causing harm to yourself or others; or other administrative reasons. In the event that your participation in the study ends early, you may request or you may be requested to speak to the principal investigator and/or contractor representative.

At any time during this research study, the principal investigator or research team will share any new information that may affect your health or well-being, and will discuss your continued participation in the study.

Contact Information

If you have questions about the study, please ask them before signing this form. You can ask any questions that you have about this study at any time.

For questions, concerns or complaints about this study, please contact the principal investigator, David Weed at 405-954-9218 (email: David.Weed@faa.gov) or research staff Melissa Beben at 405-954-7528 (email: Melissa.Beben@faa.gov).

If you feel that you have been treated unfairly, or you have questions regarding your rights as a research participant, you may contact the Civil Aerospace Medical Institute Institutional Review Board (a group of people who review the research to protect your rights) at 405-954-1000, Dr. Thomas Chidester.

Audio/Visual Records of Participants

- Audio/video will be used as a part of the study procedures.
- Upon complete of the study, these recordings will be retained for data analysis and may be used in presentations or publications related to this project.
- Please sign below if you are willing to be recorded.
- You will not be able to participate in this research project if you are not willing to be recorded

Printed Name of Participant

Signature of Participant

Date

Signature and Consent to be in the research study

I have been informed about the purpose, procedures, possible benefits and risks of this research study. I have read (or someone has read to me) this form, and I have received a copy of it. I have had the opportunity to ask questions and to discuss the study with an investigator. My questions have been answered to my satisfaction. I have been told that I can ask other questions any time. I voluntarily agree to participate in this study. I am free to withdraw from this study at any time without the need to justify my decision. If I withdraw, I will not lose any benefits to which I am otherwise entitled. I agree to cooperate with the principal investigator and the research staff and to inform them immediately if I experience any unexpected or unusual symptoms. I agree to not disclose any personal information about my fellow participants to anyone.

Participant: By signing this consent form, you indicate that you are voluntarily choosing to take part in this research.

Printed Name of Participant

Signature of Participant

Date

Investigator

Principal Investigator:

I have fully explained this study to the participant or his/her representative to the best of my ability. As a representative of this study, I have explained the purpose, the procedures, the possible benefits and risks that are involved in this research study. I have answered the participant's questions to his/her satisfaction before requesting the signature(s) above. I confirm that the individual has not been coerced into giving consent, and the consent has been given freely and voluntarily. There are no blanks in this document. A copy of this form has been given to the participant or his/her representative.

Printed name of Investigator

Signature of Investigator

Date

Time

Appendix C: Evaluation of Aircraft Cabin Mock-up Seat #5 Post-test Questionnaire (FRONT AND BACK)

What is your par	ticipant number	?								
How many fligh	ts have you been	on in the	last 12 month	s?						
0	1-3	3	4-6	7-9	10+					
On a scale of 1 (flying on passen		o 5 (very e	xperienced), I	how would	you rate you	r experience at				
1 No Expe	2 prience	Som	3 e Experience	4	5 Very Experienc	ed				
Were you able to	o sit in the seat n	umber 5 (n	niddle row, m	niddle seat)	? Yes	No				
	On a scale of 1 (very difficult) to 5 (very easy), how easy was it to <u>get in to</u> seat number 5 (middle row, middle seat)?									
N/A Could not sit	1 Very Difficult	2	3 Neutral		4 Ve	5 ery Easy				
On a scale of 1 ((middle row, mi	•	5 (very ea	sy), how easy	y was it to g	<u>get out of</u> sea	t number 5				
N/A Could not sit	1 Very Difficult	2	3 Neutral		4 Ve	5 ery Easy				
On a scale of 1 ((middle row, mi		uble) to 5 (v	very comforta	ble), how v	would you rat	te seat number 5				
N/A Could not sit	1 Very Uncomfortab	2 le	3 Neutral		4 Ve	5 ery Comfortable				
	On a scale of 1 (very difficult) to 5 (very easy) how difficult do you think it would be for you to get out of seat number 5 (middle row, middle seat) quickly?									
	1 Very Difficult	2	3 Neutral		4 v	5 ery Easy				

Appendix C - 1

On a scale of 1 (very unsafe) to 5 (very safe), how safe do you think seat number 5 (middle row, middle seat) would be to use on a short (30 to 120 minute) flight?

1	2	3	4	5
Very Unsafe		Neutral		Very Safe

On a scale of 1 (very unsafe) to 5 (very safe), how safe do you think seat number 5 (middle row, middle seat) would be to use on a longer (2 hour+) flight?

1	2	3	4	5
Very Unsafe		Neutral		Very Safe

FAA Evacuation Study 2019 Between Trials Survey

What is your p	articipant number?			_	
What seat num	ber were you sitting	; in?		_	
	seat (next to the ma the middle seat and t		`		er seats), or a wall
	Aisle Seat	Middle Sea	at	Wall Seat	
On a scale of 1 trial?	(very difficult) to 5	(very easy), l	now easy w	vas it to <u>get in to</u>	your seat in this
	1	2	3	4	5
	Very Difficult		Neutral		Very Easy
On a scale of 1 trial?	(very difficult) to 5	(very easy), l	now easy w	vas it to <u>get out o</u>	<u>f</u> your seat in this
	1	2	3	4	5
	Very Difficult		Neutral		Very Easy
	(very uncomfortabl eating arrangement?	· · ·	comfortable	e), how would yo	u rate the
	1	2	3	4	5
	Very Uncomfortable		Neutral		Very Comfortable
On a scale of 1	(very unsafe) to 5 (very safe), ho 2	w safe do <u>s</u>	you feel the evacu 4	uation trial was? 5
	Very Unsafe		Neutral		Very Safe
On a scale of 1	(very slow) to 5 (ve	ery fast), how	fast do you	u think the evacua	ation trial went?
	1	2	3	4	5
	Very Slow		Neutral		Very Fast
On a scale of 1 were during th	(not helpful) to 5 (vector) (not helpful) to 5 (vector)	very helpful),	how helpfu	ıl do you think th	e flight attendants
	1	2	3	4	5
	Not Helpful	-	Neutral	•	Very Helpful

Append	dix E: FAA Evacu	ation Study	2019 Configura	tion Post T	est Survey
What is your par	ticipant number?				
Of the trials you	norticinated in wh	iah ana da va	w fact was the m	ost sofo?	
Of the trials you	participated in, wh	ich one do yo	ou leel was the <u>m</u>	<u>ost sale</u> ?	
	1 st	2 nd	3 rd	4 th	
Of the trials you	participated in, wh	ich one do yo	ou feel was the <u>le</u>	<u>ast safe</u> ?	
	1^{st}	2 nd	3 rd	4 th	
Of the trials you	participated in, wh	ich one do yo	ou feel had the <u>m</u>	ost comfor	table seat?
	1 st	2 nd	3 rd	4 th	
Of the trials you	participated in, wh	ich one do yo	ou feel had the <u>lea</u>	ast comfort	able seat?
	1^{st}	2 nd	3 rd	4 th	
Of the trials you	participated in, wh	ich one do yo	ou feel was the <u>ea</u>	isiest for yo	<u>ou</u> ?
	1^{st}	2 nd	3 rd	4 th	
Of the trials you	participated in, wh	ich one do yo	ou feel was the <u>m</u>	ost difficul	t for you?
	1 st	2 nd	3 rd	4 th	
•	very unsatisfied) to <u>ce</u> during these tria	· •	fied), how would	you rate yo	our satisfaction of
	1	2	3	4	5
Ve	ery Unsatisfied		Neutral		Very Satisfied
· · · · · · · · · · · · · · · · · · ·	very unsatisfied) to ants performance	· ·		you rate yo	our satisfaction of
Ve	1 ery Unsatisfied	2	3 Neutral	4	5 Very Satisfied

Thank you for your participation!

Appendix F: Removed outlier egress times

Determination of outliers was made by taking the mean and standard deviations of all individual egress times for each combination of seat pitch and width, finding those times that were above or below three standard deviations from the mean evacuation time. The following tables contain the means, standard deviations, and calculations of 3 standard deviations above and below the means for each combination of seat pitch and width. In addition to these descriptive statistics are lists of each participant and the time that was removed from each combination of seat pitch and width.

32/18				
-3	-0.1		Participant	IET
-2	0.14		152	1.7
-1	0.38	SD	156	1.4
Mean	0.62	0.24	324	2.67
+1	0.86		349	1.45
+2	1.1		826	1.67
+3	1.34		831	1.4
			850	1.67
			1002	1.6
			1036	2.9
			1056	1.77
			1149	1.92
			1249	1.57

32/16				
-3	-0.02		Participant	IET
-2	0.2		141	1.67
-1	0.42	SD	657	1.42
Mean	0.64	0.22	951	3.08
+1	0.86		1156	1.98
+2	1.08			
+3	1.3			

28	/18			
-3	-0		Participant	IET
-2	0.19		152	1.57
-1	0.4	SD	224	2.37
Mean	0.61	0.21	240	1.5
+1	0.82		541	1.75
+2	1.03		545	1.42
+3	1.24		731	1.78
			847	1.32

28/16				
-3	0.01		Participant	IET
-2	0.22		152	1.67
-1	0.43	SD	255	1.83
Mean	0.64	0.21	313	2.03
+1	0.85		724	2.47
+2	1.06			
+3	1.27			

34/18				
-3	0		Participant	IET
-2	0.2		919	1.33
-1	0.4	SD	950	1.3
Mean	0.6	0.2	951	1.37
+1	0.8		1155	1.47
+2	1		1206	1.32
+3	1.2			

34/16				
-3	0		Participant	IET
-2	0.19		1042	1.35
-1	0.38	SD	1106	1.57
Mean	0.57	0.19		
+1	0.76			
+2	0.95			
+3	1.14			