






Installation Instructions For Synergise / Graphite / Endurance 1000ml Soap Dispenser

Box Contents:


- 1 Dispenser
- 1 Opening Key
- 4 Fitting Screws and Plugs

Tools Required:


- Drill
- Screwdriver




Open the unit with the key provided.



Remove the reservoir and put to a side for installation.



Remove the reservoir & pump. Mark & screw the unit to the wall making sure to screw in the pump support in the correct position for either liquid or foam.



Reattach the reservoir and fill it with the relevant product to the pump supplied.



Close the dispenser then the unit will now be operational.