






Installation Instructions For Synergise / Endurance 2 Roll Dispenser

## **Box Contents:**


- 1 Dispenser
- 1 Opening Key
- 4 Fitting Screws and Plugs

## Tools Required:


- Drill
- Screwdriver




Open the unit with the key provided.



Drill the marked out holes to the size of the fixings provided then use a screwdriver to fix the unit to the wall. The unit should be hand tight to the wall.



Add the corematic rolls as shown above.



Close the unit and remove the key. The unit is now operational.