### EXCLUSIVE VIP PACKAGE

# simply sophisticated.

THE TERRACE AND PENTHOUSE COLLECTION



BOUTIQUE RESIDENCES AT YONGE AND DAVISVILLE





### The Getz

TWO BEDROOM + STUDY

### 1,723 SF TOTAL 775 SF PLUS 948 SF TERRACE







### The Davis

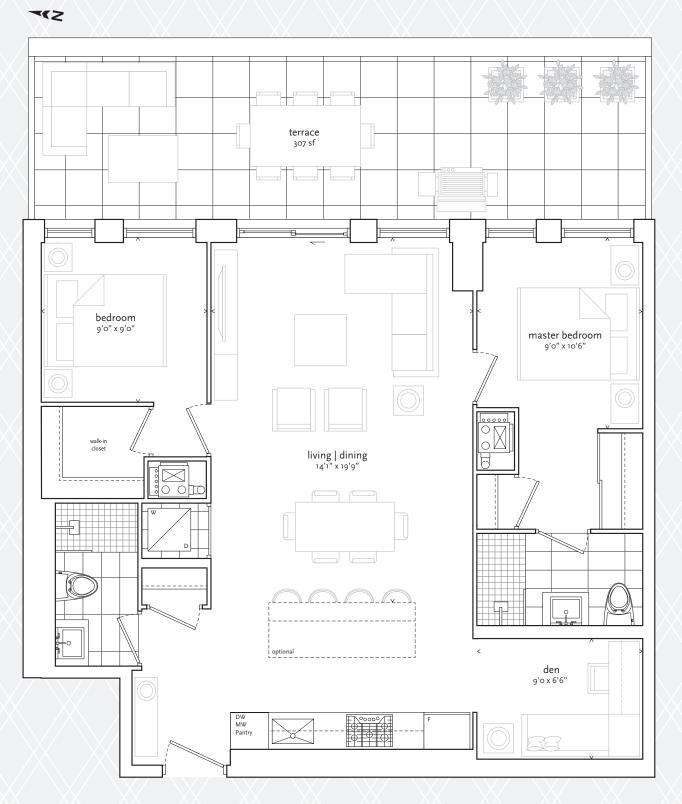
TWO BEDROOM + STUDY

### 1,241 SF TOTAL

817 SF PLUS 97 SF BALCONY + 327 SF TERRACE







### The Peterson

**TWO BEDROOM + DEN** 

#### **1,279 SF TOTAL** 972 SF PLUS 307 SF TERRACE







## The Marsalis

THREE BEDROOM + DEN

#### 1,807 SF TOTAL

1,246 SF PLUS 561 SF TERRACE







# The Fitzgerald

THREE BEDROOM + DEN

#### 1,884 SF TOTAL

1,433 SF PLUS 181 SF BALCONY + 270 SF TERRACE



# five two-storey penthouse collection

SUITE NAME	FACING	INTERIOR	EXTERIOR
The Lee	North & East	1,122 sf	39 sf Balcony & 520 sf Terrace
The Washington	North & West	1,262 sf	97 sf Balcony & 429 sf Terrace
The Bennett	South & East	1,550 sf	49 sf Balcony & 1,034 sf Terrace
The Parker	West	1,562 sf	172 sf Balcony & 495 sf Terrace
The Sinatra	South & West	1,887 sf	187 sf Balcony & 1,111 sf Terrace



BOUTIQUE RESIDENCES AT YONGE AND DAVISVILLE





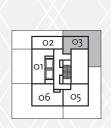
### The Lee

**TWO BEDROOM + FAMILY ROOM** 

#### 1,681 SF TOTAL

1,122 SF PLUS 39 SF BALCONY + 520 SF TERRACE


All dimensions, specifications, layouts and materials are approximate only and are subject to change without notice. Tile patterns may vary. Window size and location may vary. Actual usable floor space may vary from stated floor area. Bulkheads required for mechanical purposes such as kitchen and washroom exhausts and heating and cooling ducts have not been indicated. E.&O.E. Feb 2018





LEVEL 11





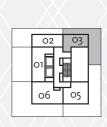
### The Lee

**TWO BEDROOM + FAMILY ROOM** 

#### 1,681 SF TOTAL

1,122 SF PLUS 39 SF BALCONY + 520 SF TERRACE

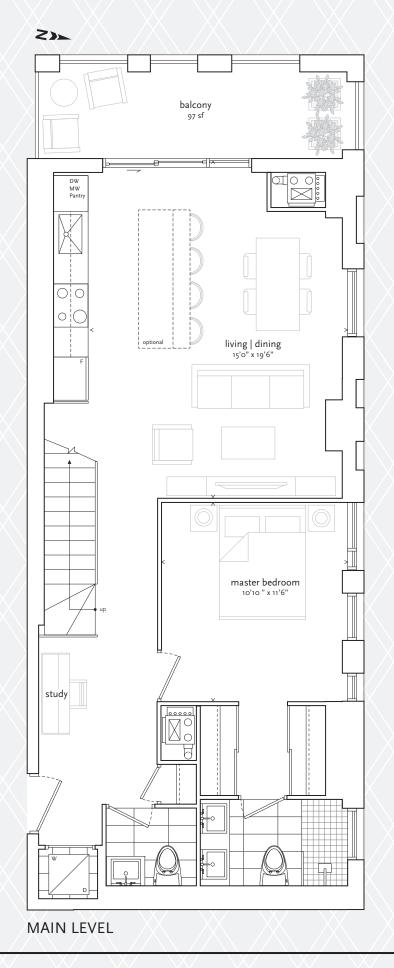
All dimensions, specifications, layouts and materials are approximate only and are subject to change without notice. Tile patterns may vary. Window size and location may vary. Actual usable floor space may vary from stated floor area. Bulkheads required for mechanical purposes such as kitchen and washroom exhausts and heating and cooling ducts have not been indicated. E.&O.E. Feb 2018





LEVEL 11





## The Washington

TWO BEDROOM + FAMILY ROOM

#### 1,788 SF TOTAL

1,262 SF PLUS 97 SF BALCONY+ 429 SF TERRACE

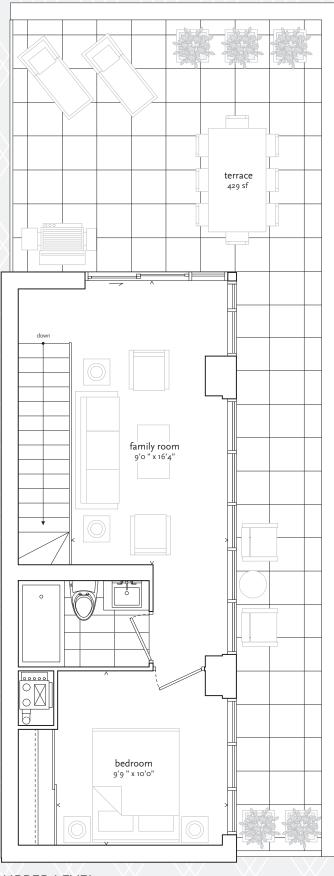
All dimensions, specifications, layouts and materials are approximate only and are subject to change without notice. Tile patterns may vary. Window size and location may vary. Actual usable floor space may vary from stated floor area. Bulkheads required for mechanical purposes such as kitchen and washroom exhausts and heating and cooling ducts have not been indicated. E.&O.E. Feb 2018





LEVEL 11





UPPER LEVEL

2>>

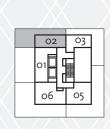
# The Washington

TWO BEDROOM + FAMILY ROOM

### 1,788 SF TOTAL

1,262 SF PLUS 97 SF BALCONY+ 429 SF TERRACE

All dimensions, specifications, layouts and materials are approximate only and are subject to change without notice. Tile patterns may vary. Window size and location may vary. Actual usable floor space may vary from stated floor area. Bulkheads required for mechanical purposes such as kitchen and washroom exhausts and heating and cooling ducts have not been indicated. E.&O.E. Feb 2018





LEVEL 11





### The Bennett

THREE BEDROOM + FAMILY ROOM + DEN + STUDY

#### 2,633 SF TOTAL

1,550 SF PLUS 49 SF BALCONY + 1,034 SF TERRACE

All dimensions, specifications, layouts and materials are approximate only and are subject to change without notice. Tile patterns may vary. Window size and location may vary. Actual usable floor space may vary from stated floor area. Bulkheads required for mechanical purposes such as kitchen and washroom exhausts and heating and cooling ducts have not been indicated. E.&O.E. Feb 2018



LEVEL 11





UPPER LEVEL

### The Bennett

THREE BEDROOM + FAMILY ROOM + DEN + STUDY

### 2,633 SF TOTAL


1,550 SF PLUS 49 SF BALCONY + 1,034 SF TERRACE

All dimensions, specifications, layouts and materials are approximate only and are subject to change without notice. Tile patterns may vary. Window size and location may vary. Actual usable floor space may vary from stated floor area. Bulkheads required for mechanical purposes such as kitchen and washroom exhausts and heating and cooling ducts have not been indicated. E.&O.E. Feb 2018



LEVEL 11





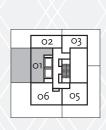
## The Parker

THREE BEDROOM + FAMILY ROOM + STUDY

#### 2,229 SF TOTAL

1,562 SF PLUS 172 SF BALCONY + 495 SF TERRACE


All dimensions, specifications, layouts and materials are approximate only and are subject to change without notice. Tile patterns may vary. Window size and location may vary. Actual usable floor space may vary from stated floor area. Bulkheads required for mechanical purposes such as kitchen and washroom exhausts and heating and cooling ducts have not been indicated. E.&O.E. Feb 2018





LEVEL 11





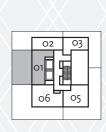
## The Parker

THREE BEDROOM + FAMILY ROOM + STUDY

#### 2,229 SF TOTAL

1,562 SF PLUS 172 SF BALCONY + 495 SF TERRACE

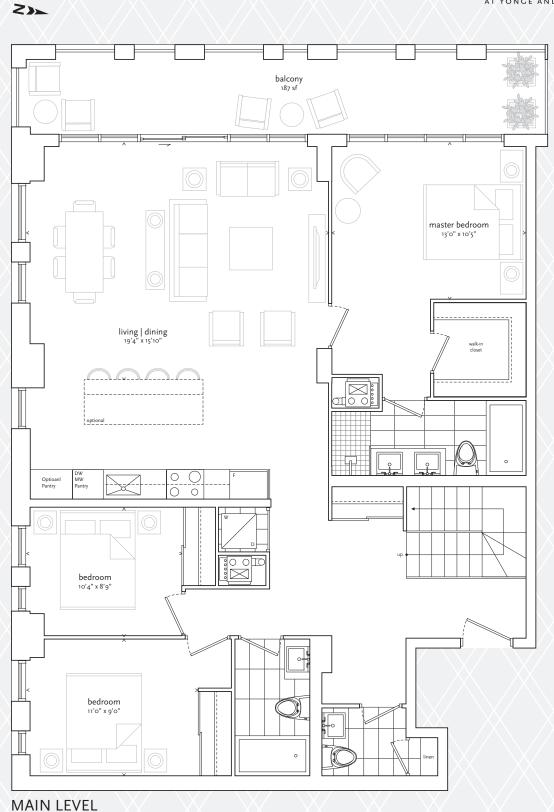
All dimensions, specifications, layouts and materials are approximate only and are subject to change without notice. Tile patterns may vary. Window size and location may vary. Actual usable floor space may vary from stated floor area. Bulkheads required for mechanical purposes such as kitchen and washroom exhausts and heating and cooling ducts have not been indicated. E.&O.E. Feb 2018





LEVEL 11





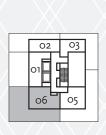
### The Sinatra

THREE BEDROOM + FAMILY ROOM + DEN

#### 3,185 SF TOTAL

1,887 SF PLUS 187 SF BALCONY + 1,111 SF TERRACE


All dimensions, specifications, layouts and materials are approximate only and are subject to change without notice. Tile patterns may vary. Window size and location may vary. Actual usable floor space may vary from stated floor area. Bulkheads required for mechanical purposes such as kitchen and washroom exhausts and heating and cooling ducts have not been indicated. E.&O.E. Feb 2018





LEVEL 11





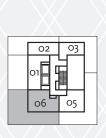
### The Sinatra

THREE BEDROOM + FAMILY ROOM + DEN

#### 3,185 SF TOTAL

1,887 SF PLUS 187 SF BALCONY + 1,111 SF TERRACE

All dimensions, specifications, layouts and materials are approximate only and are subject to change without notice. Tile patterns may vary. Window size and location may vary. Actual usable floor space may vary from stated floor area. Bulkheads required for mechanical purposes such as kitchen and washroom exhausts and heating and cooling ducts have not been indicated. E.&O.E. Feb 2018





LEVEL 11

### the finishing details



An intimate residence offering the very best for the urban lifestyle at Yonge and Davisville. Welcome to your home.

#### THE RESIDENCE

- > Eleven-storey boutique residence at Yonge and Hillsdale articulated
- Building architecture envisioned by RAW Design
- Lobby and amenities designed by EsQape Design
- Executive concierge services provided
  8 hours per day, 7 days a week
- > Fitness Centre with yoga area
- > Conveniently located pet spa
- > Designer appointed lounge with fully equipped kitchen and dining area
- Suite entry doors and corridors detailed by EsQape Design
- > Mail area conveniently located next to the lobby
- > Two elevators provide access from parking garage to 10th floor
- Parking for residents is available on levels P2, P3 and P4
- > Electric vehicle charging conduit are provided on each of the underground levels
- > Resident bicycle parking available on levels P1 and P2
- > Lockers for storage are available on levels P3 and P4
- Suites designed with exclusive use private balcony and/or terrace<sup>†</sup>
- > Waste and Recycling system with disposal chute access on each floor

#### YOUR HOME

- > Open concept suite design featuring approximately 9ft high ceilings on floors 2-6 and approximately 10ft high ceilings on floors 7-11 in all principal rooms<sup>†</sup>
- > Smooth ceilings throughout
- Expansive floor to ceiling double glazed low E windows<sup>†</sup>
- 7ft high interior swing doors with lever style handles
- > Wide plank laminate flooring in foyer, living/dining areas, bedroom(s), den, study and kitchen<sup>†</sup>
- > Ceramic tile flooring in laundry room
- Contemporary 4" square profile baseboards with coordinating door casing
- Suites designed with exclusive use balconies and/or terraces with sliding or swing door<sup>†</sup>.
- Outdoor spaces provided with electrical outlet, and gas bib for BBQ connection<sup>†</sup>
- > Hose bib provided on select terraces<sup>†</sup>
- > Low VOC paint. Semi-gloss white throughout laundry room, powder room and bathroom(s) areas. Flat white paint throughout all other principal rooms
- > All trim painted in white semi-gloss
- > White Decora style switches and receptacles throughout
- > In-suite fire sprinkler system
- Pre-wired for cable TV in all bedroom(s), living room and den
- > Pre-wired for telephone line in all bedroom(s), living room and den
- Ceiling light fixtures provided in foyer, kitchen and walk-in closet(s)<sup>†</sup>
- Capped ceiling outlet(s) in kitchen and living area<sup>†</sup>
- > Pre-wired for future high speed internet
- > In-suite Energy Star<sup>®</sup> front-load stacked washer and dryer

#### MODERN KITCHEN

- European inspired gourmet kitchen, approximately 13ft<sup>†</sup>\* long with integrated appliances:
  - . 30" paneled frost free integrated refrigerator with bottom drawer freezer
  - . 30" gas cooktop
  - . concealed hood fan
  - . 30" self-cleaning oven
  - . 24" paneled dishwasher
  - . in-cabinet stainless steel microwave, as per plan
- > Under cabinet lighting
- > Quartz countertop and back splash\*
- Single bowl under-mounted stainless steel sink and a single lever pull out faucet
- > Track LED light fixture<sup>†</sup>

#### CONTEMPORARY BATH

- Custom designed cabinetry\*, full-width and full-height mirror with quartz countertop in master ensuite<sup>†</sup>
- > Master ensuite bathrooms with double sink vanity and wall sconces<sup>†</sup>
- > Porcelain 12"x24" floor tile\*
- > Recessed ceiling light
- > 5ft soaker tub, with porcelain tile surround<sup>†</sup>
- Frameless shower stall with tempered glass, showerhead and recessed potlight<sup>†</sup>

#### PEACE OF MIND

- In-suite system to provide all-season individually controlled heating and cooling
- > In-suite speaker, intrusion alarm and concierge communication
- > Pre-wiring for future suite security system
- Control access to secured resident and visitor underground parking
- Key fob access from underground parking to elevator, lobby and main entrance

† as per plan

from vendor's material selection

Purchasers understand that the texture and smoothness of the finish on concrete surfaces will be to concrete forming industry standards. The Vendor shall have the right to substitute other products and materials for those listed in this schedule or provided for in the plans and specifications provided that the substituted materials are of a quality equal to, or better than, the products and materials so listed or so provided. Colours and specific finishes will depend on Vendor's package as selected. All specifications, dimensions and materials are subject to change without notice. All suites protected under Tarion Home Warranty Program. E.&O.E.





BOUTIQUE RESIDENCES AT YONGE AND DAVISVILLE

# uovoresidences.com

PRESENTATION GALLERY. 2112 YONGE STREET, JUST SOUTH OF HILLSDALE AVE.

EXCLUSIVE LISTING BROKERAGE: MILBORNE GROUP Renderings and illustrations are an artist's impresson. All details, sizes and specifications are subject to change without notice. E.&O.E. creative+strategy: the walsh group, april 2018 ©