

ST-A



PRIVACY SCREEN

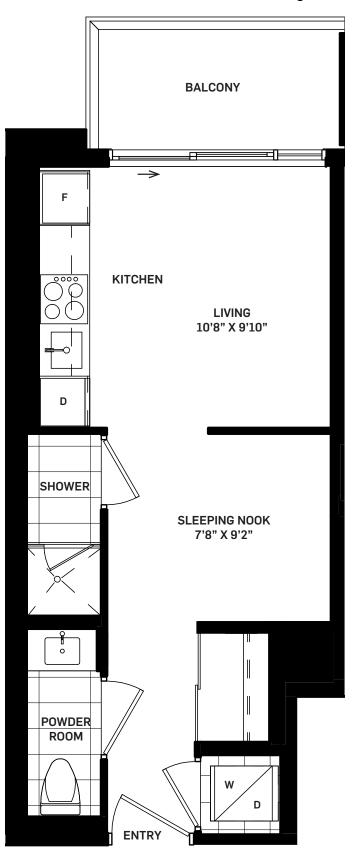
STUDIO

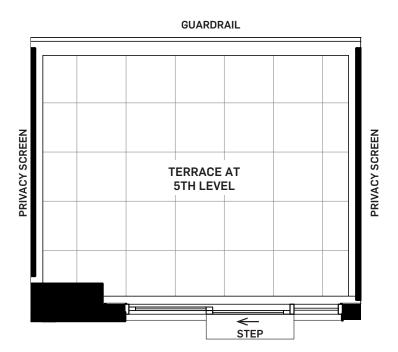
 Suite Area
 364 sq.ft.

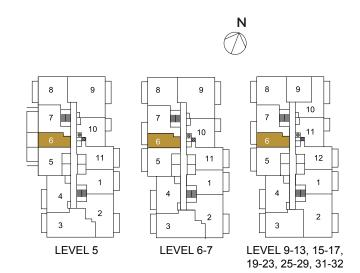
 Outdoor Area
 56 - 142 sq.ft.

 Total Area
 420 - 506 sq.ft.

www.assignmentstoronto.ca







All areas and stated room dimensions are approximate. Floor area measured in accordance with Tarion bulletin #22. Actual living areas will vary from stated floor areas. Size and location of windows may vary. The purchaser acknowledges that the actual unit purchased may be a reversed layout to the plan shown. Illustration is artist's concept. E. & O. E.

Outdoor area will vary depending on suite location within the building. Please speak with a Sales Representative for details.

Daniels
Iove where you live[™]



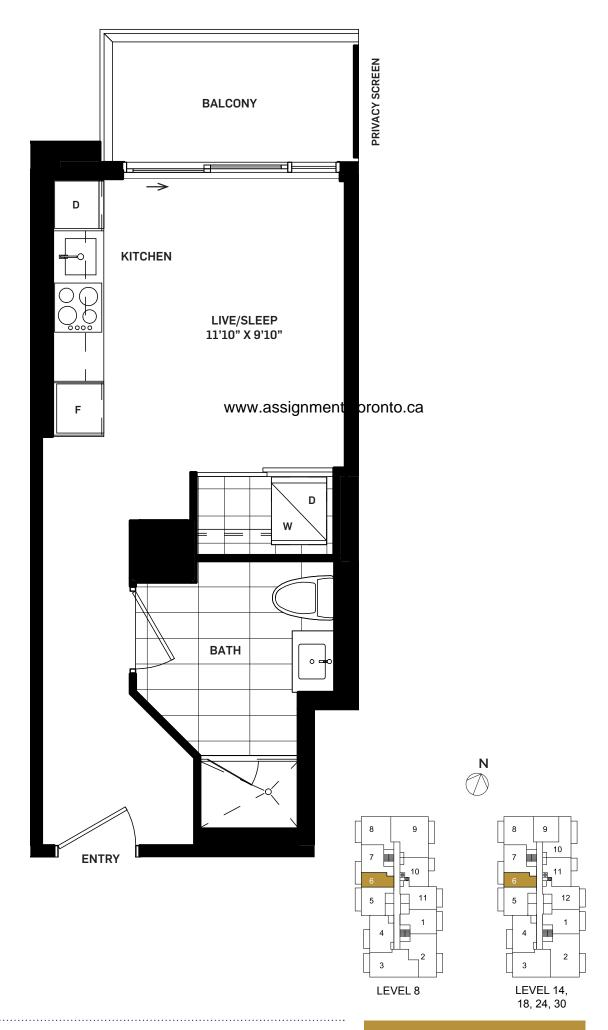
Haiku

ST-B (BF)

ARTWORKS **TOWER**

Suite Area **Outdoor Area Total Area**

364 sq.ft. 56 sq.ft. 420 sq.ft.



All areas and stated room dimensions are approximate. Floor area measured in accordance with Tarion bulletin #22. Actual living areas will vary from stated floor areas. Size and location of windows may vary. The purchaser acknowledges that the actual unit purchased may be a reversed layout to the plan shown. Illustration is artist's concept. E. & O. E.

Outdoor area will vary depending on suite location within the building. Please speak with a Sales Representative for details.

Daniels **love** where you **live**™ Easel

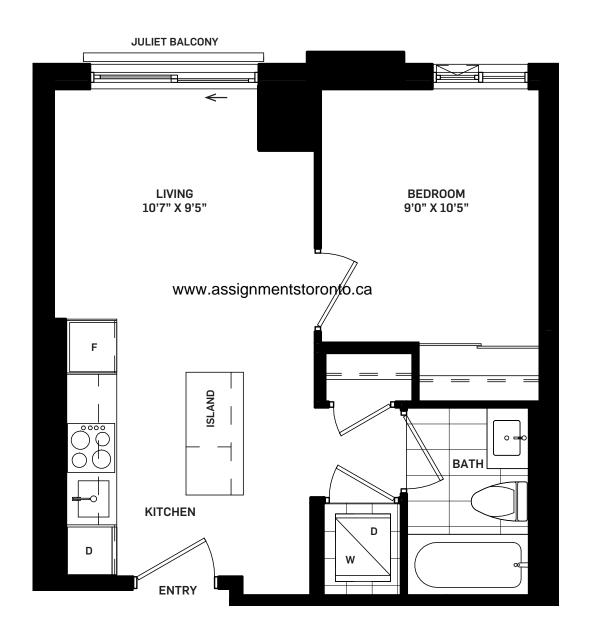
ARTWORKS **TOWER**

1 BEDROOM

Suite Area

447 sq.ft.

1A





LEVEL 9-32

All areas and stated room dimensions are approximate. Floor area measured in accordance with Tarion bulletin #22. Actual living areas will vary from stated floor areas. Size and location of windows may vary. The purchaser acknowledges that the actual unit purchased may be a reversed layout to the plan shown. Illustration is artist's concept. E. & O. E.



Niche 1B



L BEDROOM

 Suite Area
 539 sq.ft.

 Outdoor Area
 52 - 199 sq.ft.

 Total Area
 591 - 738 sq.ft.



All areas and stated room dimensions are approximate. Floor area measured in accordance with Tarion bulletin #22. Actual living areas will vary from stated floor areas. Size and location of windows may vary. The purchaser acknowledges that the actual unit purchased may be a reversed layout to the plan shown. Illustration is artist's concept. E. & O. E.

Outdoor area will vary depending on suite location within the building. Please speak with a Sales Representative for details.

Daniels Iove where you live™

LEVEL 9-32

LEVEL 6-8

LEVEL 5

Paintbrush

1C (BF)



BEDROOM

Suite Area Outdoor Area Total Area 551 sq.ft. 60 sq.ft. 611 sq.ft.



All areas and stated room dimensions are approximate. Floor area measured in accordance with Tarion bulletin #22. Actual living areas will vary from stated floor areas. Size and location of windows may vary. The purchaser acknowledges that the actual unit purchased may be a reversed layout to the plan shown. Illustration is artist's concept. E. & O. E.

Outdoor area will vary depending on suite location within the building. Please speak with a Sales Representative for details.

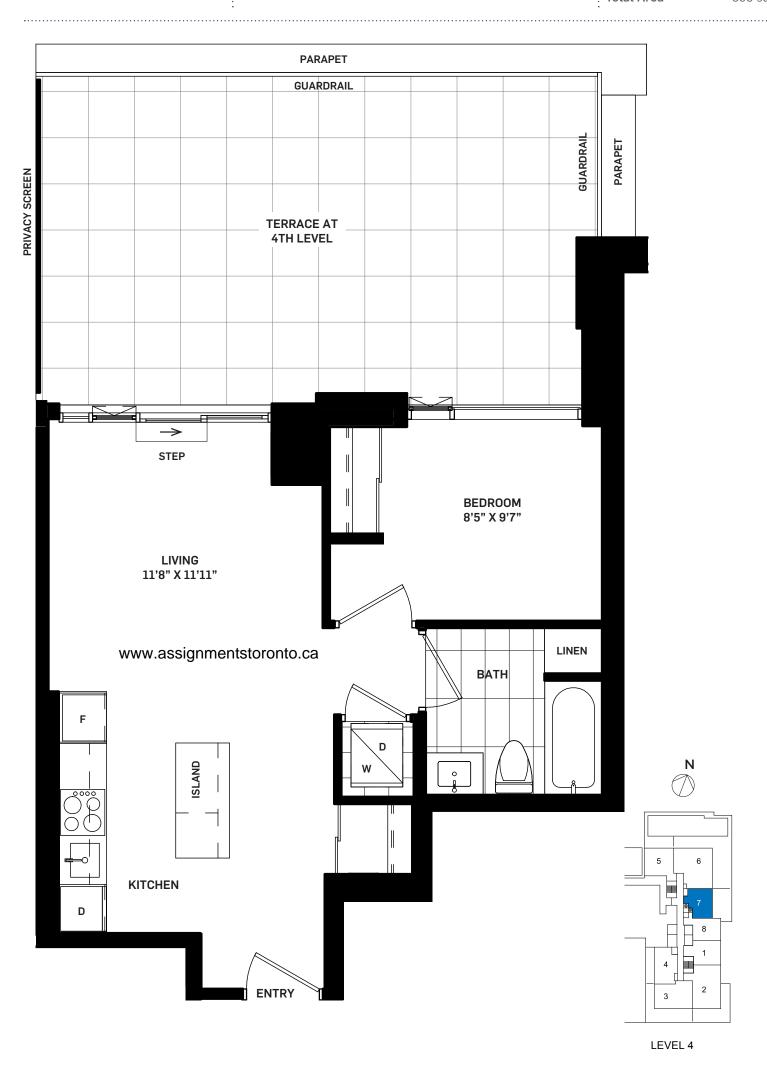
Daniels Iove where you live[™]



Suite Area **Outdoor Area Total Area**

551 sq.ft. 347 sq.ft. 898 sq.ft.

ARTWORKS **TOWER**



All areas and stated room dimensions are approximate. Floor area measured in accordance with Tarion bulletin #22. Actual living areas will vary from stated floor areas. Size and location of windows may vary. The purchaser acknowledges that the actual unit purchased may be a reversed layout to the plan shown. Illustration is artist's concept. E. & O. E.



Tapestry

1D

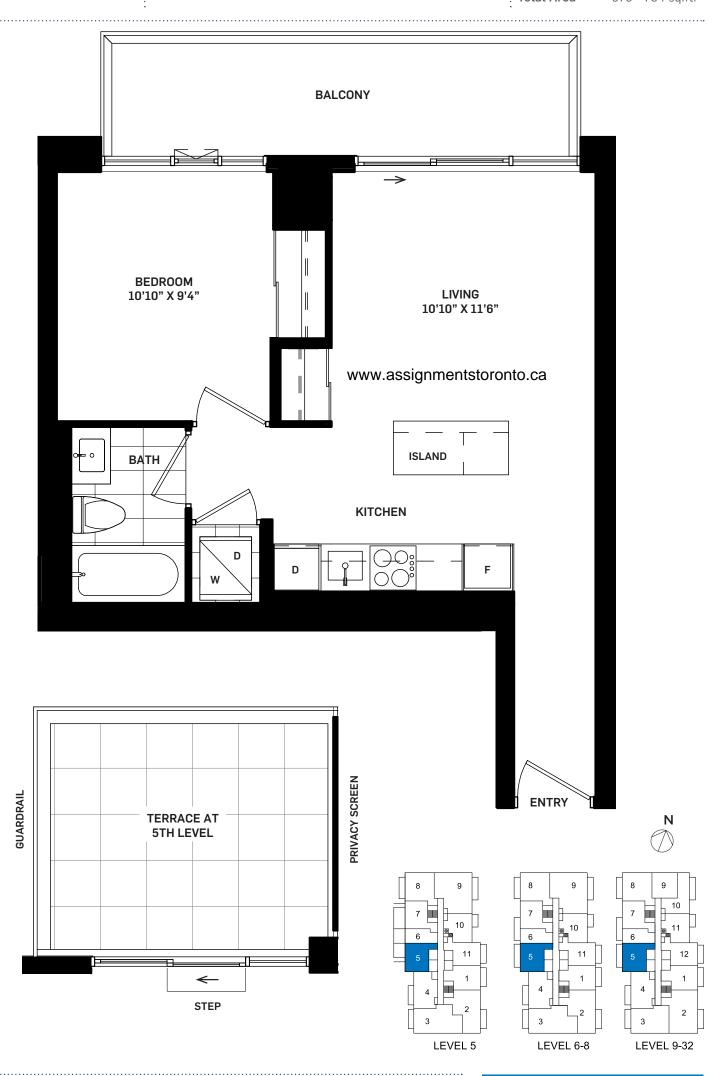
ARTWORKS TOWER

L BEDROOM

 Suite Area
 562 sq.ft.

 Outdoor Area
 113 - 142 sq.ft.

 Total Area
 675 - 704 sq.ft.



All areas and stated room dimensions are approximate. Floor area measured in accordance with Tarion bulletin #22. Actual living areas will vary from stated floor areas. Size and location of windows may vary. The purchaser acknowledges that the actual unit purchased may be a reversed layout to the plan shown. Illustration is artist's concept. E. & O. E.

Outdoor area will vary depending on suite location within the building. Please speak with a Sales Representative for details.

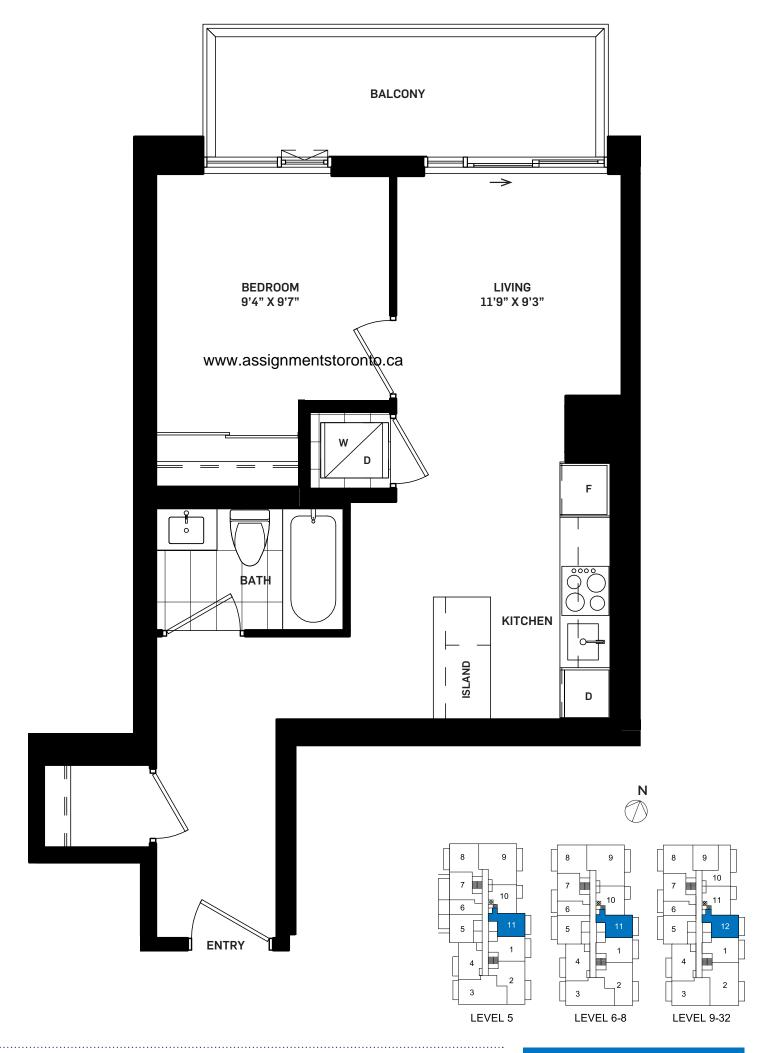
Daniels Iove where you live[™]



Applique 1E ARTWORKS TOWER

L BEDROOM

Suite Area Outdoor Area Total Area 563 sq.ft.91 sq.ft.654 sq.ft.



All areas and stated room dimensions are approximate. Floor area measured in accordance with Tarion bulletin #22. Actual living areas will vary from stated floor areas. Size and location of windows may vary. The purchaser acknowledges that the actual unit purchased may be a reversed layout to the plan shown. Illustration is artist's concept. E. & O. E.

Outdoor area will vary depending on suite location within the building. Please speak with a Sales Representative for details.

Daniels love where you live[™]



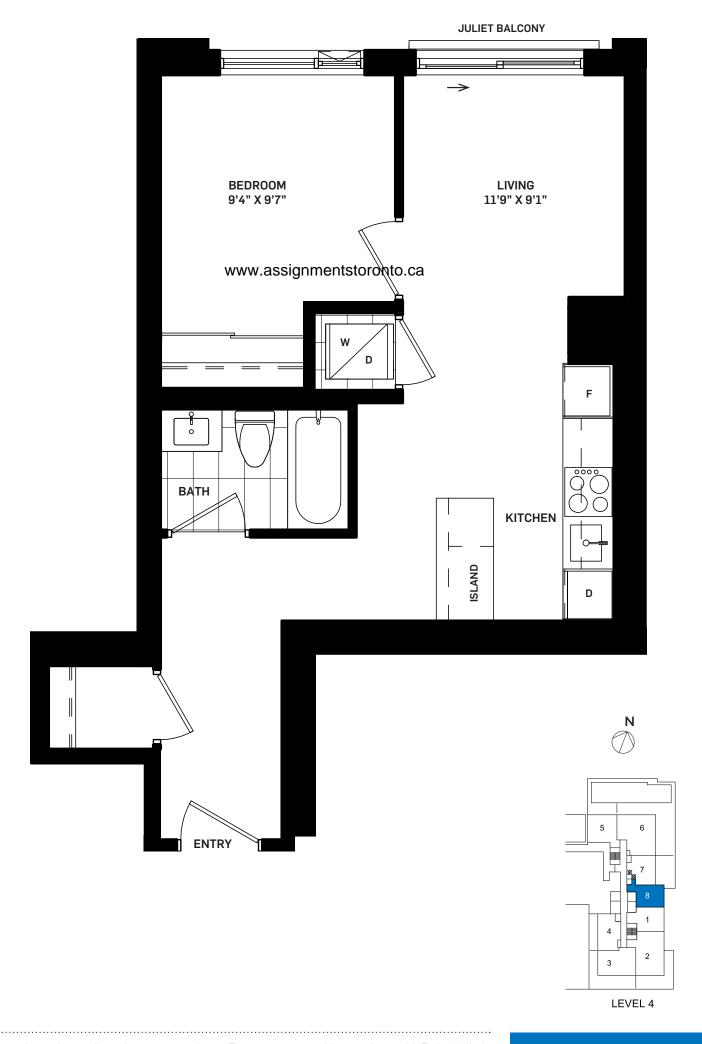
1E-4

ARTWORKS TOWER

1 BEDROOM

Suite Area

573 sq.ft.



All areas and stated room dimensions are approximate. Floor area measured in accordance with Tarion bulletin #22. Actual living areas will vary from stated floor areas. Size and location of windows may vary. The purchaser acknowledges that the actual unit purchased may be a reversed layout to the plan shown. Illustration is artist's concept. E. & O. E.

Outdoor area will vary depending on suite location within the building. Please speak with a Sales Representative for details.

<u>Daniels</u> love where you live[™] Muse 1+A



BEDROOM + DEN

Suite Area587 sq.ft.Outdoor Area91 sq.ft.Total Area678 sq.ft.



All areas and stated room dimensions are approximate. Floor area measured in accordance with Tarion bulletin #22. Actual living areas will vary from stated floor areas. Size and location of windows may vary. The purchaser acknowledges that the actual unit purchased may be a reversed layout to the plan shown. Illustration is artist's concept. E. & O. E.

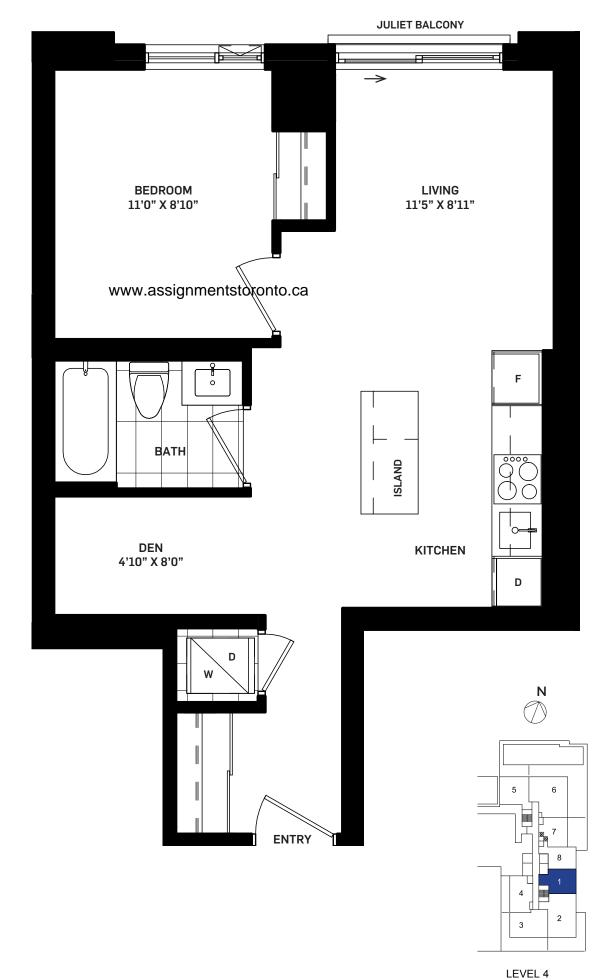


Batik 1+A-4

ARTWORKS TOWER

1 BEDROOM + DEN

Suite Area 587 sq.ft.



LEVEL 2

All areas and stated room dimensions are approximate. Floor area measured in accordance with Tarion bulletin #22. Actual living areas will vary from stated floor areas. Size and location of windows may vary. The purchaser acknowledges that the actual unit purchased may be a reversed layout to the plan shown. Illustration is artist's concept. E. & O. E.



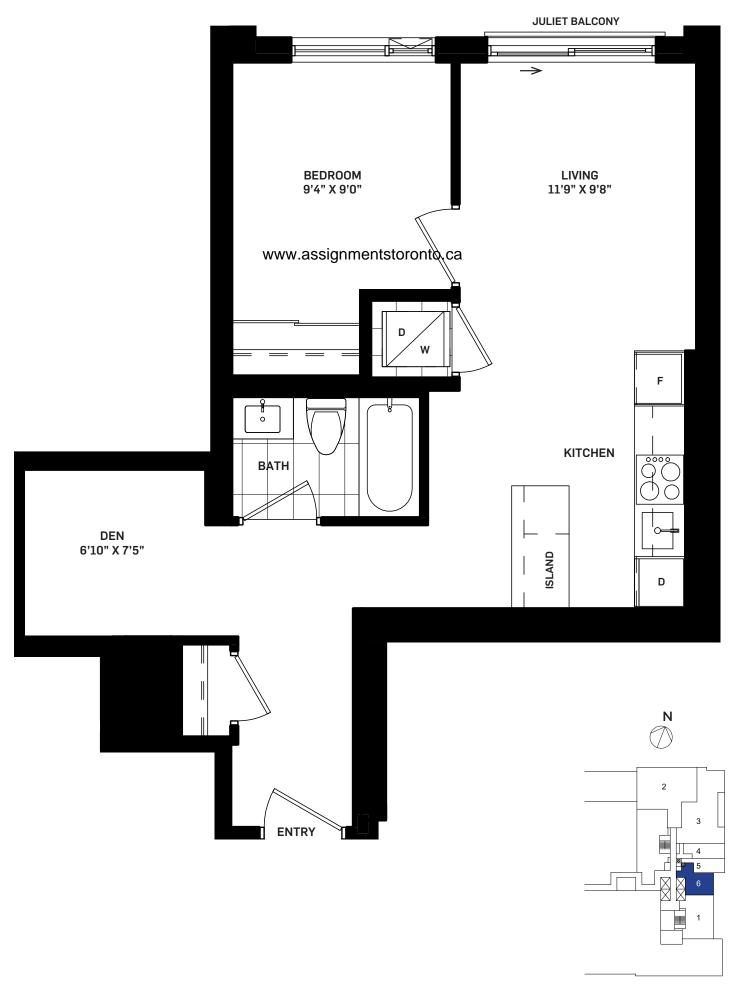
Gesso

ARTWORKS
TOWER

1 BEDROOM + DEN

Suite Area 620 sq.ft.

1+B



LEVEL 3

All areas and stated room dimensions are approximate. Floor area measured in accordance with Tarion bulletin #22. Actual living areas will vary from stated floor areas. Size and location of windows may vary. The purchaser acknowledges that the actual unit purchased may be a reversed layout to the plan shown. Illustration is artist's concept. E. & O. E.



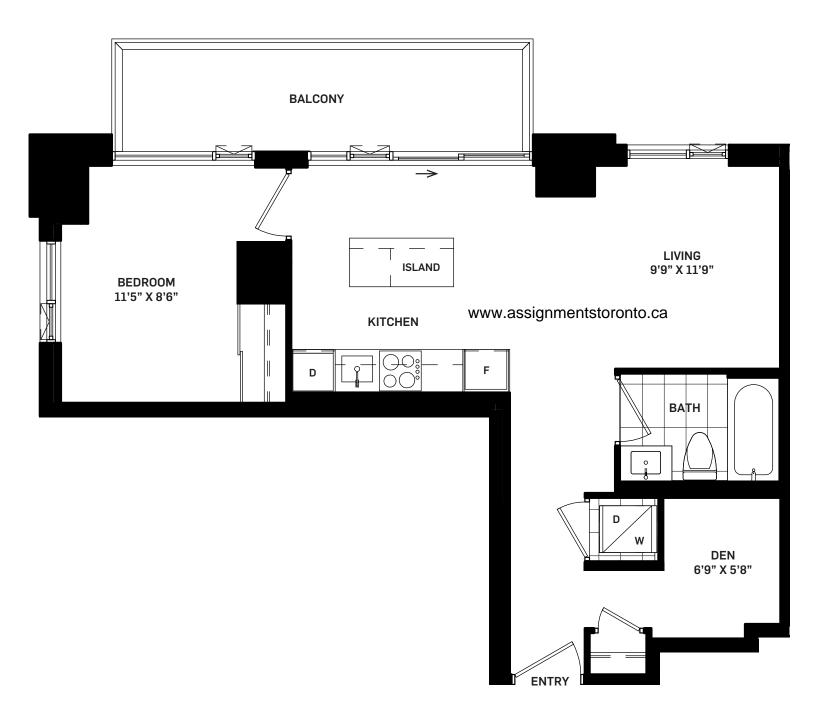


Palette

1+C

ARTWORKS **TOWER**

Suite Area 623 sq.ft. **Outdoor Area** 108 sq.ft. Total Area 731 sq.ft.





All areas and stated room dimensions are approximate. Floor area measured in accordance with Tarion bulletin #22. Actual living areas will vary from stated floor areas. Size and location of windows may vary. The purchaser acknowledges that the actual unit purchased may be a reversed layout to the plan shown. Illustration is artist's concept. E. & O. E.



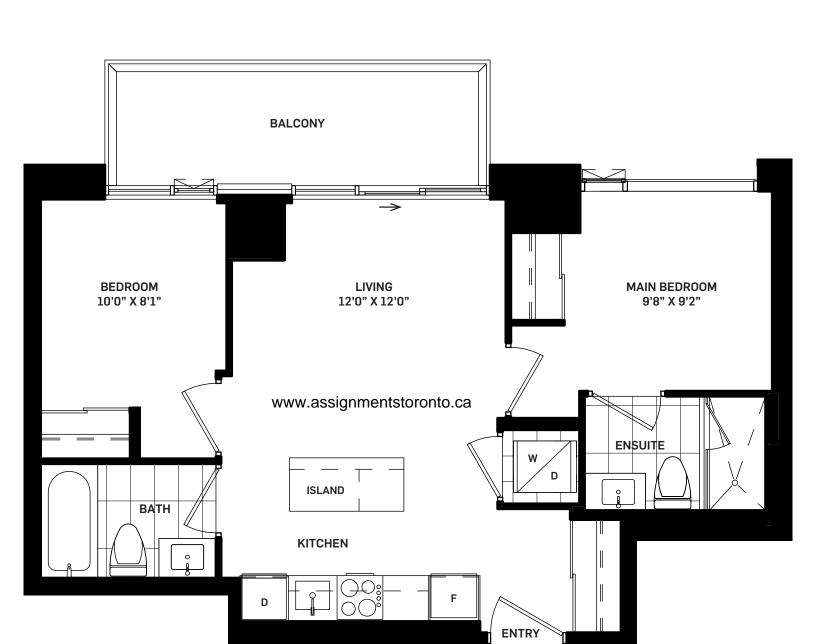


Rhythm

2A

ARTWORKS **TOWER**

Suite Area 629 sq.ft. **Outdoor Area** 92 sq.ft. **Total Area** 721 sq.ft.





All areas and stated room dimensions are approximate. Floor area measured in accordance with Tarion bulletin #22. Actual living areas will vary from stated floor areas. Size and location of windows may vary. The purchaser acknowledges that the actual unit purchased may be a reversed layout to the plan shown. Illustration is artist's concept. E. & O. E.





Melody

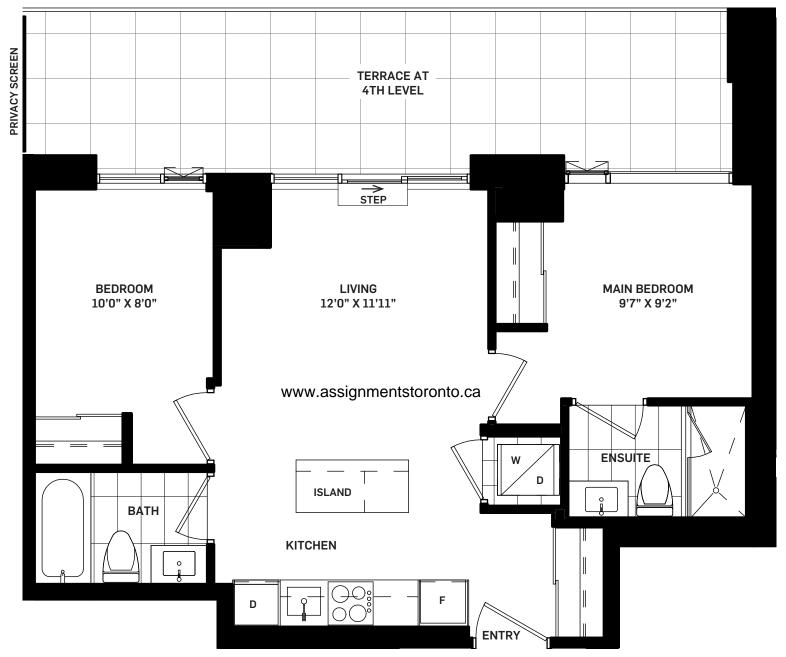
2A-4

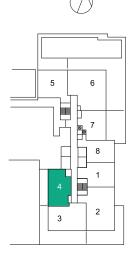
ARTWORKS **TOWER**

Suite Area 629 sq.ft. **Outdoor Area**

253 sq.ft. **Total Area** 882 sq.ft.

GUARDRAIL





LEVEL 4

All areas and stated room dimensions are approximate. Floor area measured in accordance with Tarion bulletin #22. Actual living areas will vary from stated floor areas. Size and location of windows may vary. The purchaser acknowledges that the actual unit purchased may be a reversed layout to the plan shown. Illustration is artist's concept. E. & O. E.



Fresco

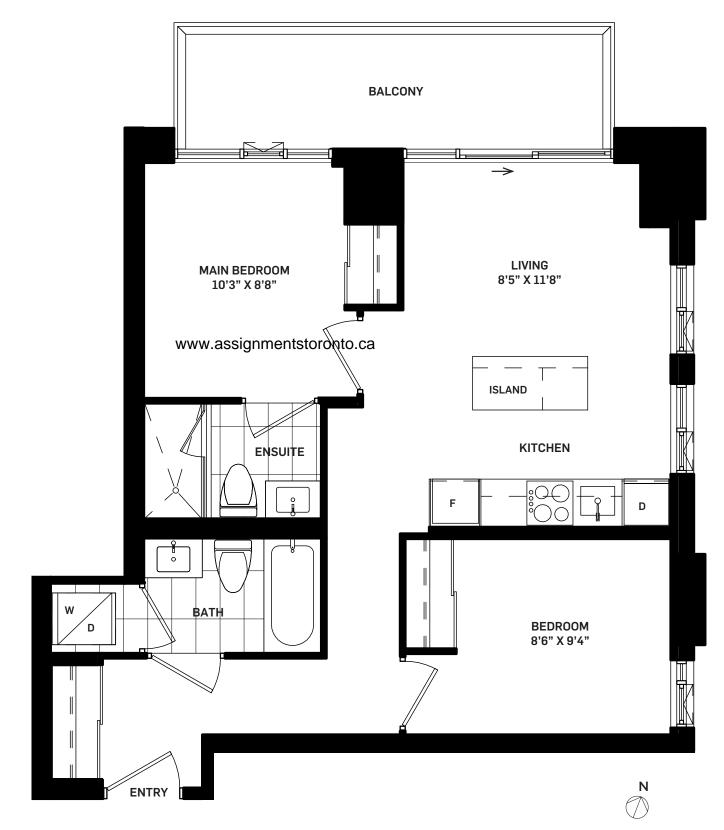
2B

ARTWORKS TOWER

2 BEDROOM

Suite Area Outdoor Area Total Area

684 sq.ft. 103 sq.ft. 787 sq.ft.





LEVEL 9-32

All areas and stated room dimensions are approximate. Floor area measured in accordance with Tarion bulletin #22. Actual living areas will vary from stated floor areas. Size and location of windows may vary. The purchaser acknowledges that the actual unit purchased may be a reversed layout to the plan shown. Illustration is artist's concept. E. & O. E.





2B-4

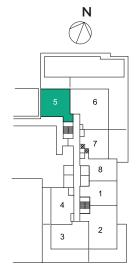


2 BEDROOM

Suite Area
Outdoor Area
Total Area

684 sq.ft. 248 sq.ft. 932 sq.ft.

PARAPET **GUARDRAIL** MAIN BEDROOM LIVING 10'2" X 8'7" 8'5" X 11'8" www.assignmentstoronto.ca ISLAND TERRACE AT **KITCHEN 4TH LEVEL** D BATH **BEDROOM** 8'6" X 9'0" PRIVACY SCREEN **ENTRY**



LEVEL 4

All areas and stated room dimensions are approximate. Floor area measured in accordance with Tarion bulletin #22. Actual living areas will vary from stated floor areas. Size and location of windows may vary. The purchaser acknowledges that the actual unit purchased may be a reversed layout to the plan shown. Illustration is artist's concept. E. & O. E.





Pigment

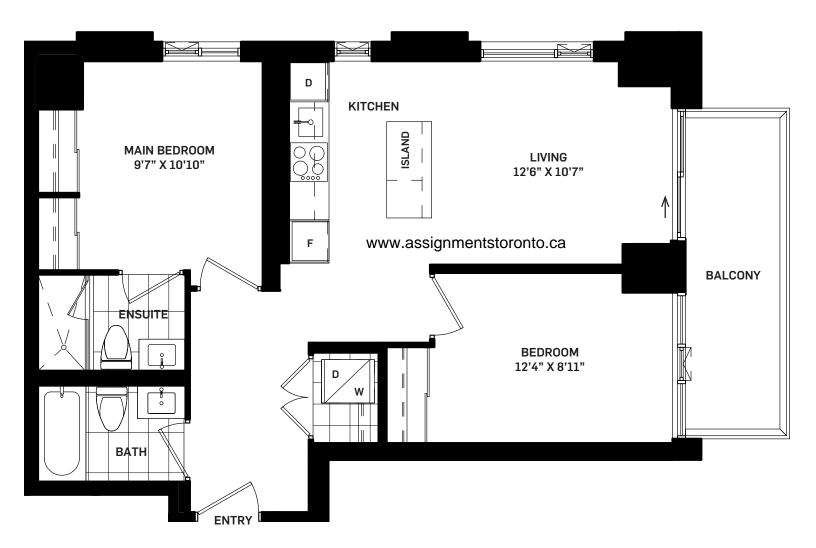
2D

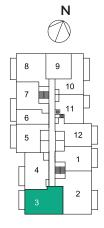
ARTWORKS TOWER

2 BEDROOM

Suite Area Outdoor Area Total Area

744 sq.ft. 92 sq.ft. 836 sq.ft.





LEVEL 9-32

All areas and stated room dimensions are approximate. Floor area measured in accordance with Tarion bulletin #22. Actual living areas will vary from stated floor areas. Size and location of windows may vary. The purchaser acknowledges that the actual unit purchased may be a reversed layout to the plan shown. Illustration is artist's concept. E. & O. E.






Tempera

2D-4

ARTWORKS TOWER

2 BEDROOM

Suite Area744 sq.ft.Outdoor Area571 sq.ft.Total Area1315 sq.ft.



All areas and stated room dimensions are approximate. Floor area measured in accordance with Tarion bulletin #22. Actual living areas will vary from stated floor areas. Size and location of windows may vary. The purchaser acknowledges that the actual unit purchased may be a reversed layout to the plan shown. Illustration is artist's concept. E. & O. E.

Outdoor area will vary depending on suite location within the building. Please speak with a Sales Representative for details.

Daniels Iove where you live™

LEVEL 4

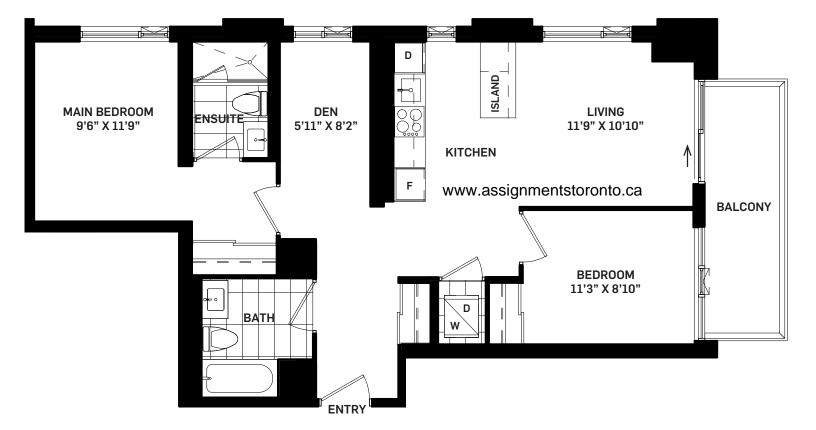


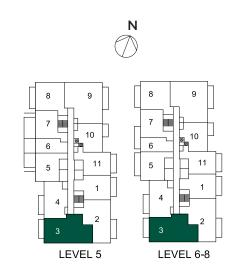
Aria **2+A (BF)**

ARTWORKS TOWER

2 BEDROOM + DEN

Suite Area885 sq.ft.Outdoor Area92 sq.ft.Total Area977 sq.ft.





All areas and stated room dimensions are approximate. Floor area measured in accordance with Tarion bulletin #22. Actual living areas will vary from stated floor areas. Size and location of windows may vary. The purchaser acknowledges that the actual unit purchased may be a reversed layout to the plan shown. Illustration is artist's concept. E. & O. E.





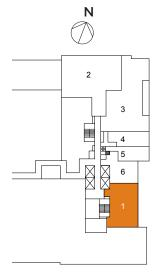
3 BEDROOM

Suite Area

998 sq.ft.

3A

JULIET BALCONY **BEDROOM LIVING BEDROOM** MAIN BEDROOM 10'6" X 8'6" 14'4" X 11'6" 10'1" X 7'9" 12'6" X 8'0" www.assignmentstoronto.ca **ISLAND** W.I.C. **KITCHEN** BATH **ENSUITE**



LEVEL 3

All areas and stated room dimensions are approximate. Floor area measured in accordance with Tarion bulletin #22. Actual living areas will vary from stated floor areas. Size and location of windows may vary. The purchaser acknowledges that the actual unit purchased may be a reversed layout to the plan shown. Illustration is artist's concept. E. & O. E.

ENTRY

Outdoor area will vary depending on suite location within the building. Please speak with a Sales Representative for details.

Daniels **love** where you **live**™



Renaissance

3+A

ARTWORKS TOWER

3 BEDROOM + DEN

Suite Area991 sq.ft.Outdoor Area78 sq.ft.Total Area1069 sq.ft.

BALCONY KITCHEN BEDROOM BEDROOM ISLAND 10'7" X 8'6" 9'5" X 8'11" LIVING 14'3" X 10'6" www.assignmentstoronto.ca ENSUITE DEN 7'4" X 7'2" MAIN BEDROOM 8'11" X 12'5" **ENTRY**

All areas and stated room dimensions are approximate. Floor area measured in accordance with Tarion bulletin #22. Actual living areas will vary from stated floor areas. Size and location of windows may vary. The purchaser acknowledges that the actual unit purchased may be a reversed layout to the plan shown. Illustration is artist's concept. E. & O. E.

Outdoor area will vary depending on suite location within the building. Please speak with a Sales Representative for details.

Daniels Iove where you live[™]

LEVEL 9-32



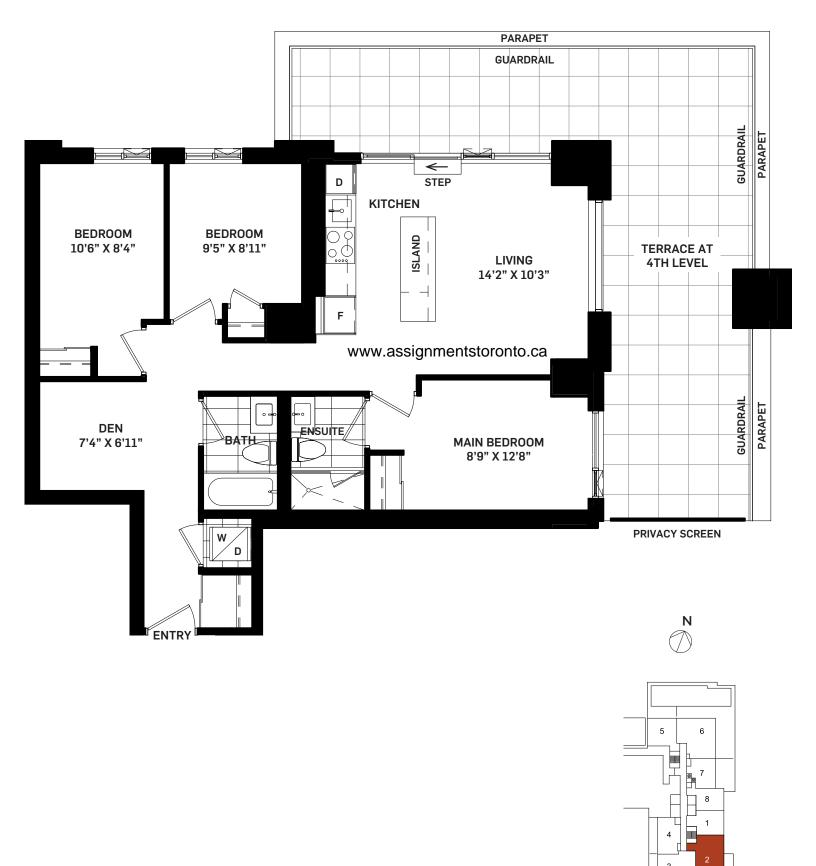
Crescendo

3+A-4

ARTWORKS TOWER

B BEDROOM + DEN

Suite Area991 sq.ft.Outdoor Area460 sq.ft.Total Area1451 sq.ft.



LEVEL 4

All areas and stated room dimensions are approximate. Floor area measured in accordance with Tarion bulletin #22. Actual living areas will vary from stated floor areas. Size and location of windows may vary. The purchaser acknowledges that the actual unit purchased may be a reversed layout to the plan shown. Illustration is artist's concept. E. & O. E.






Panorama

3+B

ARTWORKS TOWER

BEDROOM + DEN

Suite Area1082 sq.ft.Outdoor Area992 sq.ft.Total Area2074 sq.ft.



All areas and stated room dimensions are approximate. Floor area measured in accordance with Tarion bulletin #22. Actual living areas will vary from stated floor areas. Size and location of windows may vary. The purchaser acknowledges that the actual unit purchased may be a reversed layout to the plan shown. Illustration is artist's concept. E. & O. E.

