# Pittsburgh Highland Ball 2023

## 1 THE WHITE COCKADE R32 · 3/4L

Preston (18C): RSCDS V 11 · Crib: E-cribs · Diagram: Keith Rose's Diagrams

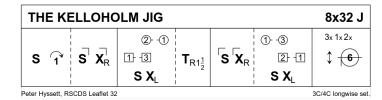
- 1- 1c+2c+3c set and cross RH; repeat
- **9** 1c lead down the middle; and up, staying in the middle
- 17- 1c long cast to 2pl (2c up) ; 1c+3c circle4 L
- **25–** 2c+1c R&L.

THE WHITE COCKADE 8x32 R						
1 2 3	1 x 2 x 3 x		(2)	13	2 1	
S X <sub>R</sub>	S X <sub>R</sub>	$\underset{R}{\longleftrightarrow}$		4	RL	
Campbell, c.1782, R	CDS Book 5 11			<u> </u>	3C/4C longwise set.	

## 2 THE KELLOHOLM JIG J32 · 3/4L

Peter Hyssett: The Leaflet Dances with Music · Crib: E-cribs · Diagram: Keith Rose's Diagrams

- 1- 1c set | cast to 2pl (2c up); 1c set to 1cnrs | change places with them RH and face along side (with polite turn).
- 9- 1W+3W & 2M+1M set to each other | change places LH; 1c turn RH 1½ to 2pl.

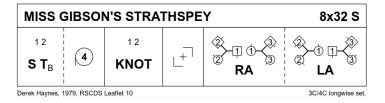


- 17– 1c set to 2cnrs | change places with them RH; 1M+3M & 2W+1W set to each other | change places LH (3x,1x,2x).
- **25** 3c+1c+2c A&R, ½ circle6 L (2,1,3)

## **3 MISS GIBSON'S STRATHSPEY** S32 · 3/4L

Derek Haynes: The Leaflet Dances with Music · Crib: E-cribs · Diagram: Keith Rose's Diagrams

- 1- 1c+2c set | turn BH ; circle4 L
- 9- 1c+2c Knot, 1c finish facing 1cnrs
- 17- Turn CPCP, with final wide ¾ LH turn into
- 25- Teapots R and L (1M+3c & 1W+2c RHA, 1c pass Rsh, cnrs not to sidelines; 1M+2c & 1W+3c LHA) (2,1,3)



### 4 THE RUBY RANT R32 · 3/4L

Francis Walduck: RSCDS XLIX 6 · Crib: E-cribs · Diagram: Keith Rose's Diagrams

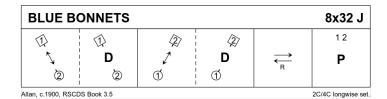
- 1-- 1c+2c set | in square cast clw 2 places | cross RH (1c face out) (2,1,3)
- 9-- ½ Reels3 on sides, Rsh to 3cnr, at end 1c cross to 2plx; 1c turn 1cnr (pos) RH (3,1x,2)
- 17-- ½ Reels3 on sides, Lsh to 2cnr, at end 1c cross to 2pl; 1c turn 4cnr (pos) LH and finish BtoB facing opposite side for
- 25-- All Set as in DTr | All set, 1c pivoting R to face P; 1c turn P RH 1½ to (2,1,3)

THE RUBY RANT					8x32 R
s (1) (2) (2)	2x 1x <b>X</b> <sub>R</sub>	<b>₩</b>	7	3 (1)-[2] <b>T</b> <sub>R</sub> (3)-[1] 2	
2-1 3 T <sub>L</sub> \\\\\\\\\\\\\\\\\\\\\\\\\\\\\\\\\\\\	[2] 20	(1) S (1) S	<sup>2</sup> <b>S</b>	1x 3 S S S	<b>T</b> <sub>R1<sup>1</sup>/<sub>2</sub></sub>
Francis Walduck, 2013, RSCDS Book 49.	6				3C/4C longwise set

#### 5 BLUE BONNETS J32 · 2/4L

RSCDS III 5 · Crib: E-cribs · Diagram: Keith Rose's Diagrams

- 1- 1W+2M A&R; dance BtoB
- **9** 1M+2W repeat
- 17- 1c lead down the middle and up
- 25- 1c+2c Poussette



#### 6 INVERCAULD'S REEL S32 · 3/4L

Alexander Bowman: RSCDS XI 10 · Crib: E-cribs · Diagram: Keith Rose's Diagrams

- 1- 1c set | cast off (2c up) ; cross down between 3c and cast up to 2plx
- 9- 2c+1c R&L, 1c finish facing 1cnr
- 17– 1c set to and turn corners, finish between cnrs
- 25- Reels3{6} on the sides (Lsh to 1cnrs) | 1c cross (to 2,1,3)

INVERCAULD'S REEL			8x32 S	
S 1 1 3	21x RL	S T <sub>B</sub>	X <sub>R</sub>	
Alexander Bowman, 1758, RSCDS Book 11.10. 3C/4C longwise set				

#### 7 THE HUNTING HORN J32 · 3/4L

Peter McBryde: Scottish Dance Archives · Crib: E-cribs · Diagram: Keith Rose's Diagrams

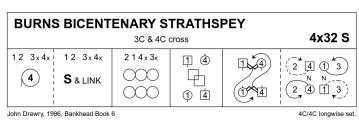
- 1- 1c cast off (2c up), cross RH; cast off | dance up to DTr position facing opposite sides,
- **9** 2c+1c+3c DTr, 1c finishes facing 2cnrs
- 17- Reel4 with 2cnrs, at end pass Lsh and face 1cnrs
- **25** Reel4 with 1 cnrs to finish in 2pl (facing out to continue) (2,1,3)

### **8 BURNS BICENTENARY STRATHSPEY** \$32 \cdot 4/4L

John Drewry: Bankhead Book Part 6 · Crib: E-cribs · Diagram: Keith Rose's Diagrams

3c & 4c start on opposite side

- 1- 1c+2c & 3c+4c circle4 left; S&Link (to 2,1,4,3)
- **9–** Parallel Reels4 on the sides
- 17– 1c+4c L-Chain, ending in promhold with non-partner, facing in



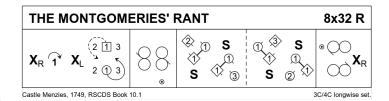
1c+4c Dance to opposite side (Lsh to opposite pair), veering left to face in and join NH with P;

25– 1c+4c Dance to opposite side (Lsh to opposite pair), veering left to face dance out through the end couple and cast in to 3plx and 2pl (2,4,1x,3x)

#### 9 THE MONTGOMERIES' RANT R32 · 3/4L

Castle Menzies (18C): RSCDS X 1 · Crib: E-cribs · Diagram: Keith Rose's Diagrams

- 1- 1c cross RH | cast off (2c up) ; cross LH | cast L (W up, M down)
- 9- 2c+1W &1M+3c Rsh Reels3 across
- 17- 1c NHJ set to 2W (swivel ½ inwards), set to 3M (veer L together), set to 3W (swivel ½ inwards), set to 2M (and face own 2cnr)



25- Reels3(6) on the sides, Rsh to 2cnr | 1c cross RH to 2pl

#### **10 THE DUNDEE CITY POLICE JIG** J32 · 5/5L

John W Mitchell: Whetherly Book 2 · Crib: E-cribs · Diagram: Keith Rose's Diagrams

Canon. A new top couple starts dancing every 16 bars, and each continues dancing until they reach their original positions, so that the dance starts from the top, and ends from the top. 1c face out after the chord.

THE DUNDEE CITY POLICE JIG 2C start on bar 17						96 J
1-2 (21)	°	<b>1)-3</b>	2-3-0-4	1-4		5 1
S T <sub>1</sub>	00	$T_{\frac{1}{2}}$	S	$T_{\frac{1}{2}}$	X <sub>R</sub> 1	RL
Q-2 (2 1)	$\bigcirc$	1-3	Q-3-11-4	<b>1</b> -4		
John W Mitchell, Whetherly Book 2 5C/5C longs					ongwise set	

- 1- 1c+2c with EH joined set | turn EH ½; 1c ½ Fig8 up round 2c (2,1x,3,4,5)
- 9- 1c mirror Reels3 on opposite sides with 2c+3c, 1c starts in and down, at end, 1c turn 3c EH ½ (2,3,1x,4,5, with 2c & 1c facing out
- 17- 2c+3c+1c+4c BiL | 2c continues as above **while**{6} 1c turn 4c EH ½, cross RH and cast to 5pl (5c up)
- **25** 5c+1c R&L (3,4,2x,5,1).

On bar 48 the order will be 4,5,3x,1,2.

On bar 64 the order will be 5.1.4x.2.3.

On bar 80 the order will be 1,2,5x,3,4 and 1c and 2c stop.

On bar 96 the order will be 1,2,3,4,5, all stopped.

## 11 ADIEU MON AMI S32 · 3/4L

RSCDS XXIV 11 · Crib: E-cribs · Diagram: Keith Rose's Diagrams

- 1- 1c set to 2c | turn that person BH; 1c+2c set to P, turn BH into
- 9- 1c+2c Allemande, 1c finish facing 1cnr
- 17- SetH&G, on [23-24] petronella turn with clap to 2pl (2,1,3)
- **25** All Circle6 and back (2,1,3)

ADIEU MON AMI						8x32 S
12	12	1 2		! !	*	213
①-②	STB	Α	s s	s	T₀	<b>6</b>
STB	 			[   	-	
Button & Whitaker, 1814, RSCDS Book 24.11 3C/4C longwise s					3C/4C longwise set	

## **12 WEST'S HORNPIPE** R32 · 4/4L

Five Traditional Scottish Country Dances for 1965 · Crib: E-cribs · Diagram: Keith Rose's Diagrams

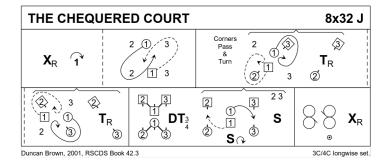
- 1- 1c+2c+3c mirror Reels3 on opposite sides (1c cross down, 2c out and up)
- 9- Repeat, 1c now to own sides
- 17– 1c lead down; and up to top to face 2c from the middle diagonally
- 25– 1c set to 2c | dance to the bottom (2c+3c+4c up) and turn inwards into ; 4c+1c Circle4 L (2,3,4,1)

#### 

## **13 THE CHEQUERED COURT** J32 · 3/4L

Duncan Brown: RSCDS XLII 3 · Crib: E-cribs · Diagram: Keith Rose's Diagrams

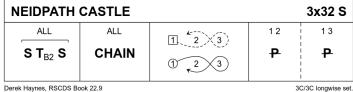
- 1- 1c cross RH | cast off (2c up); ½ Fig8 across to the R (1M up, 1W down) to face 1cnr
- 9- 1c+1cnrs pass and turn, at end 1c swivels R to be BtoB facing 4cnr; 1c+4cnrs pass and turn, 1c swivels R to finish BtoB facing own side for
- **17–** DTr, 1c finish between end couple facing own side
- **25–** Reels3{6} across (Rsh to 4cnr) | 1c cross RH (2,1,3)



## **14 NEIDPATH CASTLE** \$32 \cdot 3/3L

Derek Haynes: RSCDS XXII 9 · Crib: E-cribs · Diagram: Keith Rose's Diagrams

- 1- All set | all turn BH twice | all set
- **9** G-Chain (1c cross to start)
- 17– 1c Fig8 on own side round 2c+3c, starting inwards. On [24] 1c+2c dance in for
- 25– 1c+2c ½ Poussette, on [28] 1c continue slow turn and 3c dance in ; 1c+3c ½ Poussette (2,3,1)



## **15 THE REEL OF THE 51ST DIVISION** R32 · 3/4L

James Edward McCartney Atkinson: RSCDS XIII 10 · Crib: E-cribs · Diagram: Keith Rose's Diagrams

- 1- 1c set | cast off two places (2c up) and lead up to 1cnrs
- 9- 1c set to 1cnr | turn 1cnr RH and join LH in the middle; BiL | turn 11/4 LH to 2cnrs
- **17–** Repeat with 2cnrs | cross to (2,1,3)
- 25- 2c+1c+3c circle6 and back.

THE REEL OF THE 51st DIVISION 8x32 R				
s 2 1	S T <sub>R</sub> B T <sub>L1<sup>1</sup>/<sub>4</sub></sub>	ST <sub>R</sub> BT <sub>L<sup>1</sup><sub>2</sub></sub>	213	
limmy Atkinson & Peter Oliver, 1940, RSCDS Book 13.10 3C/4C longwise :				