

SNAPSHOT™ Transparency Report VILLAGE OF MATTESON

BACKGROUND

You can not complain about Washington, D.C. or your state capitol if you do not take the time to hold your local units of government accountable for their tax and spend decisions. Please use this report as a starting point to begin the process of asking questions and demanding answers of your elected officials. To learn more, go to our website at **www.openthebooks.com**, or download **our award winning mobile app, Open The Books**- free for Apple & Droid.

VISION

An America where any citizen can easily find virtually all information regarding how their Federal, State, and Local governments spend the taxpayers' money.

MISSION

Our mission is to place "every dime online" of all government spending – Federal, State and Local – in an easy to access manner, empowering citizens to expose and curtail wasteful practices and ensure the more efficient allocation of government resources.

FOR COMPARISON PURPOSES:

AVERAGE SOCIAL SECURITY RETIREMENT: \$15,528 per year

AVERAGE PER PERSON INCOME:

Champaign County	\$24,553	Rock Island County (Quad Cities)	\$25,071	
Cook County	\$29,335	Sangamon County (Springfield)	\$28,394	
DuPage County	\$37,849	St. Clair County (Metro East)	\$24,770	
Jackson County (Carbondale)	\$19,294	Winnebago County (Rockford)	\$24,008	
Peoria County	\$28,157	State of Illinois	\$28,782	
Source: 2010 US Census Data				

About OpenTheBooks.com:

OpenTheBooks.com is the education project of American Transparency- a non-profit, non-partisan 501(c)3 organization. The mission and vision follow the promise of founder Adam Andrzejewski's 2010 gubernatorial campaign pledge to post "*Every Dime. Online. In Real Time.*" Today, over 1.3 billion lines of public spending are posted from the federal, state and local level across America. *The Wall Street Journal* published Andrzejewski's editorial "*Track Government Spending on Your Phone.*" Andrzejewski appeared on John Stossel's special *Innovation Nation 2013 and FOX's The Independent's*, and his work has been recognized in *USA Today, Investor's Business Daily, HBO's Bill Maher blog, Forbes, National Review, Washington Examiner, Washington Times, Sunlight Foundation, Chicago Tribune, Daily Herald* and many others.

DOWNLOAD OUR FREE "OPEN THE BOOKS" MOBILE APP IN THE APPLE & GOOGLE PLAY STORE

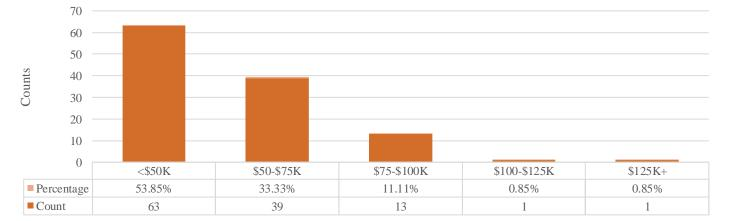
OpenTheBooks.com, 200 S. Frontage Rd, Suite 304, Burr Ridge IL 60527 | An American Transparency Project

Top Salaries

In the latest fiscal year available at OpenTheBooks.com, the Top 25 SALARIES are displayed below. These salaries represent only "pensionable" salary—the annual amount that figures into the eventual calculation of the employees retirement annuity. These figures are not total cost which includes perks & pension benefits.

Year	Name	Salary
2015	Mitchell Brian D	\$163,499
2015	Berggren Mary K	\$102,055
2015	Edwards Jacqueline	\$95,749
2015	Murray Kathleen A	\$94,248
2015	Gilliam Barton D	\$91,402
2015	Clumpner Wayne P	\$89,998
2015	Burton Anthony M	\$89,916
2015	Dorans Cathy S	\$89,216
2015	Madsen William W	\$86,099
2015	Deisch Edgar A	\$82,255
2015	Hardin Gordon V	\$79,367
2015	Ashmore Toni T	\$77,011
2015	Zagone Joseph J	\$76,257
2015	Farr Timothy K	\$76,183
2015	Tobias Michael A	\$76,141
2015	Tomlinson Charlene D	\$71,367
2015	Barnes Athena	\$71,275
2015	Rogge Kevin D	\$70,479
2015	Gryczewski Lisa A	\$69,933
2015	Robertson Natalie A	\$69,013
2015	Hill Lisa P	\$68,444
2015	Merke Ryan M	\$68,353
2015	Franklin Ryan E	\$68,053
2015	Robinson Daniel J	\$67,835
2015	Dupree Daryl F	\$67,746

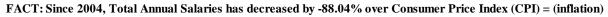
Salary Ranges

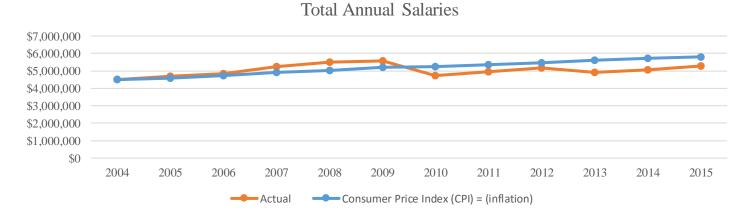


OpenTheBooks.com

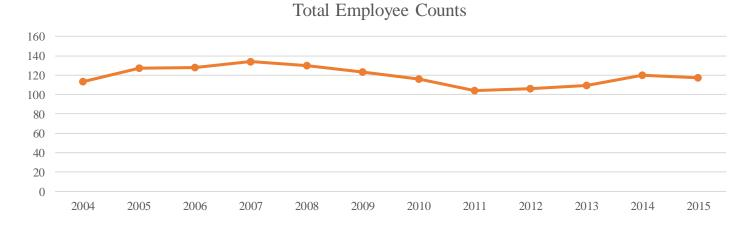
		Actual			Consumer Price Index (CPI)	
Year	Count	Salary	% Change	Avg Salary	Salary	% Change
2015	117	\$5,296,365	4.72%	\$45,268	\$5,806,796	1.67%
2014	120	\$5,046,350	2.84%	\$42,053	\$5,711,416	1.70%
2013	109	\$4,902,917	-5.24%	\$44,981	\$5,615,945	3.00%
2012	106	\$5,159,920	4.14%	\$48,678	\$5,452,373	1.50%
2011	104	\$4,946,319	4.66%	\$47,561	\$5,371,797	2.70%
2010	116	\$4,715,783	-18.20%	\$40,653	\$5,230,571	0.10%
2009	123	\$5,574,101	1.24%	\$45,318	\$5,225,346	4.08%
2008	130	\$5,505,241	4.42%	\$42,348	\$5,020,509	2.50%
2007	134	\$5,261,682	7.83%	\$39,266	\$4,898,058	3.40%
2006	128	\$4,849,507	3.00%	\$37,887	\$4,737,000	3.30%
2005	127	\$4,704,138	4.34%	\$37,040	\$4,585,672	1.90%
2004	113	\$4,500,169		\$39,825	\$4,500,169	
			13.75%			25.85%







FACT: Since 2004, Total Annual Salaries have increased by +\$796,195 or +17.69%



FACT: Since 2004, Total Employee Counts have increased by +4 or +3.54%

OpenTheBooks.com

Top Pensions

The "<u>TOP 25 PENSIONS</u>" (below) are CURRENT payments NOT initial amounts. These LIFETIME pensions annually RISE by the GREATER of 3% or inflation. "<u>CONTRIBUTION</u>:" the total dollars invested by individual employees when actively working-*STATE TAXPAYERS* fund the rest of payout. At death, LIFETIME half payments continue to legal partners.

		Annual	Retirement
Year	Name	Annuity	Date
2015	Denman Frank W	\$81,211	7/1/2002
2015	Loschiavo Douglas H	\$65,784	3/1/2006
2015	Miotti Rita J	\$61,316	7/1/2005
2015	Froncek Melody M	\$51,670	1/1/2013
2015	Doughney Joseph J	\$45,750	7/1/2009
2015	Hayes Robert A	\$44,658	1/1/2012
2015	Manson Janet L	\$44,388	2/1/2013
2015	Stepenski Gerald A	\$36,731	3/1/2006
2015	Tippie Wanda S	\$33,267	9/1/2013
2015	Dowling Debra J	\$32,015	1/1/2012
2015	Dubruiel Daniel E	\$31,946	8/1/2011
2015	Johnson Gail A	\$31,875	8/1/2011
2015	Kolanowski Nancy E	\$29,930	2/1/2010
2015	Buckley Otis L	\$28,842	4/1/2010
2015	Manson Michael D	\$26,618	4/1/2012
2015	Story Donald W	\$25,586	3/1/2013
2015	Gericke John D	\$23,215	5/1/2013
2015	Willer Edward G	\$23,117	9/1/2005
2015	Alexander Janet E	\$21,231	1/1/2013
2015	Downs William R	\$20,702	10/1/2014
2015	Woods Laverne G	\$20,528	8/1/2010
2015	Sharp James R	\$20,045	2/1/2006
2015	Schury John R	\$20,006	3/1/2010
2015	Schneider Joyce J	\$18,490	4/1/2002
2015	Hedlund Bruce H	\$18,387	10/1/2007

Annual Pension Ranges

