

SNAPSHOT[™] Transparency Report VILLAGE OF OLYMPIA FIELDS

BACKGROUND

You can not complain about Washington, D.C. or your state capitol if you do not take the time to hold your local units of government accountable for their tax and spend decisions. Please use this report as a starting point to begin the process of asking questions and demanding answers of your elected officials. To learn more, go to our website at **www.openthebooks.com**, or download **our award winning mobile app, Open The Books**- free for Apple & Droid.

VISION

An America where any citizen can easily find virtually all information regarding how their Federal, State, and Local governments spend the taxpayers' money.

MISSION

Our mission is to place "every dime online" of all government spending – Federal, State and Local – in an easy to access manner, empowering citizens to expose and curtail wasteful practices and ensure the more efficient allocation of government resources.

FOR COMPARISON PURPOSES:

AVERAGE SOCIAL SECURITY RETIREMENT: \$15,528 per year

AVERAGE PER PERSON INCOME:

Champaign County	\$24,553	Rock Island County (Quad Cities)	\$25,071		
Cook County	\$29,335	Sangamon County (Springfield)	\$28,394		
DuPage County	\$37,849	St. Clair County (Metro East)	\$24,770		
Jackson County (Carbondale)	\$19,294	Winnebago County (Rockford)	\$24,008		
Peoria County	\$28,157	State of Illinois	\$28,782		
Source: 2010 US Census Data					

About OpenTheBooks.com:

OpenTheBooks.com is the education project of American Transparency- a non-profit, non-partisan 501(c)3 organization. The mission and vision follow the promise of founder Adam Andrzejewski's 2010 gubernatorial campaign pledge to post "*Every Dime. Online. In Real Time.*" Today, over 1.3 billion lines of public spending are posted from the federal, state and local level across America. *The Wall Street Journal* published Andrzejewski's editorial "*Track Government Spending on Your Phone.*" Andrzejewski appeared on John Stossel's special *Innovation Nation 2013 and FOX's The Independent's*, and his work has been recognized in *USA Today, Investor's Business Daily, HBO's Bill Maher blog, Forbes, National Review, Washington Examiner, Washington Times, Sunlight Foundation, Chicago Tribune, Daily Herald* and many others.

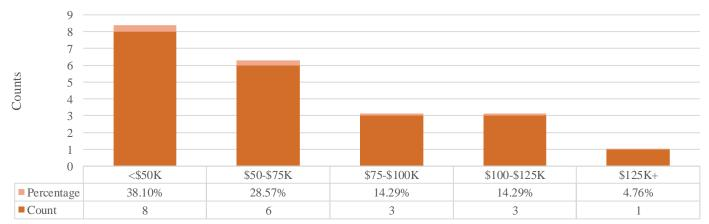
DOWNLOAD OUR FREE "OPEN THE BOOKS" MOBILE APP IN THE APPLE & GOOGLE PLAY STORE

OpenTheBooks.com, 200 S. Frontage Rd, Suite 304, Burr Ridge IL 60527 | An American Transparency Project

Top Salaries

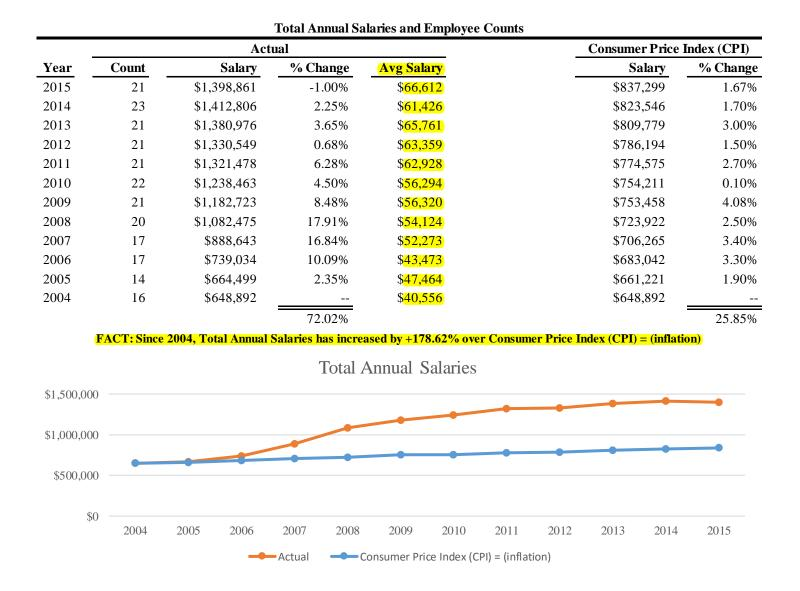
In the latest fiscal year available at OpenTheBooks.com, the Top 25 SALARIES are displayed below. These salaries represent only "pensionable" salary—the annual amount that figures into the eventual calculation of the employees retirement annuity. These figures are not total cost which includes perks & pension benefits.

Year	Name	Salary
2015	Mekarski David A	\$166,281
2015	Saenz Cynthia A	\$119,577
2015	McDonnell John M	\$105,512
2015	Landini James A	\$104,649
2015	Cartwright Jeffery A	\$90,880
2015	Sinwelski Edward J	\$84,548
2015	Brutti Joseph A	\$75,112
2015	Delya Leslie V	\$60,970
2015	Foster Gladys L	\$58,651
2015	Williams Ira	\$52,371
2015	Young Sean D	\$50,744
2015	Blevins Matthew A	\$50,735
2015	Loschiavo Daryl J	\$50,462
2015	Scott Roxanna	\$49,535
2015	Sarver-Perkins Naomi K	\$49,456
2015	Ford Reginald D	\$49,082
2015	Buonadonna Dianna L	\$48,101
2015	Taylor Myriam	\$47,843
2015	Nelson Hannale C	\$43,565
2015	Prohaska Mindy	\$23,027
2015	Lopez Juana	\$17,759

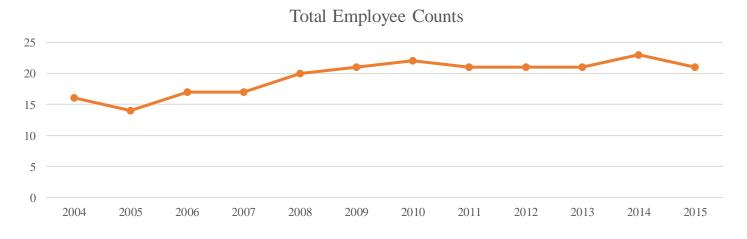


Salary Ranges

OpenTheBooks.com



FACT: Since 2004, Total Annual Salaries have increased by +\$749,968 or +115.58%



FACT: Since 2004, Total Employee Counts have increased by +5 or +31.25%

Top Pensions

The "<u>TOP 25 PENSIONS</u>" (below) are CURRENT payments NOT initial amounts. These LIFETIME pensions annually RISE by the GREATER of 3% or inflation. "<u>CONTRIBUTION</u>:" the total dollars invested by individual employees when actively working-*STATE TAXPAYERS* fund the rest of payout. At death, LIFETIME half payments continue to legal partners.

		Annual	Retirement
Year	Name	Annuity	Date
2015	Alexa Joseph A	\$73,903	9/1/2014
2015	Cravens Thomas	\$51,077	6/1/1997
2015	Heaver John P	\$39,752	11/1/2013
2015	Belvedere Margaret J	\$21,998	9/1/1991
2015	Peterson James E	\$21,729	1/1/1998
2015	Pascarella Karen A	\$21,627	1/1/2015
2015	McKenzie Billye H	\$17,396	1/1/1996
2015	Keuch Frederick	\$13,226	8/1/1988
2015	Adams Debrah L	\$11,851	2/1/2009
2015	Alberts Debra A	\$9,341	12/1/2009
2015	Zavodnyik Ernest S	\$7,805	4/1/2003
2015	Siegrist Karen D	\$7,252	10/1/2002
2015	Bernot Nora A	\$592	12/1/2015
2015	Adams Debrah L	\$0	2/1/2009
2015	Depeder Joan L	\$0	7/1/2001
2015	McGrady Charlotte C	\$0	3/1/1987
2015	Peterson James E	\$0	1/1/1998
2015	Ruehl Teresa M	\$0	7/1/1985



