AXSON SOLUTIONS Quick guide for the LaXpro mobile app





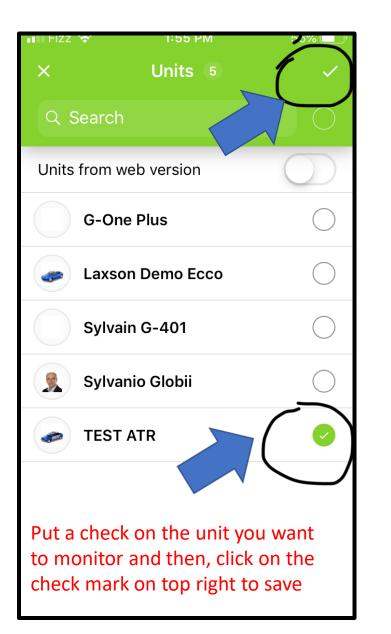
LAXPRO[™] mobile app is available on App Store & Google Play

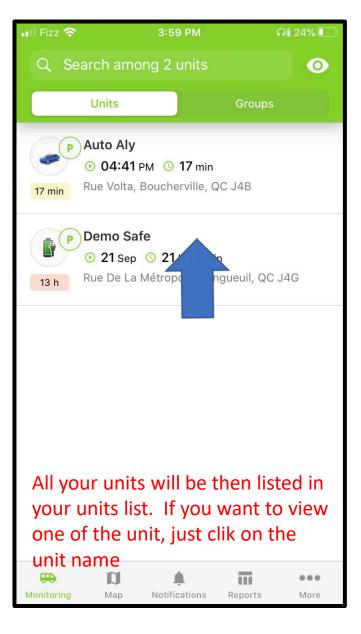


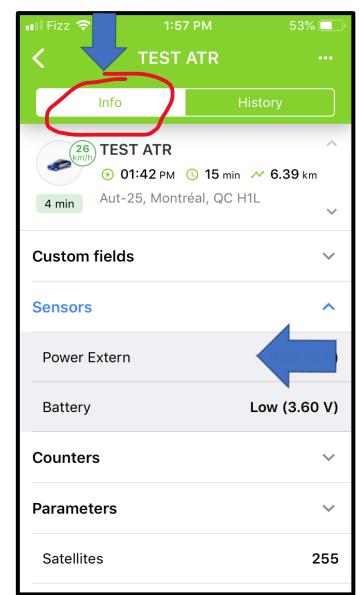


It is important that you accept all access notification in order for the app to work completely and receive your mobile notification. Also make sure this Laxpro app can accept notification, please see in your phone app setting authorization.

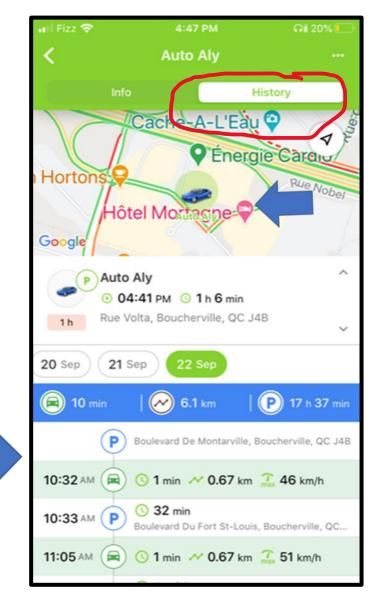
. III Fizz 奈 1:54 PM	58% 🔳)	📶 Fizz 🗢	1:53 PM	58% 🔳)	📲 Fizz 🗢	1:54 PM		57% 🗖
Enter the provided user a password	× and	X	Laxson (SPS [∞]	Q Search Uni	h among 0 ur ^{its}	hits	
LAXPR	20	Your use Demo CAN	er name will ap I	pear	worklist c	i't see any ui lick the eye i ou want to a g list	icon and	d select
User Password Authorize						Worklist is en	npty	
If authorized, iPhone Nancy will obtain full access to your		Sig	ın in as another u	ser				
						1 An Notifications	Reports	S ettings



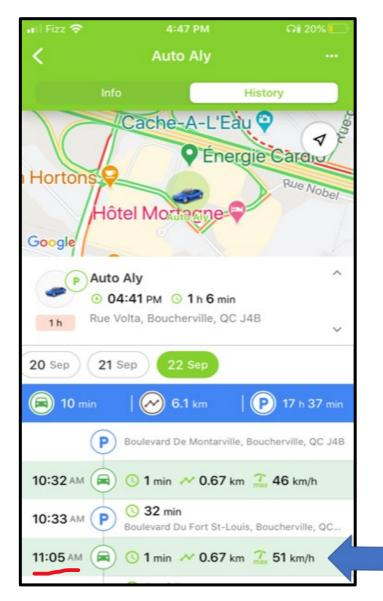




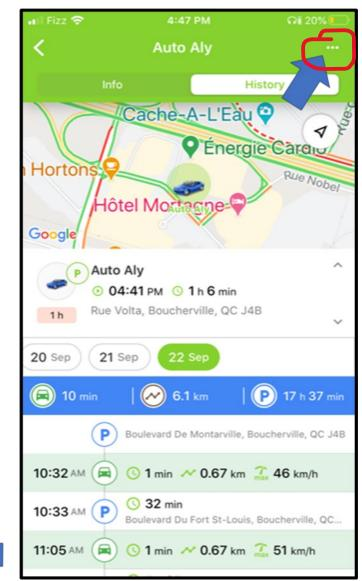
Once clicked on unit: there is 2 tabs INFO and HISTORY. Info tab provides device info such as sensors, vehicle batterie etc.



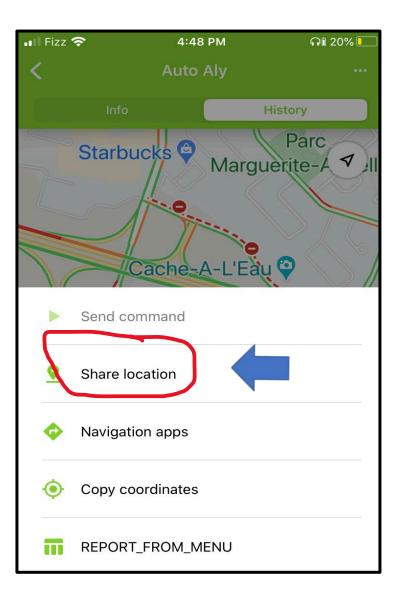
The HISTORY tab, will display the overview of stops and trips details



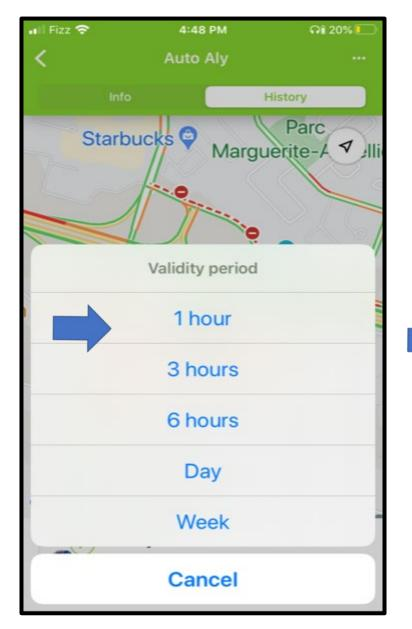
For exemple: at 11:05 Unit was moving at 51 km for 0.67 km for a period of 1 min



By clicking on the 3 dots on the top right, it will display more fonctions.



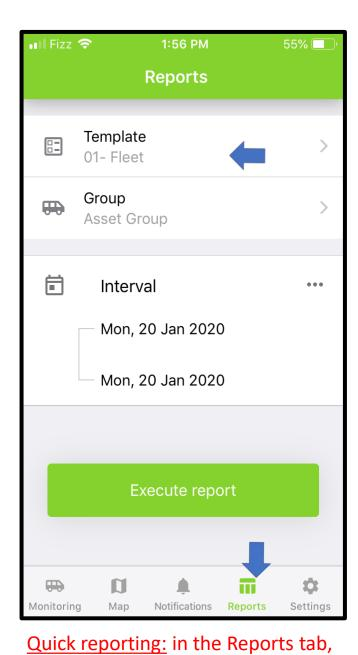
<u>Share location</u> — This option will provide a temporary access of the unit location on map without the app by providing a specific unique web link you can share.



You can select the duration of this specific web link access

4:49 PM 🖬 Fizz 🗟 Q1 20% Auto Aly History Parc Starbucks 😜 ✓]||i Marguerite-A Cache-A-L'Eau 🍚 C Energie Cardio × http://fleet.laxsongps.com/ locator/index.html?t=45e26af3... 0 AirDrop Mail Messages WhatsApp Rer

You can send this unique link via SMS, Email, WhatsApp, etc.



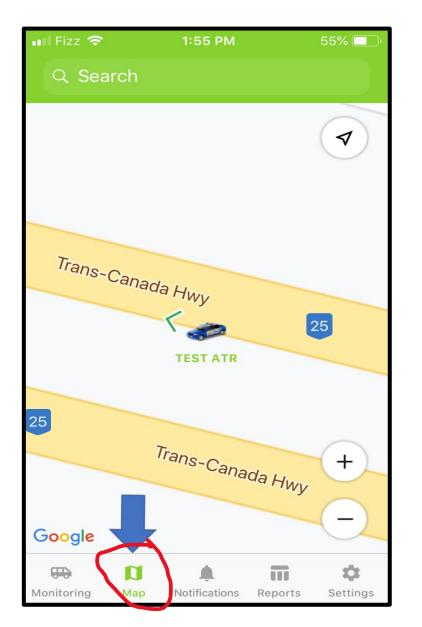
this provide quick report creation

📲 Fizz 奈	4:40 PM	ភា៖ 21% 💽
<	Template	
Q Search		
01- Fleet		
02- Daily Activi	ities	
03- Trips and P	Parking	
03- Trips and P	Parking	
04 - Fuel Usage	e	
04- Gaz Fueling	g	
04- Gaz Fueling	g	
05- Visited Geo	ofence	
06- Speeding		
07- (idling)		
09- Maintenano	ce	

Select from the list of available reports to create

		Sylvanio G	lobii		
vent time	Time received	Event text	Location	Count	Notification
2020-09-21	2020-09-21	Sylvanio Globii est arrivé à	Rue St-Charles E,	1	text
15:26:36 2020-09-21 15:26:36	2020-09-21	P & W Demo. Sylvanio Globii est arrivé à P & W Demo. Le 21.09.2020 15:26:36 aviser le dispatch	Longueuil, QC J4G Rue St-Charles E, Longueuil, QC J4G	1	
2020-09-21		Sylvanio Globii est sorti de P & W Demo.	79, St-Lambert, QC J4P	1	
2020-09-21 17:29:06	2020-09-21	P & W Demo. Sylvanio Globii est arrivé à Bureau demo laxson. Le 21.09.2020 17:29:06 aviser le dispatch	Rue De La Métropole, Longueuil, QC J4G	1	
				2	

Once the report is created, by clicking the top right icon, you will be able to send it via email, text etc.



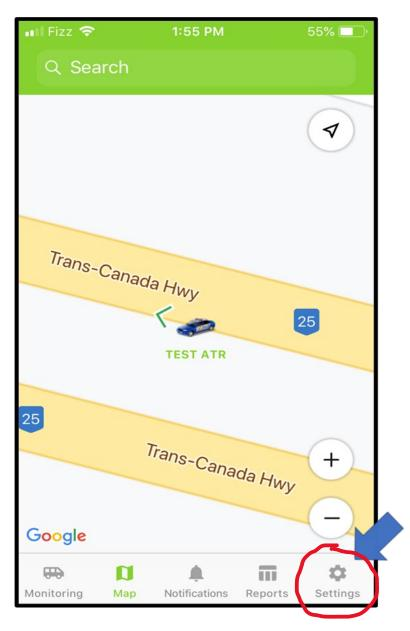
1:55 PM 55% 🔲 \checkmark Trans-Canada Hwy 25 **TEST ATR** 25 Trans-Canada Hwy +_ Google 0 Π \$ Settings Monitoring Map Notifications Reports

The Notification tab, will list all the notifications received

📲 Fizz 🕈	<u> </u>	1:55 PM		55% 💷
	N	ification	s	•
All	Arrived to	o Condo	enterir	ng office z
	Sylvanio (Globii	Today, (01:46 PM
	entering of	ffice zone		
	Sylvanio Gl 20.01.2020			
	Sylvanio (Globii	Today,	01:46 PM
	Entrée dan	ns la zone B	Bureau	
	Sylvanio Gl demo. Le 2			
	Sylvanio (Globii	Today,	01:36 PM
	Entrée dan	ns la zone B	Bureau	
	Sylvanio Gl demo. Le 2			
	Sylvanio (Globii	Today,	01:36 PM
	entering of	ffice zone		
	Sylvanio Gl 20.01.2020			
-	D	٠		\$
Monitoring	Мар	Notifications	Reports	Settings

There will be the notification type list tab, and within these tabs all past notifications will be listed

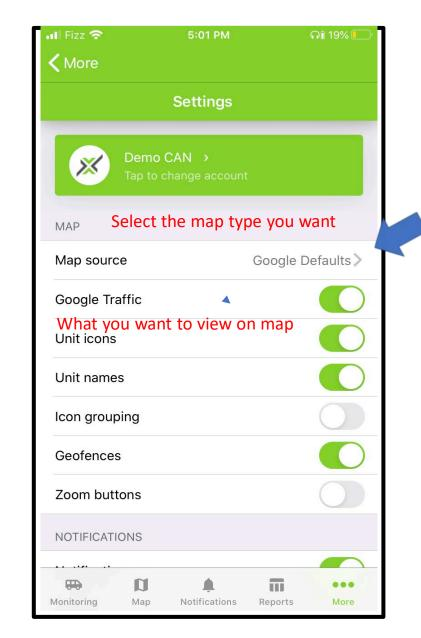
By clicking the Maps tab, this will open full map view

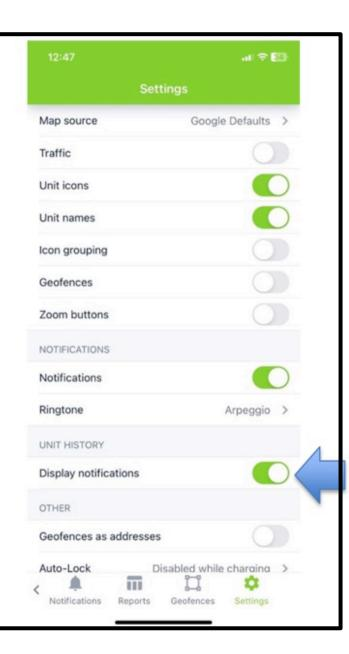


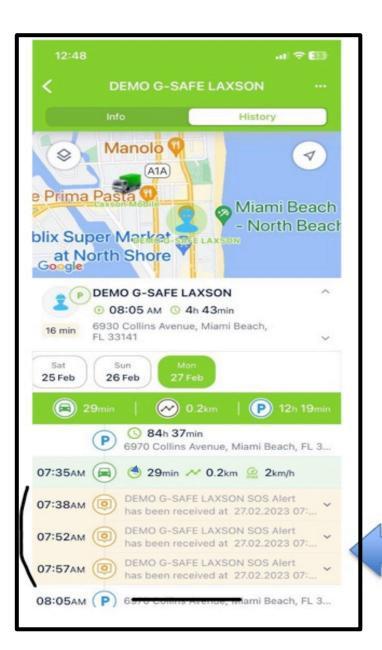
📶 Fizz 奈 5:01 PM **NI** 19% More Settings × MAP Google Defaults > Map source Google Traffic Unit icons Unit names Icon grouping Geofences Zoom buttons NOTIFICATIONS -... Monitoring Map Notifications Reports More

Main LaXpro app setting tab:

Settings tab: where youcan enable and disable options



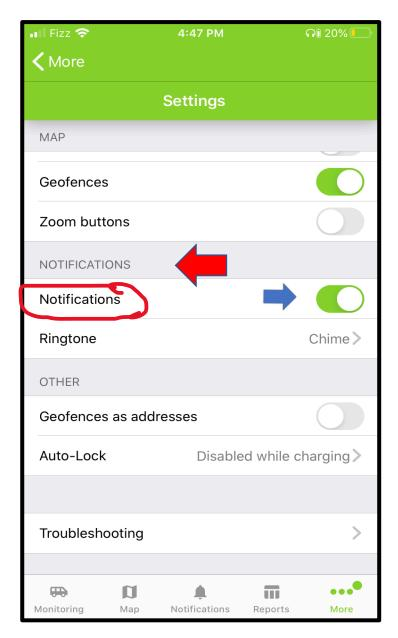




NEW

In Unit History settings, you can enable to have the notification display directly in the Monitory tab in the history tracking list

> List of event with date, time and location among the tracking history

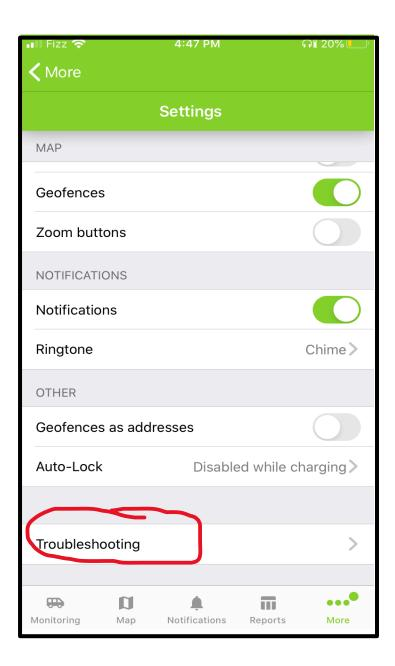


In the NOTIFICATION section To receive mobile notification you will need to enable by switching to green

〈 More			
	Settings		
MAP			
Geofences			
Zoom buttons	5	(
NOTIFICATIONS	6		
Notifications			
Ringtone			nime >
OTHER			
Geofences as	addresses	(
Auto-Lock	Disable	ed while char	ging>
Troubleshoot	ing		>
E	L]	Π	••••
Monitoring N	lap Notifications	Reports	More

Select the specific notification sound for your mobile events, many to choose from

•



If you have a problem using the app, you can click Troubleshooting, this will open another window, with indication of the type and version of the APP you are using and add a message to indicate to us what is the problem as well as your name, email and phone number to contact you. Support will receive this email and will be able to answer you quickly.

Cancel

LaXpro Mobile

To:

Cc/Bcc, From: support@laxsongps.com

Subject: LaXpro Mobile



Indicate your problem and don't forget your name, email and phone number to contact you.

iOS version - 16.1.2 app version - 2.14.15 user name - admin demo laxson

Laxson GPS

