Moniteau County Emergency Dispatch Monthly Report



July, 2021



Board Training

ACE Application

Moniteau County Emergency Dispatch



Monthly Directors Report

| rsonnel | Current Staffing | Positions Available | Vacancies |
|-------------------|------------------|---------------------|-----------|
| Full Time | 12 | | |
| Telecommunicators | 9 | 10 | 1 |
| Administration | 3 | 3 | 0 |
| Part Time | 4 | | |
| Telecommunicators | 2 | 2 | 0 |
| Sign Installers | 2 | 2 | 0 |

| Training | Date | Attendance | Hours | Type |
|---------------|---------|------------|-------|------------|
| Pro QA | Jul, 20 | 11 | 1 | In Service |
| Implicit Bias | July | 9 | 1 | Online |

| Projects | | |
|----------------------------------|-------------|--------------------------------------|
| Protocol updates | Complete | |
| Weather Station Anometer | Complete | |
| Office Phone Voicemail indicator | In Progress | |
| Greenwood Drive | In Progress | Petitition given to Commissoner 2/11 |
| Training Manual Overhaul | In Progress | |
| Base Station Replacement Plan | In Progress | CMD1 - Included in 2021 Budget |
| Addressing Policies | Pending | |
| Console Status Lights | Pending | |
| NAWAS Phone | Pending | CMD1 |
| Highpoint Repeater | Pending | Site Coverage Mapping - CMD1 |
| Duplicate Intersections | Pending | |
| Data Room | Pending | |

| Pudget Spanchet | | |
|---------------------|---------------|--------------|
| Budget Snapshot | Current Month | Year to Date |
| Budget | \$69,583.33 | \$487,083.31 |
| Actual Revenue | \$106,376.29 | \$617,254.00 |
| Actual Expenditures | \$74,296.10 | \$427,775.76 |
| Variance | \$32.080.19 | \$189.478.24 |

Pending

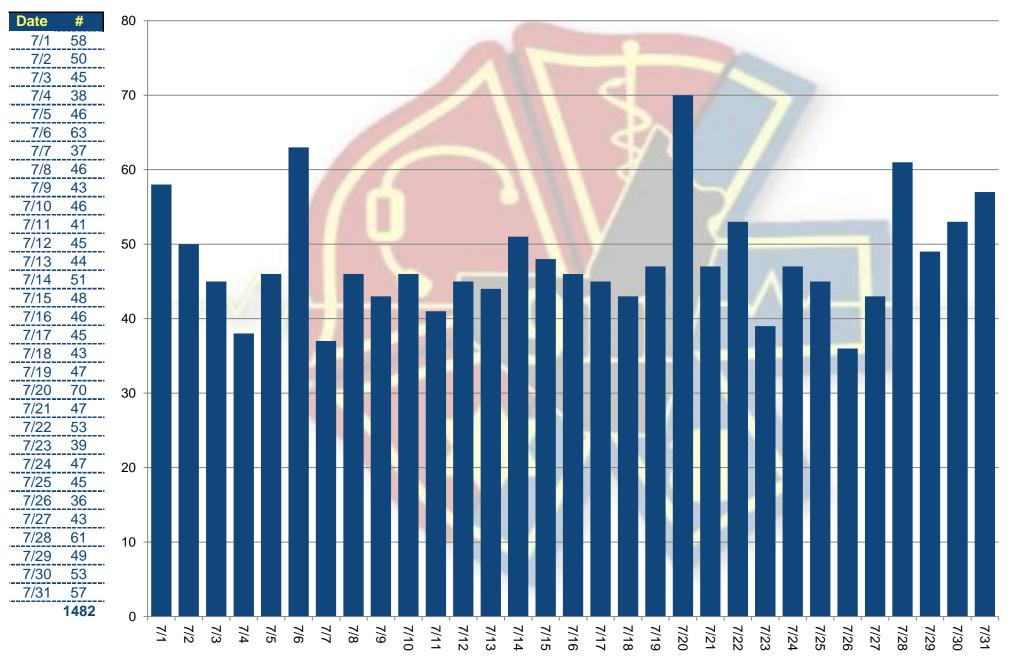
Pending

| Monti | n at-a-glance | |
|-------|----------------------------------|---|
| 1,482 | Calls for Service Created (CAD) | |
| 153 | High Priority Calls | Average time to Dispatch HP CFS 01min 40sec |
| 398 | 911 Answered | 911 Average Ring Time 4.56sec |
| 44 | 911 Abandoned | Quality Assurance Evaluations 169 |
| 1 | 911 Text Sessions | Average Monthly QA Score 96.14% |
| 2,095 | Admin/ Business calls - Inbound | Warrants Entered 31 |
| 884 | Admin/ Business calls - Outbound | New Addresses Assigned 8 |





Monthly Report - Daily CAD Events



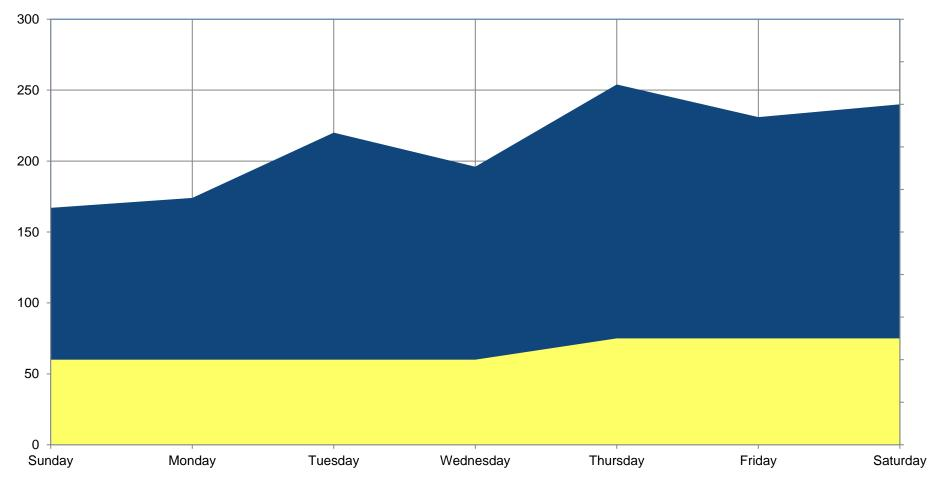




Monthly Report - Daily CAD Events

| Totals by Day | | | | | | | | | |
|---------------|-------|--|--|--|--|--|--|--|--|
| Day | Total | | | | | | | | |
| Sunday | 167 | | | | | | | | |
| Monday | 174 | | | | | | | | |
| Tuesday | 220 | | | | | | | | |
| Wednesd | 196 | | | | | | | | |
| Thursday | 254 | | | | | | | | |
| Friday | 231 | | | | | | | | |
| Saturday | 240 | | | | | | | | |
| Total | 1482 | | | | | | | | |

| Total Days | | | | | | | | | |
|------------|-------|--|--|--|--|--|--|--|--|
| Day | Total | | | | | | | | |
| Sunday | 4 | | | | | | | | |
| Monday | 4 | | | | | | | | |
| Tuesday | 4 | | | | | | | | |
| Wednesday | 4 | | | | | | | | |
| Thursday | 5 | | | | | | | | |
| Friday | 5 | | | | | | | | |
| Saturday | 5 | | | | | | | | |
| Total Days | 31 | | | | | | | | |

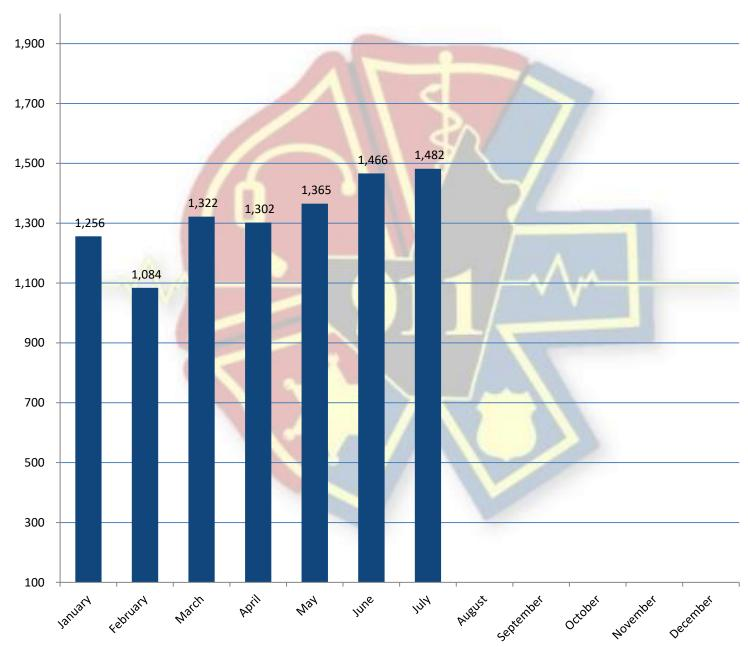






Monthly Report - CAD Events

| | Current Year | Previous Year |
|--------------------|-----------------|------------------|
| January | 1,256 | 1,569 |
| February | 1,084 | 1,618 |
| March | 1,322 | 1,547 |
| April | 1,302 | 1,102 |
| May | 1,365 | 1,481 |
| June | 1,466 | 1,601 |
| July | 1,482 | 1,619 |
| August | | 1,647 |
| September | | 1,591 |
| October | | 1,539 |
| November | | 1,329 |
| December | | 1,462 |
| Year to Date Total | 9,277 | 18,105 |







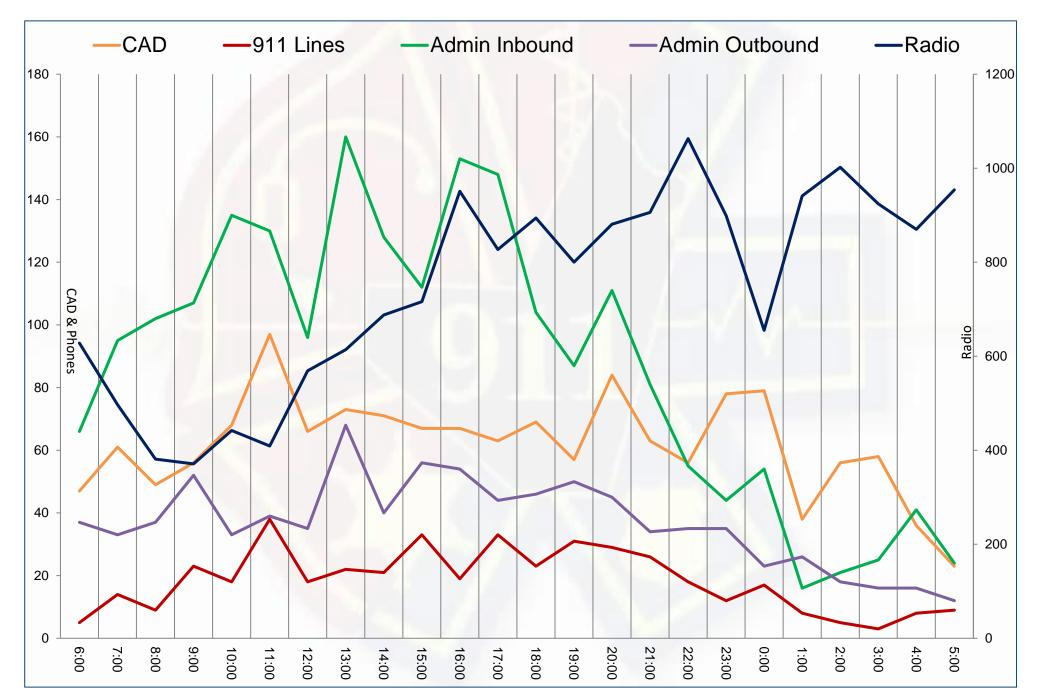
Monthly Report - Hourly Events

| Time | | CAD | 911 Lines | Admin Inbound | Admin Outbound | Radio | |
|----------|----------|------|-----------|---------------|----------------|-------|--|
| 6:00:00 | 06:59:59 | 47 | 5 | 66 | 37 | 628 | |
| 7:00:00 | 07:59:59 | 61 | 14 | 95 | 33 | 497 | |
| 8:00:00 | 08:59:59 | 49 | 9 | 102 | 37 | 381 | |
| 9:00:00 | 09:59:59 | 56 | 23 | 107 | 52 | 371 | |
| 10:00:00 | 10:59:59 | 68 | 18 | 135 | 33 | 442 | |
| 11:00:00 | 11:59:59 | 97 | 38 | 130 | 39 | 409 | |
| 12:00:00 | 12:59:59 | 66 | 18 | 96 | 35 | 569 | |
| 13:00:00 | 13:59:59 | 73 | 22 | 160 | 68 | 614 | |
| 14:00:00 | 14:59:59 | 71 | 21 | 128 | 40 | 688 | |
| 15:00:00 | 15:59:59 | 67 | 33 | 112 | 56 | 716 | |
| 16:00:00 | 16:59:59 | 67 | 19 | 153 | 54 | 951 | |
| 17:00:00 | 17:59:59 | 63 | 33 | 148 | 44 | 827 | |
| 18:00:00 | 18:59:59 | 69 | 23 | 104 | 46 | 894 | |
| 19:00:00 | 19:59:59 | 57 | 31 | 87 | 50 | 800 | |
| 20:00:00 | 20:59:59 | 84 | 29 | 111 | 45 | 881 | |
| 21:00:00 | 21:59:59 | 63 | 26 | 81 | 34 | 906 | |
| 22:00:00 | 22:59:59 | 56 | 18 | 55 | 35 | 1063 | |
| 23:00:00 | 23:59:59 | 78 | 12 | 44 | 35 | 899 | |
| 0:00:00 | 00:59:59 | 79 | 17 | 54 | 23 | 655 | |
| 1:00:00 | 01:59:59 | 38 | 8 | 16 | 26 | 941 | |
| 2:00:00 | 02:59:59 | 56 | 5 | 21 | 18 | 1002 | |
| 3:00:00 | 03:59:59 | 58 | 3 | 25 | 16 | 924 | |
| 4:00:00 | 04:59:59 | 36 | 8 | 41 | 16 | 870 | |
| 5:00:00 | 05:59:59 | 23 | 9 | 24 | 12 | 954 | |
| | TOTAL | 1482 | 442 | 2095 | 884 | 17882 | |



Monthly Report - Hourly Events









Monthly Report - 911 Ring Time

| Time | 1-5 Seconds | 6-10 Seconds | > 10 Seconds | # 911 Calls | | |
|--------------------|--------------|--------------|--------------|-------------|--|--|
| 6:00:00 - 06:59:5 | • | 2 | | 5 | | |
| 7:00:00 - 07:59:5 | 59 13 | | 1 | 14 | | |
| 8:00:00 - 08:59:5 | 7 | 2 | | 9 | | |
| 9:00:00 - 09:59:5 | 59 17 | 3 | 3 | 23 | | |
| 10:00:00 - 10:59:5 | 59 16 | 1 | 1 | 18 | | |
| 11:00:00 - 11:59:5 | 33 | 4 | 1 | 38 | | |
| 12:00:00 - 12:59:5 | 59 16 | 2 | | 18 | | |
| 13:00:00 - 13:59:5 | 59 18 | 4 | | 22 | | |
| 14:00:00 - 14:59:5 | 59 20 | 1 | | 21 | | |
| 15:00:00 - 15:59:5 | 30 | 2 | 1 | 33 | | |
| 16:00:00 - 16:59:5 | 59 17 | 2 | | 19 | | |
| 17:00:00 - 17:59:5 | 28 | 5 | | 33 | | |
| 18:00:00 - 18:59:5 | 59 21 | 2 | | 23 | | |
| 19:00:00 - 19:59:5 | 27 | 3 | 1 | 31 | | |
| 20:00:00 - 20:59:5 | 59 21 | 6 | 2 | 29 | | |
| 21:00:00 - 21:59:5 | 59 23 | 2 | 1 | 26 | | |
| 22:00:00 - 22:59:5 | 59 15 | 2 | 1 | 18 | | |
| 23:00:00 - 23:59:5 | 9 | 2 | 1 | 12 | | |
| 0:00:00 - 00:59:5 | 59 15 | 2 | | 17 | | |
| 1:00:00 - 01:59:5 | 7 | 1 | | 8 | | |
| 2:00:00 - 02:59:5 | 4 | 1 | | 5 | | |
| 3:00:00 - 03:59:5 | 2 | | 1 | 3 | | |
| 4:00:00 - 04:59:5 | 7 | 1 | | 8 | | |
| 5:00:00 - 05:59:5 | | 3 | | 9 | | |
| TOTA | | 53 | 14 | 442 | | |
| Overall | % 84.84% | 11.99% | 3.17% | | | |

This report is measured from the time the 911 call is received at the Moniteau County Emergency Dispatch Center from the time the call is answered by a telecommunicator.

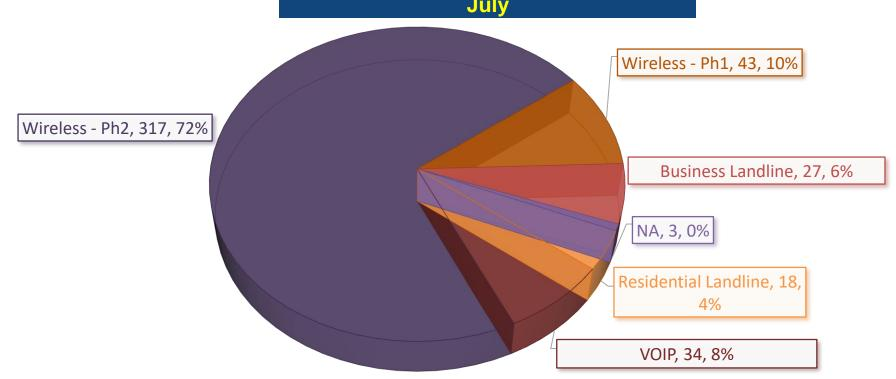
The caller experiences on average, an additional 2 seconds known as "set-up" time which is the period the call is received at the carrier facility and is routed to the appropriate 911 PSAP.





Monthly Report - 911 Class of Service

| | Vanuary | Rebruary | March | Aori, | May | June | YUN | August | September | October | November 1 | December . |
|----------------------|---------|----------|---------|---------|---------|---------|---------|--------|-----------|---------|------------|------------|
| Business Landline | 28 8% | 13 4% | 17 4% | 12 3% | 13 3% | 17 4% | 27 6% | | | | | |
| NA | 4 1% | 0 0% | 0 0% | 1 0% | 0 0% | 6 1% | 3 1% | | | | | |
| Residential Landline | 29 8% | 16 5% | 21 5% | 25 6% | 20 5% | 16 4% | 18 4% | | | | | |
| VOIP | 23 7% | 19 5% | 22 5% | 20 5% | 23 6% | 12 3% | 34 8% | | | | | |
| Wireless - Ph2 | 233 66% | 192 55% | 236 55% | 203 52% | 298 78% | 330 76% | 317 72% | | | | | |
| Wireless - Ph1 | 34 10% | 29 8% | 133 31% | 126 33% | 30 8% | 52 12% | 43 10% | | | | | |
| TOTAL | 351 | 269 | 429 | 387 | 384 | 433 | 442 | 0 | 0 | 0 | 0 | 0 |
| Abandoned 911 Calls | 37 | 26 | | 45 | 44 | 53 | 44 | | | | | |
| 911 Text Sessions | 0 | 0 | | 3 | 1 | 0 | 1 | | | | | |
| | luly | | | | | | | | | | | |

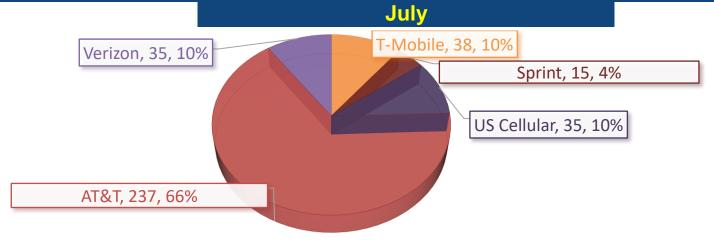






Monthly Report - Cellular 911 Calls

| | Vanuary | Rebruery | March | Porij | May | June | YUN . | August | September | October | November | O _{ecenber} |
|---------------------------------|---------------|---------------|---------------|---------------|-----------|---------------|---------------|--------------|--------------|---------------|--------------|----------------------|
| AT&T | | | | 197 60% | 221 67% | 237 62% | 237 66% | | | | | |
| Verizon | | | | 74 22% | 27 8% | 54 14% | 35 10% | | | | | |
| T-Mobile | | | | 30 9% | 45 14% | 55 14% | 38 11% | | | | | |
| Sprint | | | | 10 3% | 14 4% | 13 3% | 15 4% | | | | | |
| US Cellular | | | | 18 5% | 22 7% | 23 6% | 35 10% | | | | | |
| TOTAL | 0 | 0 | 0 | 329 | 329 | 382 | 360 | 0 | 0 | 0 | 0 | 0 |
| Of the above Total Cellular 911 | Calls this ta | ble represer | ts the amou | nt which are | Abandoned | / Hang-up C | alls | | | | | |
| AT&T | | | | 24 | 26 | 28 | 24 | | | | | |
| Verizon | | | | 9 | 4 | 8 | 5 | | | | | |
| T-Mobile | | | | 1 | 5 | 6 | 6 | | | | | |
| Sprint | | | | | 1 | 1 | 1 | | | | | |
| US Cellular | | | | 4 | 5 | 4 | 2 | | | | | |
| TOTAL | 0 | 0 | 0 | 38 | 41 | 47 | 38 | 0 | 0 | 0 | 0 | 0 |
| Of the above Cellular 911 Aban | doned / Han | g-up Calls, t | his table rep | | | | | cted Phone (| no active ce | llular plan / | no SIM card) | |
| AT&T | | | | 2 | 2 | 2 | 2 | | | | | |
| Verizon | | | | | | 1 | | | | | | |
| T-Mobile | | | | | | 2 | 1 | | | | | |
| Sprint | | | | | | | | | | | | |
| US Cellular | | | | 2 | | | | | | | | |
| TOTAL | 0 | 0 | 0 | 4 | 2 | 5 | 3 | 0 | 0 | 0 | 0 | 0 |







Monthly Report - 911 Hang-Up Calls

| Van | Tebras Pebra | Hary Me | rch | Poris | May | une | IN AUG | Nust Septem | Ober Och | Novel, Ober 196 | Decent | Ser |
|-----------------------------------|--------------|---------|-----|-------|-----|-----|--------|-------------|----------|-----------------|--------|-----|
| SOUNDS OF DISTRESS | | 1 | 1 | | 1 | | | | | | | |
| Requiring Response to investigate | 8 | 8 | 6 | 10 | 7 | 12 | 4 | | | | | |
| Resolved by Dispatch | 96 | 61 | 81 | 102 | 110 | 117 | 129 | | | | | |
| TOTAL | 104 | 70 | 88 | 112 | 118 | 129 | 133 | | | | | |

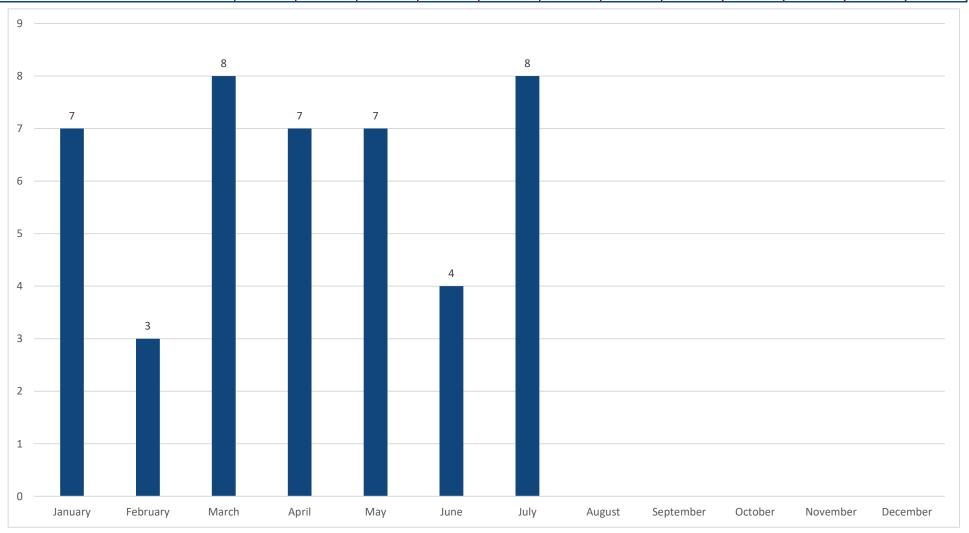






Monthly Report - Addressing

| Van | /_ \ (| ilary Me | rch | Porij | May | line | IN AUG | Septen Oust | ober Octo | Noven Ober | Decen | Bbe, |
|------------------------|--------|----------|-----|-------|-----|------|--------|-------------|-----------|---------------|-------|------|
| New Addresses Assigned | 7 | 3 | 8 | 7 | 7 | 4 | 8 | | | | | |
| Previous Year | 6 | 8 | 3 | 9 | 5 | 3 | 9 | 1 | 8 | 7 | 4 | 6 |

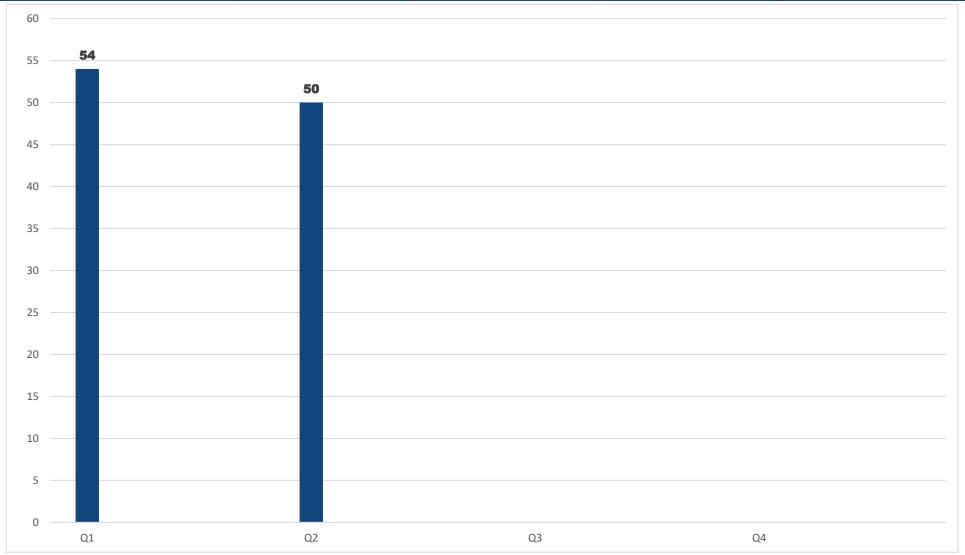


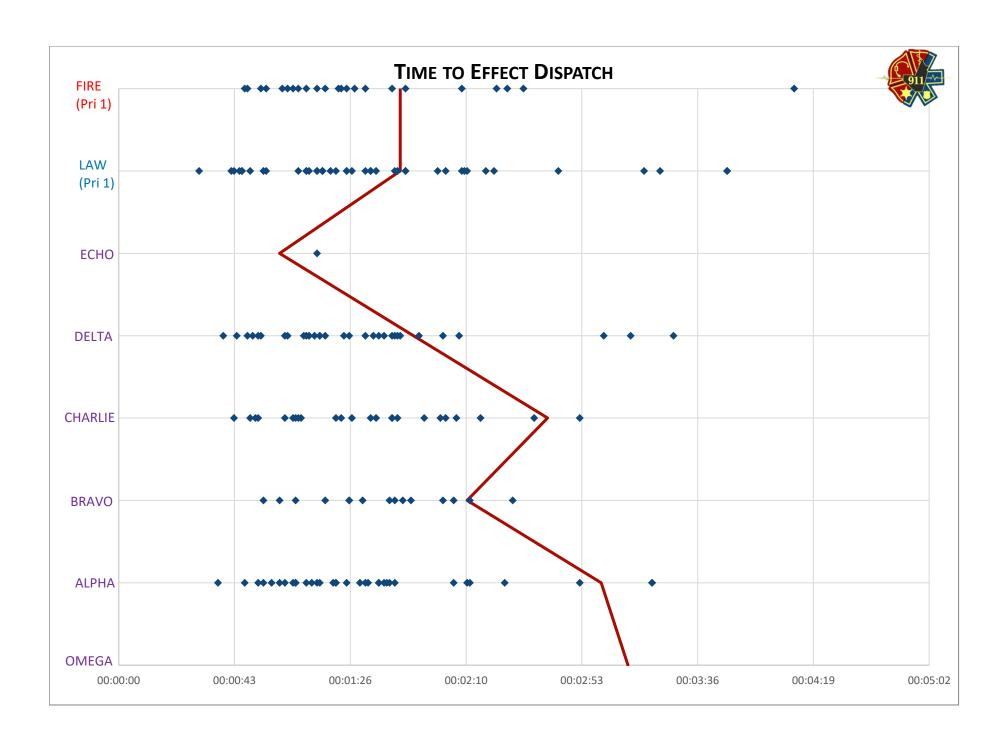




Monthly Report - Replaced Missing Road Signs

| | 9 | 8 | Q ₃ | Q _A |
|---------------------|----|----|------------|----------------|
| Road Signs Replaced | 54 | 50 | | |
| Previous Year | - | - | 66 | 63 |









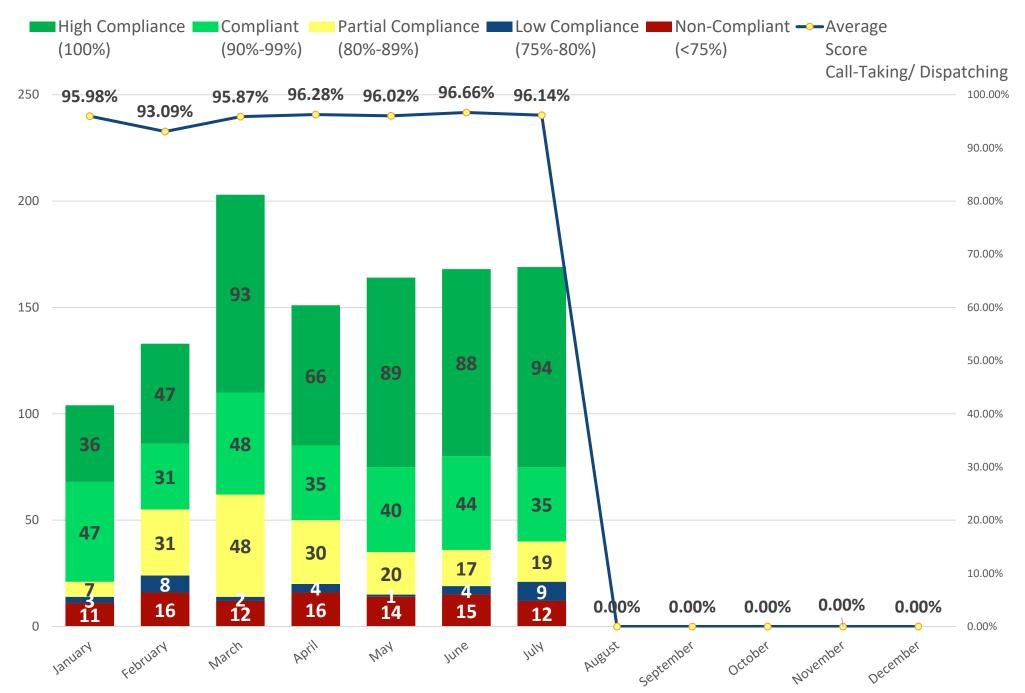
Monthly Report - Quality Assurance

| | January | February | March | April | May | June | KIM | August | September | October | November | December |
|--|---------------|------------------|-----------|------------|------------------|------------------|---------------|---------|-----------|---------|----------|----------|
| Average Score Call-Taking/ Dispatching | 95.98% | 93.09% | 95.87% | 96.28% | 96.02% | 96.66% | 96.14% | 0.00% | 0.00% | 0.00% | 0.00% | 0.00% |
| High Compliance (100%) | 36 35% | 47 35% | 93 | 66 44% | 89 54% | 88 52% | 94 56% | 0% | 0% | 0% | 0% | 0% |
| Compliant (90%-99%) | 47 | 31 | 48 | 35 | 40 | 44 26% | 35 | 0% | 0% | 0% | 0% | 0% |
| Partial Compliance (80%-89%) | 7 | 31 | 48 | 30 | 20 | 17 | 19 11% | 0% | 0% | 0% | 0% | 0% |
| Low Compliance (75%-80%) | 3 | 8 | 2 | 4 | 1 | 4 | 9 | | | | | |
| Non-Compliant (<75%) | | 16 | 1% 12 | 3% 16 | 1% 14 | 2% 15 | 5% 12 | 0% | 0% | 0% | 0% | 0% |
| Total Assessments | 11% 104 | 12% 133 | 6% 203 | 11% 151 | 9% 164 | 9% 168 | 7% 169 | 0% O | 0% 0 | 0% O | 0% O | 0% O |
| Call Taking | 92.77% | 90.56% | 95.19% | 95.63% | 94.86% | 95.26% | 94.29% | | | | | |
| LAW | 20 | 26 | 36 | 24 | 32 | 45 | 33 | | | | | |
| FIRE | 8 | 14 | 18 | 9 | 14 | 7 | 9 | | | | | |
| EMS | 41 | 49 | 59 | 65 | 74 | 70 | 87 | | | | | |
| Dispatching | 99.19% | 95.62% | 96.55% | 96.93% | 97.18% | 98.06% | 97.99% | | | • | | |
| LAW | 15 | 17 | 21 | 8 | 24 | 36 | 28 | | | | | |
| FIRE / EMS | | 14 | 68 | 45 | 20 | 10 | 12 | | | | | |
| Warrant | 99.76% | 99.68% | 99.67% | 99.69% | 99.54% | 99.58% | | | | | | |
| Entry *Not included in above table* | 38 | 19 | 36 | 32 | 24 | 19 | | | | | | |





Monthly Report - Quality Assurance



| | | (<75 | %) | | | <mark>(75%-79%)</mark> | | | (80%-89%) | | | (90%- | 99%) | | (100 | 0%) |
|-----------|-----------|------|---------|----------|-------|------------------------|------|------|-----------|--------|-------|-------|---------|-------|------|----------|
| 1 | 2 | 3 | 4 | 5.1 | 5.2 | 6 | 6.4 | 6.5 | 7 | 7.69 | 7.7 | 8 | 8.4 | 8.5 | 9 | 10 |
| | | | January | February | March | April | May | June | July | August | Septe | mber | October | Noven | nber | December |
| Law Call | taking | | 7.64 | 6.52 | 8.20 | 8.31 | 7.85 | 8.06 | 6.62 | | | | | | | |
| Law Disp | patching | | 9.29 | 9.13 | 9.02 | 9.67 | 9.08 | 9.49 | 9.81 | | | | | | | |
| Fire Call | taking | | 6.00 | 4.83 | 8.01 | 8.00 | 6.78 | 8.53 | 6.87 | | | | | | | |
| EMS Cal | ltaking | | 6.30 | 7.23 | 7.49 | 7.39 | 8.10 | 6.67 | 7.36 | | | | | | | |
| Fire/EM | S Calltak | ing | 8.53 | 6.67 | 7.29 | 6.92 | 8.25 | 8.50 | 8.25 | | | | | | | |

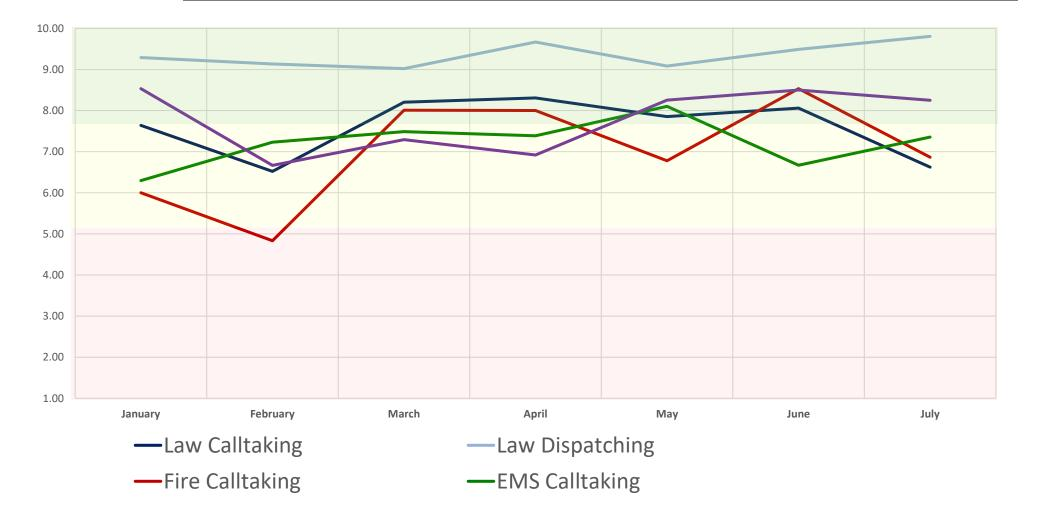
Partial Compliance

Compliant

High Compliance

Low Compliance

Non-Compliant

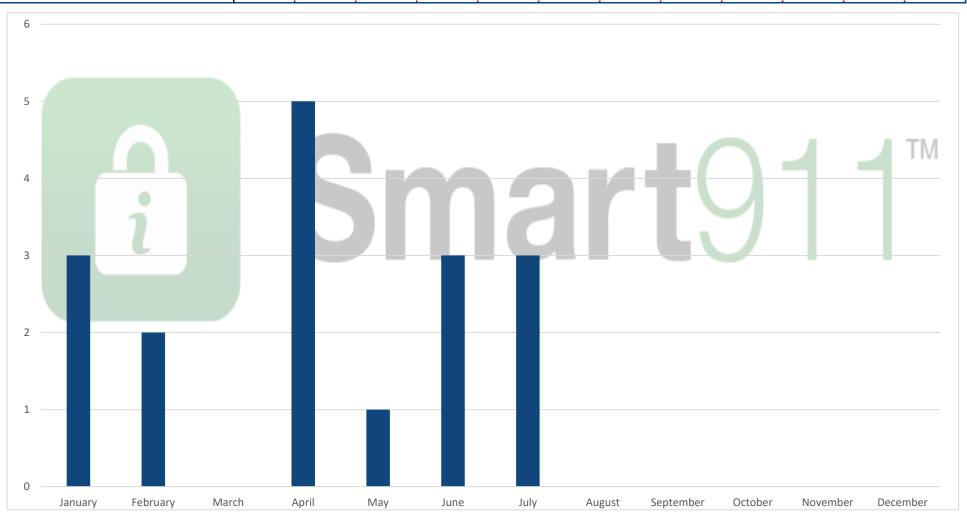






Monthly Report - Smart911 Profiles Created

| Van | Tebra Pebra | ilary Me | ren | Porij | May | une | IN AUG | Nust Septem | ber Octo | Noven Ober | Deceniber Deceni | Bbe, |
|---|-------------|----------|-----|-------|-----|-----|--------|-------------|----------|---------------|------------------|------|
| Moniteau County Smart911 Profiles Created | 3 | 2 | 0 | 5 | 1 | 3 | 3 | | | | | |
| Previous Year | 5 | 6 | 16 | 2 | 5 | 1 | 8 | 1 | 3 | 4 | 1 | 1 |

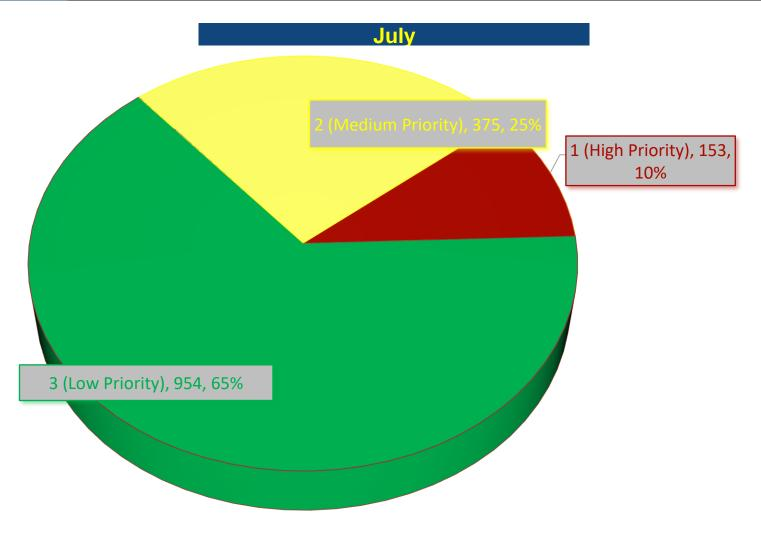






Monthly Report - Calls for Service Priority

| Yan | uary rebi | uary M | arch . | Norij . | May | June | July Au | Septen Sust | Mer Oct | Nove, | Mber Decen | The The |
|---------------------|-----------|--------|--------|---------|-----|------|---------|-------------|---------|-------|------------|---------|
| 3 (Low Priority) | 723 | 712 | 802 | 827 | 833 | 936 | 954 | | | | | |
| 2 (Medium Priority) | 436 | 260 | 375 | 353 | 386 | 389 | 375 | | | | | |
| 1 (High Priority) | 97 | 112 | 145 | 122 | 146 | 141 | 153 | | | | | |

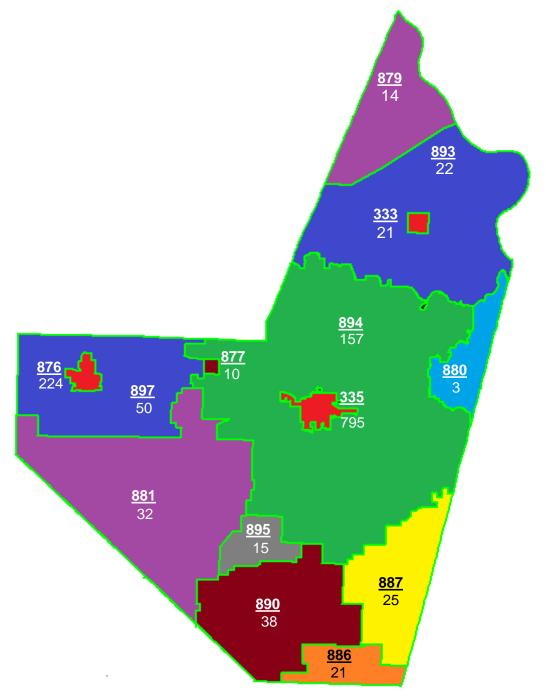






Monthly Report - Calls for Service by Emergency Service Zone

| Emergency Service Zone # | Total Calls for Service |
|-----------------------------|-------------------------|
| 333 | 21 |
| 335 | 795 |
| 876 | 224 |
| 877 | 10 |
| 879 | 14 |
| 880 | 3 |
| 881 | 32 |
| 886 | 21 |
| 887 | 25 |
| 890 | 38 |
| 893 | 22 |
| 894 | 157 |
| 895 | 15 |
| 897 | 50 |
| Address Overrides | 55 |
| Total Calls for Service | 1482 |







Monthly Report - Dispositions

| | | | | | | , | • | | 1 | | | | | | | | | | | |
|---------------------------------|-----------------|-----------------|------------|--------------|----------------|---|---------|-----------------|-----------------|-----------|---------|----------|------------------------|----|------------|-----------|-----------|---------|------|-----|
| BUILDING SECURE ASSISTOR ADVIS | DECK STATE ROEM | ERSEDING CHANGE | TRANSPORT. | DOCUMEREGARD | EMS TENT SERVI | FIRE IN THE PORT OF | MIGATED | HANDLEBURESOLVE | TAMOLEO OSPATO. | BN OFFICE | TO ROLL | \ | EFERRED PATIE, ORESPON | 17 | REP. ROELS | SUMMETARY | MONS ISSU | UNFOUND | NRAM | Mo |
| Moniteau County Sheriffs Office | 1 | 48 | 1 | | 10 | 28 | | 1 | | 1 | 166 | 13 | 57 | | | 2 | 32 | 25 | 20 | 104 |
| California Police Department | | 30 | 277 | | 4 | | 1 | | | 2 | 206 | 17 | 16 | | | 1 | 25 | 13 | 13 | 31 |
| Tipton Police Department | 2 | 17 | 17 | | | | | | | 1 | 99 | 10 | 3 | | | 3 | 15 | | 6 | 14 |
| Jamestown Police Dept | | | | | | | | | | | 3 | 1 | | | | | | 2 | 1 | 2 |
| California City Fire Department | | 5 | | | 4 | | | | 32 | | | | | 1 | | | | | | |
| Tipton Fire Department | | 1 | | | 2 | | | 1 | 20 | | | | | 2 | | | | | | |
| California Rural FPD | | 4 | | | 5 | | | | 11 | | | | | 2 | | | | | | |
| Jamestown Rural FPD | | | | | | | | | 9 | | | | | | | | | | | |
| Fortuna FPD | | 2 | | | 7 | | | | 11 | | | | | 4 | | | | | | |
| Moreau FPD | | | | | | | | | 2 | | | | | | | | | | | |
| MidMO Ambulance | | 1 | | 1 | 25 | | 94 | 1 | | | | 4 | 6 | | 46 | 1 | | | | |
| Moniteau 911 | | 2 | | | 1 | | | | | 92 | 5 | 1 | | | | 2 | 1 | | 2 | |





Monthly Report - Assist other Agency

| Monitedu County Shell | Calliornia Police Der | Tipton Police Der | Jamestown Po. | California City Fire Dept | Tibon File Der | California | Jamestown 7 | For For | Alma PPO | TRAU FPD |
|---------------------------------|-----------------------|-------------------|---------------|---------------------------|----------------|------------|-------------|---------|----------|----------|
| Moniteau County Sheriffs Office | | 18 | 10 | 2 | | | | | | |
| California Police Department | | | | | | | | | | |
| Tipton Police Department | | | | | | | | | | |
| Jamestown Police Dept | | | | | | | | | | |
| California City Fire Department | | | | | | | 4 | 1 | | |
| Tipton Fire Department | | | | | | | | | 2 | |
| California Rural FPD | | | | | 2 | | | 2 | | |
| Jamestown Rural FPD | | | | | | | | | | |
| Fortuna FPD | | | 12 | | | | | | | |
| Moreau FPD | | | | | | | | | | |





Monthly Report - CAD Event Totals

| | | | | | | | | S | | 4 | | 4 | |
|---------------------------------|-----------|-------|-------|---------|-------|-----|---------|----------------|----------|--------|--------------|------|------|
| Vang. | lan Febru | Me Me | tch ? | Poris 4 | Ser V | une | THE AUG | Neprent Septem | be, Octo | Novem. | December 100 | e To | Otal |
| Moniteau County Sheriffs Office | 529 | 386 | 534 | 534 | 489 | 629 | 509 | | | | | | 3610 |
| California Police Department | 481 | 474 | 492 | 508 | 563 | 519 | 636 | | | | | | 3673 |
| Tipton Police Department | 128 | 140 | 194 | 174 | 214 | 226 | 187 | | | | | | 1263 |
| Jamestown Police Dept | 6 | 10 | 15 | 16 | 16 | 13 | 9 | | | | | | 85 |
| California Fire Department | 28 | 27 | 37 | 34 | 39 | 26 | 42 | | | | | | 233 |
| Tipton Fire Department | 15 | 26 | 22 | 20 | 28 | 26 | 26 | | | | | | 163 |
| California Rural Fire District | 16 | 19 | 37 | 24 | 22 | 14 | 22 | | | | | | 154 |
| Jamestown Rural Fire District | 7 | 6 | 12 | 5 | 8 | 6 | 9 | | | | | | 53 |
| Fortuna Fire District | 13 | 24 | 27 | 13 | 20 | 19 | 24 | | | | | | 140 |
| Moreau Fire District | 1 | 3 | 6 | 3 | 2 | 3 | 2 | | | | | | 20 |
| MidMO 10 | 75 | 76 | 103 | 65 | 89 | 84 | 111 | | | | | | 603 |
| MidMO 20 | 61 | 36 | 43 | 42 | 46 | 38 | 55 | | | | | | 321 |
| MidMO 30 / 31 | 4 | 9 | 10 | 6 | 10 | 6 | 13 | | | | | | 58 |





Moniteau County Emergency Dispatch Monthly Report - Call Type Totals - Moniteau County Sheriffs Office

| Call Type | Total |
|--------------------------------------|-------------|
| TRAFFIC STOP | 131 |
| PAPER SERVICE | 63 |
| FOLLOW UP | 58 |
| WARRANT SERVICE | 21 |
| ASSIST CITIZEN | 14 |
| DRIVING VIOLATION | 12 |
| THEFT - NOT IN PROGRESS | 11 |
| CHECK WELL BEING - PEDESTRIAN | 11 |
| VEHICLE CHECK | 11 |
| TRAFFIC HAZARD - | 10 |
| TRAFFIC HAZARD - LIVESTOCK IN/AROUND | 8 |
| ROADWAY | |
| TRAFFIC STOP | 8 |
| TRAFFIC CRASH - NO INJURIES | 7 |
| STRANDED MOTORIST | 7 |
| SUSPICIOUS ACTIVITY - VEHICLE | 6 |
| CHECK WELL BEING - | 6 |
| ASSIST OTHER AGENCY - LAW AGENCY | 6 |
| COMPLIANCE CHECK | 6 |
| DOMESTIC - PHYSICAL | 6 |
| ABANDONED VEHICLE | 5 |
| SUSPICIOUS ACTIVITY - PERSON | 5 |
| DISTURBANCE - VERBAL | 4 |
| DISTURBANCE - PHYSICAL | 4 |
| DOMESTIC - VERBAL | 4 |
| SUICIDAL PERSON | 4 |
| INVESTIGATION | 3 |
| TRAFFIC CRASH - UNKNOWN INJURIES | 3 |
| ANIMAL COMPLAINT | 3 |
| TRESPASSING - IN PROGRESS | 3 |
| HARASSMENT/THREAT - NOT IN PROGRESS | 3 |
| THEFT - OF MOTOR VEHICLE | 3 |
| TRAFFIC CRASH - INJURIES | 3 |
| SUSPICIOUS ACTIVITY - | 3 |
| STRUCTURE FIRE - | 3 |
| PROPERTY DAMAGE - NOT IN PROGRESS | 3 |
| DISTURBANCE - NOT IN PROGRESS | 2 |
| ALARM - RESIDENCE | 2 |
| THEFT - FRAUD/FORGERY | 2 |
| CHILD CUSTODY | 2 |
| ASSAULT - IN PROGRESS | 2 2 2 |
| PURSUIT | 2 |
| ALARM - BUSINESS | 2 2 2 |
| SEXUAL OFFENSE - NOT IN PROGRESS | 2 |
| MISCELLANEOUS ADMIN DUTY | 2 |
| 911 HANG UP/OPEN LINE - | 2 |

| Call Type | Total |
|------------------------------------|-------|
| CONSERVATION | 1 |
| TRESPASSING - NOT IN PROGRESS | 1 |
| ORDINANCE VIOLATION - FIREWORKS | 1 |
| PURSUIT | 1 |
| VEHICLE FIRE - | 1 |
| SEIZURES/CONVULSIONS | 1 |
| WEAPONS OFFENSE | 1 |
| CHECK WELL BEING - | 1 |
| DISTURBANCE - NUISANCE | 1 |
| ASSIST CITIZEN | 1 |
| UNKNOWN PROBLEM | 1 |
| ALARM - FIRE | 1 |
| WEAPONS OFFENSE | 1 |
| EXPLOSION | 1 |
| LOST/FOUND PROPERTY | 1 |
| SUSPICIOUS ACTIVITY - | 1 |
| BREATHING PROBLEMS ABNORMAL | 1 |
| BREATHING | I |
| FALL UNKNOWN STATUS | 1 |
| PAPER SERVICE | 1 |
| FIRE INVESTIGATION | 1 |
| POSSIBLE DECEASED PERSON OBVIOUS | 1 |
| DEATH | ı |
| FOLLOW UP | 1 |
| UNCONSCIOUS / FAINTING INEFFECTIVE | 1 |
| BREATHING | ı |
| ASSIST OTHER AGENCY - DFS | 1 |
| PROPERTY DAMAGE - JUST OCCURED | 1 |
| HARASSMENT/THREAT - IN PROGRESS | 1 |
| BUILDING CHECK - | 1 |
| ASSAULT - JUST OCCURED | 1 |
| BURGLARY - IN PROGRESS | 1 |
| TRAFFIC CRASH - HIT & RUN | 1 |
| MEDICAL EMERGENCY | 1 |





Moniteau County Emergency Dispatch Monthly Report - Call Type Totals - California Police Department

| Call Type | Total |
|---|------------------|
| BUILDING CHECK - | 277 |
| FOLLOW UP | 37 |
| TRAFFIC STOP | 32 |
| ASSIST CITIZEN | 25 |
| ORDINANCE VIOLATION - | 23 |
| ORDINANCE VIOLATION - FIREWORKS | 15 |
| BUILDING CHECK - OPEN BUSINESS | 15 |
| CHECK WELL BEING - | 14 |
| VEHICLE CHECK | 12 |
| ANIMAL COMPLAINT | 9 |
| DISTURBANCE - VERBAL | 9 |
| TRAFFIC HAZARD - | 7 |
| HARASSMENT/THREAT - NOT IN PROGRESS | 7 |
| SUICIDAL PERSON | 6 |
| THEFT - FRAUD/FORGERY | 6 |
| CHILD CUSTODY | 6 |
| DRUG ACTIVITY | 5 |
| CIVIL ISSUE | 5 |
| ESCORT | 4 |
| BUILDING CHECK - VACATION CHECK | 4 |
| 911 HANG UP/OPEN LINE - | 4 |
| ASSIST OTHER AGENCY - LAW AGENCY | 4 |
| TRAFFIC STOP | 3 |
| FALL POSSIBLY DANGEROUS BODY AREA | 3 |
| SUSPICIOUS ACTIVITY - PERSON | 3 |
| CHECK WELL BEING - PEDESTRIAN | 3 |
| ALARM - BUSINESS | 3 |
| CIVIL STANDBY | 3 |
| ALARM - MEDICAL | 3 |
| DOMESTIC - PHYSICAL | 3 |
| DRIVING VIOLATION TRAFFIC CRASH - NO INJURIES | 3 |
| PROPERTY DAMAGE - JUST OCCURED | 2 |
| SUSPICIOUS ACTIVITY - VEHICLE | 2 |
| SUSPICIOUS ACTIVITY - | 2 |
| THEFT - OF MOTOR VEHICLE | 2 |
| CHEST PAIN CLAMMY / COLD SWEATS | 2 |
| DISTURBANCE - NUISANCE | 2 |
| PROPERTY DAMAGE - NOT IN PROGRESS | 2 |
| ABANDONED VEHICLE | 2 |
| ALARM - FIRE | 2 |
| MEDICAL EMERGENCY | 2 |
| CHECK WELL BEING - | 2 |
| CIVIL ISSUE - STANDBY | 2 |
| ANIMAL BITES/ATTACKS | 2 2 2 2 |
| UTILITIES - CALIFORNIA | 2 |
| | |

| Call Type | Total |
|--|-------|
| ASSIST OTHER AGENCY - | 2 |
| ASSAULT - IN PROGRESS | 2 |
| TRESPASSING - IN PROGRESS | 2 |
| LOCK OUT | 2 |
| MISCELLANEOUS ADMIN DUTY | 2 |
| ASSAULT - NOT IN PROGRESS | 1 |
| ASSAULT - NOT IN PROGRESS | |
| BREATHING PROBLEMS DIFFICULTY SPEAKING | 1 |
| BURGLARY - IN PROGRESS | 1 |
| DOMESTIC - VERBAL | 1 |
| TRAFFIC CRASH - HIT & RUN | 1 |
| CHEST PAIN NOT ALERT | 1 |
| LOST/FOUND PROPERTY | 1 |
| MISSING PERSON - JUVENILE | 1 |
| DISTURBANCE - NOT IN PROGRESS | 1 |
| MISSING PERSON - RUN AWAY | 1 |
| THEFT - NOT IN PROGRESS | 1 |
| MOVE SUBJECTS ON | 1 |
| BREATHING PROBLEMS | 1 |
| ALLERGIC REACTION/BITE/STING NO DIFF | |
| BRTHNG/SWLWNG | 1 |
| CHEST PAIN BREATHING NORMALLY | 1 |
| CHILD CUSTODY | 1 |
| SUICIDAL PERSON | 1 |
| BUILDING CHECK - OPEN DOOR/WINDOW | 1 |
| SUSPICIOUS ACTIVITY - | 1 |
| EXTRA PATROL | 1 |
| FOLLOW UP | 1 |
| REFERRAL | 1 |
| ABDOMINAL PAIN/PROBLEMS | 1 |
| SEIZURES/CONVULSIONS | 1 |
| WARRANT SERVICE | 1 |
| SEXUAL OFFENSE - NOT IN PROGRESS | 1 |
| TRAFFIC CRASH - INJURIES | 1 |
| SICK PERSON NOT ALERT | 1 |
| UNKNOWN PROBLEM | 1 |
| STRANDED MOTORIST | 1 |
| UNCONSCIOUS / FAINTING INEFFECTIVE | |
| BREATHING | 1 |
| STROKE NOT ALERT | 1 |
| UNCONSCIOUS / FAINTING (NEAR) FAINTING | |
| EPISODE(S) | 1 |
| STROKE STROKE HISTORY | 1 |
| STRUCTURE FIRE - | 1 |
| LACERATION SERIOUS HEMORRHAGE | 1 |
| INVESTIGATION | 1 |
| VEHICLE FIRE - NEAR STRUCTURE | 1 |
| GAS ODOR/LEAK - | 1 |
| WEAPONS OFFENSE | 1 |
| GAS ODOR/LEAK - CARBON MONOXIDE | 1 |
| HARASSMENT/THREAT - IN PROGRESS | 1 |
| | |





Moniteau County Emergency Dispatch Monthly Report - Call Type Totals - Tipton Police Department

| Call Type | Total |
|-------------------------------------|--------------------------------------|
| FOLLOW UP | 21 |
| TRAFFIC STOP | 18 |
| BUILDING CHECK - | 18 |
| ASSIST CITIZEN | 11 |
| CHECK WELL BEING - | 10 |
| ANIMAL COMPLAINT | 9 |
| DRIVING VIOLATION | 9 |
| TRAFFIC CRASH - NO INJURIES | 7 |
| THEFT - NOT IN PROGRESS | 6 |
| VEHICLE CHECK | 6 |
| SUSPICIOUS ACTIVITY - | 4 |
| LOCK OUT | 4 |
| STRUCTURE FIRE - | 3 |
| DOMESTIC - PHYSICAL | 3 |
| CHECK WELL BEING - PEDESTRIAN | 3 |
| THEFT - FRAUD/FORGERY | 3 |
| LOST/FOUND PROPERTY | 3 |
| HARASSMENT/THREAT - NOT IN PROGRESS | 3 |
| ALARM - BUSINESS | 2 |
| MOVE SUBJECTS ON | 2 |
| HARASSMENT/THREAT - IN PROGRESS | 2 |
| DISTURBANCE - PHYSICAL | 2 |
| ORDINANCE VIOLATION - | 2 |
| ABANDONED VEHICLE | 2 |
| CHILD CUSTODY | 2 2 2 2 2 2 2 2 |
| ESCORT | |
| SUSPICIOUS ACTIVITY - VEHICLE | 2 |

| Call Type | Total |
|--|-------|
| UNCONSCIOUS / FAINTING UNCONSCIOUS - | 1 |
| EFFECTIVE BREATHING | |
| SICK PERSON NO PRIORITY SYMPTOMS | 1 |
| POSSIBLE DECEASED PERSON OBVIOUS | 1 |
| DEATH | |
| BUILDING CHECK - OPEN DOOR/WINDOW | 1 |
| STRANDED MOTORIST | 1 |
| TRAFFIC STOP | 1 |
| DOMESTIC - VERBAL | 1 |
| SUSPICIOUS ACTIVITY - PERSON | 1 |
| PROPERTY DESTRUCTION - NOT IN PROGRESS | 1 |
| CIVIL ISSUE | 1 |
| SICK PERSON NOT ALERT | 1 |
| TRAFFIC CRASH - HIT & RUN | 1 |
| EXTRA PATROL | 1 |
| ASSIST OTHER AGENCY - DFS | 1 |
| VEHICLE FIRE - NEAR STRUCTURE | 1 |
| DRUG ACTIVITY | 1 |
| TRAUMATIC INJURIES NOT DANGEROUS BODY | 1 |
| AREA | |
| ASSAULT - NOT IN PROGRESS | 1 |
| CHECK WELL BEING - | 1 |
| ABDOMINAL PAIN/PROBLEMS | 1 |
| ALARM - FIRE | 1 |
| DISTURBANCE - NUISANCE | 1 |
| MISSING PERSON - JUVENILE | 1 |
| ASSIST OTHER AGENCY - LAW AGENCY | 1 |
| LIFT ASSIST NO REPORTED INJURIES | 1 |
| FALL POSSIBLY DANGEROUS BODY AREA | 1 |
| 911 HANG UP/OPEN LINE - ABANDON CALL | 1 |
| 911 HANG UP/OPEN LINE - | 1 |





Moniteau County Emergency Dispatch Monthly Report - Call Type Totals - Jamestown Police Department

| Call Type | Total |
|---------------------------------|-------|
| TRAFFIC STOP | 5 |
| ABANDONED VEHICLE | 1 |
| UNKNOWN PROBLEM | 1 |
| FOLLOW UP | 1 |
| ORDINANCE VIOLATION - FIREWORKS | 1 |

| al |
|----|
| |
| |
| |





Moniteau County Emergency Dispatch Monthly Report - Call Type Totals - California Fire Department

| Call Type | Total |
|--|-------|
| FALL POSSIBLY DANGEROUS BODY AREA | 4 |
| ALARM - MEDICAL | 3 |
| CHEST PAIN HEART ATTACK/ANGINA HISTORY | 3 |
| CHEST PAIN CLAMMY / COLD SWEATS | 2 |
| STRUCTURE FIRE - | 2 |
| BREATHING PROBLEMS CLAMMY OR COLD SWEATS | 2 |
| BREATHING PROBLEMS DIFFICULTY SPEAKING | 2 |
| ALARM - FIRE | 2 |
| STROKE NOT ALERT | 1 |
| LACERATION SERIOUS HEMORRHAGE | 1 |
| UNCONSCIOUS / FAINTING INEFFECTIVE | 1 |
| BREATHING | ı |
| BREATHING PROBLEMS ABNORMAL | 1 |
| BREATHING | ı |
| SEIZURES/CONVULSIONS CONTINUOUS OR | 1 |
| MULTIPLE SEIZURES | ı |
| ASSIST CITIZEN | 1 |
| TRAFFIC CRASH - INJURIES | 1 |
| CHEST PAIN NOT ALERT | 1 |
| CHECK WELL BEING - | 1 |
| EXPLOSION | 1 |
| LIFT ASSIST NO REPORTED INJURIES | 1 |
| BREATHING PROBLEMS | 1 |
| SICK PERSON NOT ALERT | 1 |
| VEHICLE FIRE - NEAR STRUCTURE | 1 |
| BREATHING PROBLEMS NOT ALERT | 1 |
| GAS ODOR/LEAK - | 1 |
| TRAFFIC CRASH - UNKNOWN INJURIES | 1 |
| GAS ODOR/LEAK - CARBON MONOXIDE | 1 |
| UNKNOWN PROBLEM | 1 |
| HEART PROBLEMS DIFFICULTY SPEAKING | 1 |
| HEMORRHAGE DANGEROUS HEMORRHAGE | 1 |
| FIRE INVESTIGATION | 1 |

| Call Type | Total |
|-----------|-------|
| | 7000 |
| | |
| | |
| | |
| | |
| | |
| | |
| | |
| | |
| | |
| | |
| | |
| | |
| | |
| | |
| | |
| | |
| | |
| | |
| | |
| | |





Monthly Report - Call Type Totals - California Rural Fire Protection District

| Call Type | Total |
|--|-------|
| UNCONSCIOUS / FAINTING CHANGING COLOR | 4 |
| STRUCTURE FIRE - | 3 |
| LIFT ASSIST NO REPORTED INJURIES | 1 |
| VEHICLE FIRE - | 1 |
| TRAFFIC CRASH - INJURIES | 1 |
| DIABETIC PROBLEMS UNCONSCIOUS | 1 |
| ALARM - MEDICAL | 1 |
| EXPLOSION | 1 |
| BREATHING PROBLEMS DIFFICULTY SPEAKING | 1 |
| NATURAL COVER FIRE - | 1 |
| FALL | 1 |
| BREATHING PROBLEMS ABNORMAL BREATHING | 1 |
| TRAFFIC CRASH - UNKNOWN INJURIES | 1 |
| FALL POSSIBLY DANGEROUS BODY AREA | 1 |
| VEHICLE FIRE - NEAR STRUCTURE | 1 |
| FIRE INVESTIGATION | 1 |
| HEMORRHAGE ABNORMAL BREATHING | 1 |

| Call Type | Total |
|-----------|-------|
| | |
| | |
| | |
| | |
| | |
| | |
| | |
| | |
| | |
| | |
| | |





Monthly Report - Call Type Totals - Jamestown Rural Fire Protection District

| Call Type | Total |
|-----------------------------------|-------|
| TRAFFIC CRASH - NO INJURIES | 1 |
| STRUCTURE FIRE - | 1 |
| EXPLOSION | 1 |
| FALL POSSIBLY DANGEROUS BODY AREA | 1 |
| TRAFFIC CRASH - INJURIES | 1 |
| FIRE INVESTIGATION | 1 |
| TRAFFIC CRASH - UNKNOWN INJURIES | 1 |
| SEIZURES/CONVULSIONS | 1 |
| SICK PERSON UNWELL/ILL | 1 |

| Call Type | Total |
|-----------|-------|
| | |
| | |
| | |
| | |
| | |
| | |





Moniteau County Emergency DispatchMonthly Report - Call Type Totals - Tipton Fire Department

| Call Type | Total |
|--------------------------------------|-------|
| STRUCTURE FIRE - | 4 |
| FALL POSSIBLY DANGEROUS BODY AREA | 3 |
| TRAFFIC CRASH - NO INJURIES | 3 |
| ALARM - FIRE | 2 |
| TRAFFIC CRASH - UNKNOWN INJURIES | 2 |
| FALL NOT DANGEROUS BODY AREA | 1 |
| SEIZURES/CONVULSIONS | 1 |
| POSSIBLE DECEASED PERSON OBVIOUS | 1 |
| DEATH | ı |
| CHEST PAIN CLAMMY / COLD SWEATS | 1 |
| SICK PERSON NOT ALERT | 1 |
| UNCONSCIOUS / FAINTING UNCONSCIOUS - | 1 |
| EFFECTIVE BREATHING | ı |
| CHECK WELL BEING - | 1 |
| ABDOMINAL PAIN/PROBLEMS | 1 |
| FIRE INVESTIGATION | 1 |
| VEHICLE FIRE - NEAR STRUCTURE | 1 |
| MEDICAL EMERGENCY | 1 |
| MUTUAL AID | 1 |

| C | Call Type | Total |
|---|-----------|-------|
| | | |
| | | |
| | | |
| | | |
| | | |
| | | |
| | | |
| | | |
| | | |
| | | |
| | | |
| | | |
| | | |
| | | |
| | | |
| | | |



Moniteau County Emergency Dispatch Monthly Report - Call Type Totals - Fortuna Fire District



| Call Type | Total |
|---------------------------------------|-------|
| STRUCTURE FIRE - | 4 |
| TRAFFIC CRASH - NO INJURIES | 3 |
| TRAFFIC CRASH - UNKNOWN INJURIES | 2 |
| MEDICAL EMERGENCY | 2 |
| ALARM - FIRE | 2 |
| FIRE INVESTIGATION | 1 |
| TRAFFIC CRASH - INJURIES | 1 |
| UNCONSCIOUS / FAINTING | 1 |
| ALARM - MEDICAL | 1 |
| FALL NOT DANGEROUS BODY AREA | 1 |
| VEHICLE FIRE - NEAR STRUCTURE | 1 |
| TRAUMATIC INJURIES SERIOUS HEMORRHAGE | 1 |
| BACK PAIN | 1 |
| MEDICAL EMERGENCY | 1 |
| SUICIDAL PERSON | 1 |
| ΜΙΙΤΙΙΔΙ ΔΙΟ | 1 |

| (| Call Type | Total |
|---|-----------|-------|
| | | |
| | | |
| | | |
| | | |
| | | |
| | | |
| | | |
| | | |
| | | |
| | | |
| | | |
| | | |
| | | |
| | | |





Moniteau County Emergency Dispatch Monthly Report - Call Type Totals - Moreau Fire Protection District

| Call Type | Total | Call Type |
|-------------------------------|-------|-----------|
| STROKE SUDDEN SPEECH PROBLEMS | 1 | |
| FALL LINKNOWN STATUS | 1 | |





Moniteau County Emergency Dispatch Monthly Report - Call Type Totals - Mid-MO Ambulance

| Call Type | Total |
|---|-------|
| FALL POSSIBLY DANGEROUS BODY AREA | 11 |
| MEDICAL EMERGENCY | 9 |
| LIFT ASSIST NO REPORTED INJURIES | 8 |
| ALARM - MEDICAL | 8 |
| EMRG PT TRX FACILITY/CLINIC | 8 |
| SUICIDAL PERSON | 6 |
| ABDOMINAL PAIN/PROBLEMS | 6 |
| STRUCTURE FIRE - | 5 |
| BREATHING PROBLEMS CLAMMY OR COLD SWEATS | 4 |
| TRAFFIC CRASH - INJURIES | 4 |
| BREATHING PROBLEMS DIFFICULTY SPEAKING | 4 |
| CHEST PAIN CLAMMY / COLD SWEATS | 4 |
| | |
| TRAFFIC CRASH - UNKNOWN INJURIES | 4 |
| CHECK WELL BEING - | 4 |
| BREATHING PROBLEMS ABNORMAL BREATHING | 4 |
| UNCONSCIOUS / FAINTING CHANGING COLOR | 4 |
| CHEST PAIN HEART ATTACK/ANGINA HISTORY | 3 |
| SICK PERSON UNWELL/ILL | 3 |
| SICK PERSON NOT ALERT | 3 |
| FALL NOT DANGEROUS BODY AREA | 3 |
| UNKNOWN PROBLEM | 3 |
| UNCONSCIOUS / FAINTING (NEAR) FAINTING EPISODE(S) | 2 |
| SUSPECTED COVID-19 CASE | 2 |
| STROKE NOT ALERT | 2 |
| EMRG PT TRX FACILITY/CLINIC POSSIBLE MI | 2 |
| TRAFFIC CRASH - NO INJURIES | 2 |
| HEART PROBLEMS CARDIAC HISTORY | 2 |
| STROKE ABNORMAL BREATHING | 2 |
| ALLERGIC REACTION/BITE/STING NO DIFF | |
| BRTHNG/SWLWNG | 2 |
| STROKE SUDDEN SPEECH PROBLEMS | 2 |
| SEIZURES/CONVULSIONS | 2 |
| ASSAULT - IN PROGRESS | 2 |
| SICK PERSON ABNORMAL BREATHING | 2 |
| ASSAULT - NOT IN PROGRESS | 2 |
| SICK PERSON GENERAL WEAKNESS | 2 |
| UNCONSCIOUS / FAINTING INEFFECTIVE BREATHING | 2 |
| SICK PERSON OTHER PAIN (NON-OMEGA-LEVEL) | 2 |
| SEIZURES/CONVULSIONS CONTINUOUS OR | |
| MULTIPLE SEIZURES | 2 |
| UNCONSCIOUS / FAINTING | 1 |

| OUEST BAIN BREATHING MCC | Total |
|--|-------|
| CHEST PAIN BREATHING NORMALLY | 1 |
| STROKE STROKE HISTORY | 1 |
| ALLERGIC REACTION/BITE/STING SPIDER BITE | 1 |
| HEART PROBLEMS DIFFICULTY SPEAKING | 1 |
| LOCK OUT | 1 |
| LACERATION SERIOUS HEMORRHAGE | 1 |
| BREATHING PROBLEMS NOT ALERT | 1 |
| CHEST PAIN | 1 |
| MUTUAL AID | 1 |
| TRAFFIC CRASH - HIT & RUN | 1 |
| POSSIBLE DECEASED PERSON OBVIOUS DEATH | 1 |
| TRAUMATIC INJURIES NOT DANGEROUS BODY AREA | 1 |
| PSYCHIATRIC NON-SUICIDAL AND ALERT | 1 |
| CHEST PAIN NOT ALERT | 1 |
| EMRG PT TRX FACILITY/CLINIC ABNORMAL | 1 |
| BREATHING | |
| BREATHING PROBLEMS | 1 |
| DIABETIC PROBLEMS NOT ALERT | 1 |
| ABDOMINAL PAIN/PROBLEMS FAINTING OR NEAR FAINTING | 1 |
| EMRG PT TRX FACILITY/CLINIC NOT ALERT (ACUTE CHANGE) | 1 |
| SUICIDAL PERSON | 1 |
| SICK PERSON BLOOD PRESSURE ABNORMALITY | 1 |
| FALL UNKNOWN STATUS | 1 |
| DIABETIC PROBLEMS UNCONSCIOUS | 1 |
| DISTURBANCE - PHYSICAL | 1 |
| SICK PERSON NO PRIORITY SYMPTOMS | 1 |
| HEAT EXPOSURE ALERT | 1 |
| CHECK WELL BEING - | 1 |
| TRAUMATIC INJURIES SERIOUS HEMORRHAGE | 1 |
| EXPLOSION | 1 |
| UNCONSCIOUS / FAINTING UNCONSCIOUS – EFFECTIVE BREATHING | 1 |
| ANIMAL BITES/ATTACKS | 1 |
| BACK PAIN | 1 |
| STANDBY | 1 |
| FALL | 1 |
| | 4 |
| HEMORRHAGE ABNORMAL BREATHING | 1 |





Monthly Report - EMS Status Zeros (No Ambulances Available)

| Day | Date | Start Time | End Time | Total Time |
|-----------|------------|------------|----------|------------|
| Saturday | 07/03/2021 | 22:10:43 | 22:21:41 | 0:10:58 |
| Saturday | 07/03/2021 | 22:24:37 | 22:34:11 | 0:09:34 |
| Saturday | 07/03/2021 | 23:16:28 | 23:27:40 | 0:11:12 |
| Tuesday | 07/06/2021 | 12:32:13 | 12:51:51 | 0:19:38 |
| Friday | 07/09/2021 | 15:32:02 | 15:49:23 | 0:17:21 |
| Monday | 07/12/2021 | 20:08:30 | 20:27:23 | 0:18:53 |
| Tuesday | 07/13/2021 | 13:24:09 | 14:20:58 | 0:56:49 |
| Friday | 07/16/2021 | 23:32:03 | 0:01:13 | 0:29:10 |
| Saturday | 07/17/2021 | 00:04:39 | 00:38:42 | 0:34:03 |
| Wednesday | 07/21/2021 | 10:21:43 | 10:32:36 | 0:10:53 |
| Wednesday | 07/21/2021 | 11:19:51 | 11:49:23 | 0:29:32 |
| Friday | 07/23/2021 | 16:29:12 | 17:37:41 | 1:08:29 |
| Saturday | 07/24/2021 | 20:16:10 | 20:18:35 | 0:02:25 |
| Sunday | 07/25/2021 | 20:39:54 | 20:57:40 | 0:17:46 |
| Friday | 07/30/2021 | 21:39:57 | 21:51:19 | 0:11:22 |
| Total | 15 | | | 5:48:05 |

| Month | Total Occurences | Total Time |
|--------------|-------------------------|------------|
| January | | |
| February | | |
| March | | |
| April | | |
| May | | |
| June | 12 | 4:54:10 |
| July | 15 | 5:48:05 |
| August | | |
| September | | |
| October | | |
| November | | |
| December | | |
| Yearly Total | 27 | 10:42:15 |

