# Moniteau County Emergency Dispatch Monthly Report



June, 2021







| Personnel         | Current Staffing | Positions Available | Vacancies |
|-------------------|------------------|---------------------|-----------|
| Full Time         | 12               |                     |           |
| Telecommunicators | 9                | 9                   | 0         |
| Administration    | 3                | 3                   | 0         |
| Part Time         | 3                |                     |           |
| Telecommunicators | 1                | 1                   | 0         |
| Sign Installers   | 2                | 2                   | 0         |
|                   |                  |                     |           |

| Training                        | Date    | Attendance | Hours | Type       |
|---------------------------------|---------|------------|-------|------------|
| Distractions in the Comm Center | Jun, 08 | 8          | 1     | In Service |
| Attempted Kidnapping / Homicide | June    | 8          | 1     | Online     |

## **Projects**

| •                                |             |                                      |
|----------------------------------|-------------|--------------------------------------|
| 911 Overflow Misrouting          | Complete    | >5 911 lines routing to jail         |
| 911 Misroute - Wayne Ave         | Complete    | Routing to Callaway                  |
| Issues with Recorder Timing      | Complete    | Patch from Eventide                  |
| Console 2 monitors/ cables       | Complete    |                                      |
| Office Phone Voicemail indicator | In Progress |                                      |
| Greenwood Drive                  | In Progress | Petitition given to Commissoner 2/11 |
| Training Manual Overhaul         | In Progress |                                      |
| Protocol updates                 | In Progress |                                      |
| Base Station Replacement Plan    | In Progress | CMD1 - Included in 2021 Budget       |
| Addressing Policies              | Pending     |                                      |
| Console Status Lights            | Pending     |                                      |
| NAWAS Phone                      | Pending     | CMD1                                 |
| Highpoint Repeater               | Pending     | Site Coverage Mapping - CMD1         |
| Duplicate Intersections          | Pending     |                                      |
| Data Room                        | Pending     |                                      |
| Board Training                   | Pending     |                                      |
| ACE Application                  | Pending     |                                      |

| Budget Snapshot     | Current Month | Year to Date |
|---------------------|---------------|--------------|
| Budget              | \$69,583.33   | \$417,499.98 |
| Actual Revenue      | \$110,253.77  | \$512,572.56 |
| Actual Expenditures | \$101,351.26  | \$394,627.35 |
| Variance            | \$8,902.51    | \$117,945.21 |

## Month at-a-glance

| 1,466 | Calls for Service Created (CAD)  |   |
|-------|----------------------------------|---|
| 141   | High Priority Calls              | Average time to Dispatch HP CFS 01min 37sec |
| 380   | 911 Answered                     | 911 Average Ring Time <b>4.15sec</b>        |
| 53    | 911 Abandoned                    | Quality Assurance Evaluations 168           |
| 0     | 911 Text Sessions                | Average Monthly QA Score 96.66%             |
| 2,013 | Admin/ Business calls - Inbound  | Warrants Entered 19                         |
| 949   | Admin/ Business calls - Outbound | New Addresses Assigned 3                    |



## Moniteau County Emergency Dispatch Monthly Report - Activity

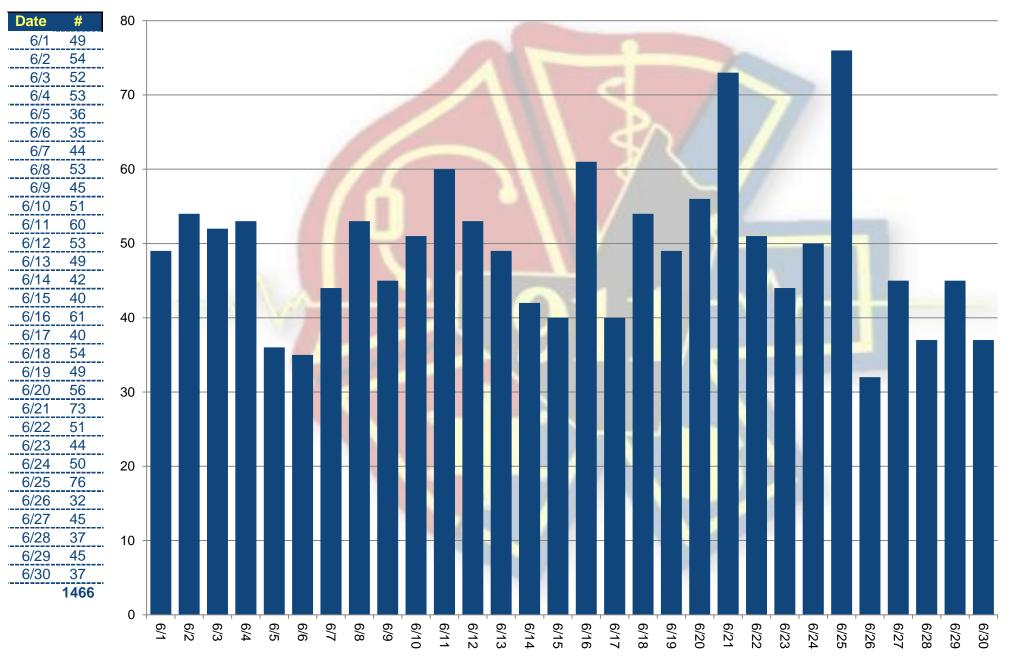


| Date                     | Activity   |
|--------------------------|--|
| Wednesday, June 02, 2021 | Recorder Demo                                    |
| Thursday, June 03, 2021  | Pictometry Presentation - California City Hall   |
| Thursday, June 03, 2021  | EMD Conf Call                                    |
| Thursday, June 03, 2021  | Monthly OWS Test                                 |
| Tuesday, June 08, 2021   | In Service Training / Staff Meeting              |
| Thursday, June 10, 2021  | Meeting with County Commission                   |
| Thursday, June 10, 2021  | MCED Board of Directors Meeting                  |
| Friday, June 11, 2021    | Recorder Webinar                                 |
| Sunday, June 13, 2021    | Dispatch Coverage                                |
| Tuesday, June 22, 2021   | Region F 911 Directors Meeting - Montgomery City |
| Tuesday, June 22, 2021   | Scene Response                                   |
| Wednesday, June 23, 2021 | Scene Response                                   |
| Thursday, June 24, 2021  | EMD Conf Call                                    |
| Friday, June 25, 2021    | Employee Interviews                              |
| Sunday, June 27, 2021    | Dispatch Coverage                                |
| Tuesday, June 29, 2021   | Employee Interviews                              |
| Wednesday, June 30, 2021 | Employee Interviews                              |





Monthly Report - Daily CAD Events



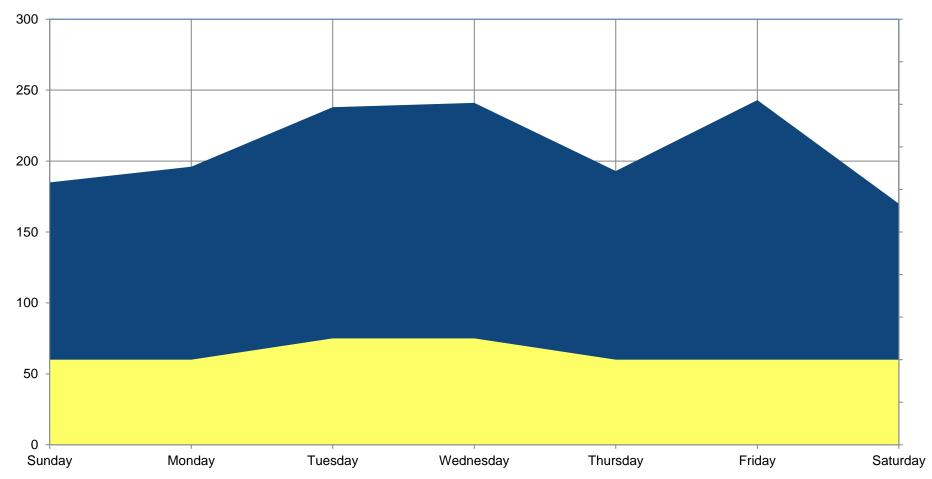




Monthly Report - Daily CAD Events

| Totals by Day |       |  |  |  |  |  |  |  |
|---------------|-------|--|--|--|--|--|--|--|
| Day           | Total |  |  |  |  |  |  |  |
| Sunday        | 185   |  |  |  |  |  |  |  |
| Monday        | 196   |  |  |  |  |  |  |  |
| Tuesday       | 238   |  |  |  |  |  |  |  |
| Wednesd       | 241   |  |  |  |  |  |  |  |
| Thursday      | 193   |  |  |  |  |  |  |  |
| Friday        | 243   |  |  |  |  |  |  |  |
| Saturday      | 170   |  |  |  |  |  |  |  |
| Total         | 1466  |  |  |  |  |  |  |  |

| Total Days |       |  |  |  |  |  |
|------------|-------|--|--|--|--|--|
| Day        | Total |  |  |  |  |  |
| Sunday     | 4     |  |  |  |  |  |
| Monday     | 4     |  |  |  |  |  |
| Tuesday    | 5     |  |  |  |  |  |
| Wednesday  | 5     |  |  |  |  |  |
| Thursday   | 4     |  |  |  |  |  |
| Friday     | 4     |  |  |  |  |  |
| Saturday   | 4     |  |  |  |  |  |
| Total Days | 30    |  |  |  |  |  |

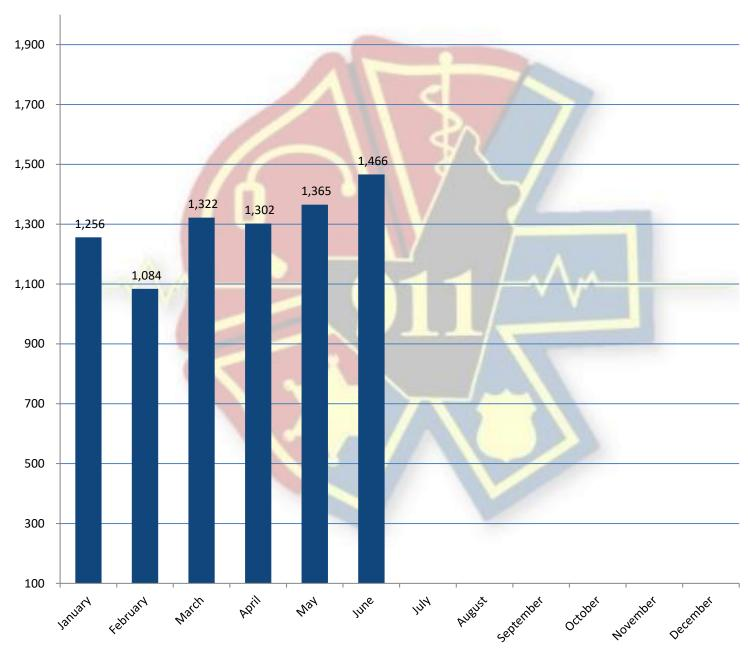






Monthly Report - CAD Events

|                    | Current<br>Year | Previous<br>Year |
|--------------------|-----------------|------------------|
| January            | 1,256           | 1,569            |
| February           | 1,084           | 1,618            |
| March              | 1,322           | 1,547            |
| April              | 1,302           | 1,102            |
| May                | 1,365           | 1,481            |
| June               | 1,466           | 1,601            |
| July               |                 | 1,619            |
| August             |                 | 1,647            |
| September          |                 | 1,591            |
| October            |                 | 1,539            |
| November           |                 | 1,329            |
| December           |                 | 1,462            |
| Year to Date Total | 7,795           | 18,105           |







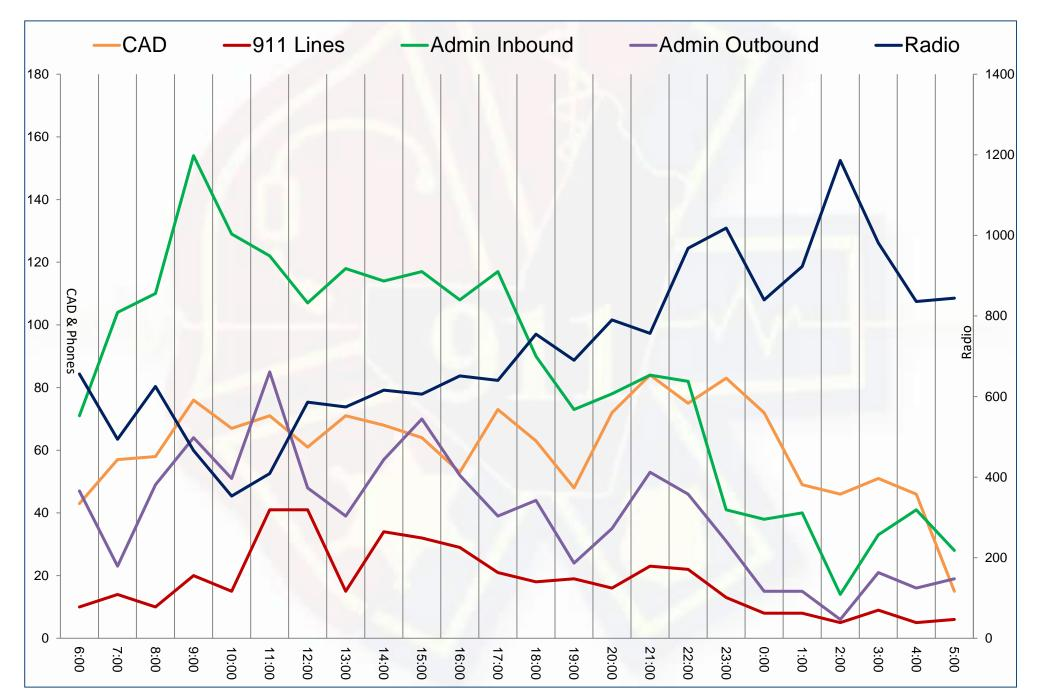
Monthly Report - Hourly Events

| Ti       | me       | CAD  | 911 Lines | Admin Inbound | Admin Outbound | Radio |
|----------|----------|------|-----------|---------------|----------------|-------|
| 6:00:00  | 06:59:59 | 43   | 10        | 71            | 47             | 656   |
| 7:00:00  | 07:59:59 | 57   | 14        | 104           | 23             | 494   |
| 8:00:00  | 08:59:59 | 58   | 10        | 110           | 49             | 625   |
| 9:00:00  | 09:59:59 | 76   | 20        | 154           | 64             | 466   |
| 10:00:00 | 10:59:59 | 67   | 15        | 129           | 51             | 353   |
| 11:00:00 | 11:59:59 | 71   | 41        | 122           | 85             | 409   |
| 12:00:00 | 12:59:59 | 61   | 41        | 107           | 48             | 586   |
| 13:00:00 | 13:59:59 | 71   | 15        | 118           | 39             | 574   |
| 14:00:00 | 14:59:59 | 68   | 34        | 114           | 57             | 616   |
| 15:00:00 | 15:59:59 | 64   | 32        | 117           | 70             | 606   |
| 16:00:00 | 16:59:59 | 53   | 29        | 108           | 52             | 651   |
| 17:00:00 | 17:59:59 | 73   | 21        | 117           | 39             | 640   |
| 18:00:00 | 18:59:59 | 63   | 18        | 90            | 44             | 755   |
| 19:00:00 | 19:59:59 | 48   | 19        | 73            | 24             | 690   |
| 20:00:00 | 20:59:59 | 72   | 16        | 78            | 35             | 790   |
| 21:00:00 | 21:59:59 | 84   | 23        | 84            | 53             | 757   |
| 22:00:00 | 22:59:59 | 75   | 22        | 82            | 46             | 968   |
| 23:00:00 | 23:59:59 | 83   | 13        | 41            | 31             | 1018  |
| 0:00:00  | 00:59:59 | 72   | 8         | 38            | 15             | 840   |
| 1:00:00  | 01:59:59 | 49   | 8         | 40            | 15             | 923   |
| 2:00:00  | 02:59:59 | 46   | 5         | 14            | 6              | 1186  |
| 3:00:00  | 03:59:59 | 51   | 9         | 33            | 21             | 981   |
| 4:00:00  | 04:59:59 | 46   | 5         | 41            | 16             | 836   |
| 5:00:00  | 05:59:59 | 15   | 6         | 28            | 19             | 844   |
|          | TOTAL    | 1466 | 434       | 2013          | 949            | 17264 |



Monthly Report - Hourly Events









Monthly Report - 911 Ring Time

| Time                | 1-5 Seconds | 6-10 Seconds | > 10 Seconds | # 911 Calls |
|---------------------|-------------|--------------|--------------|-------------|
| 6:00:00 - 06:59:59  | 7           | 2            | 1            | 10          |
| 7:00:00 - 07:59:59  | 12          | 2            |              | 14          |
| 8:00:00 - 08:59:59  | 7           | 3            |              | 10          |
| 9:00:00 - 09:59:59  | 18          | 2            |              | 20          |
| 10:00:00 - 10:59:59 | 12          | 3            |              | 15          |
| 11:00:00 - 11:59:59 | 40          | 1            |              | 41          |
| 12:00:00 - 12:59:59 | 36          | 3            | 2            | 41          |
| 13:00:00 - 13:59:59 | 14          | 1            |              | 15          |
| 14:00:00 - 14:59:59 | 30          | 4            |              | 34          |
| 15:00:00 - 15:59:59 | 29          | 3            |              | 32          |
| 16:00:00 - 16:59:59 | 25          | 4            |              | 29          |
| 17:00:00 - 17:59:59 | 17          | 4            |              | 21          |
| 18:00:00 - 18:59:59 | 16          | 2            |              | 18          |
| 19:00:00 - 19:59:59 | 14          | 5            |              | 19          |
| 20:00:00 - 20:59:59 | 15          | 1            |              | 16          |
| 21:00:00 - 21:59:59 | 17          | 4            | 2            | 23          |
| 22:00:00 - 22:59:59 | 16          | 5            | 1            | 22          |
| 23:00:00 - 23:59:59 | 11          | 2            |              | 13          |
| 0:00:00 - 00:59:59  | 7           | 1            |              | 8           |
| 1:00:00 - 01:59:59  | 6           | 2            |              | 8           |
| 2:00:00 - 02:59:59  | 5           |              |              | 5           |
| 3:00:00 - 03:59:59  | 8           | 1            |              | 9           |
| 4:00:00 - 04:59:59  | 5           |              |              | 5           |
| 5:00:00 - 05:59:59  | 4           | 2            |              | 6           |
| TOTAL               |             | 57           | 6            | 434         |
| Overall %           | 85.48%      | 13.13%       | 1.38%        |             |

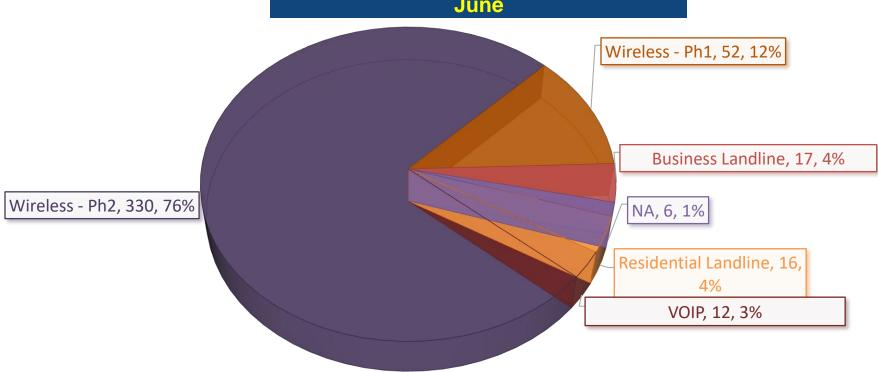
This report is measured from the time the 911 call is received at the Moniteau County Emergency Dispatch Center from the time the call is answered by a telecommunicator. The caller experiences on average, an additional 2 seconds known as "set-up" time which is the period the call is received at the carrier facility and is routed to the appropriate 911 PSAP.





Monthly Report - 911 Class of Service

|                      | Vanuary | Reb <sub>ruary</sub> | Warch   | Aprij . | May  | June    | YIN . | August | Septenber | October | November 1 | December . |
|----------------------|---------|----------------------|---------|---------|--|---------|-------|--------|-----------|---------|------------|------------|
| Business Landline    | 28 8%   | 13 4%                | 17 4%   | 12 3%   | 13 3%  | 17 4%   |       |        |           |         |            |            |
| NA                   | 4 1%    | 0 0%                 | 0 0%    | 1 0%    | 0 0%   | 6 1%    |       |        |           |         |            |            |
| Residential Landline | 29 8%   | 16 5%                | 21 5%   | 25 6%   | 20 5%  | 16 4%   |       |        |           |         |            |            |
| VOIP                 | 23 7%   | 19 5%                | 22 5%   | 20 5%   | 23 6%  | 12 3%   |       |        |           |         |            |            |
| Wireless - Ph2       | 233 66% | 192 55%              | 236 55% | 203 52% | 298 78%  | 330 76% |       |        |           |         |            |            |
| Wireless - Ph1       | 34 10%  | 29 8%                | 133 31% | 126 33% | 30 8%  | 52 12%  |       |        |           |         |            |            |
| TOTAL                | 351     | 269                  | 429     | 387     | 384  | 433     | 0     | 0      | 0         | 0       | 0          | 0          |
| Abandoned 911 Calls  | 37      | 26                   |         | 45      | 44   | 53      |       |        |           |         |            |            |
| 911 Text Sessions    | 0       | 0                    |         | 3       | 1  | 0       |       |        |           |         |            |            |
|                      |         |                      |         |         | The state of the s | no      |       |        |           |         |            |            |

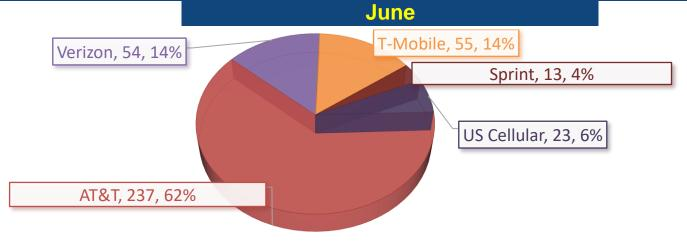






Monthly Report - Cellular 911 Calls

|                                 | Vanuary       | Kebruary .     | March         | Porij         | May       | June          | YAN TANK   | August       | September    | October       | November .   | O <sub>ecenber</sub> |
|---------------------------------|---------------|----------------|---------------|---------------|-----------|---------------|------------|--------------|--------------|---------------|--------------|----------------------|
| AT&T                            |               |                |               | 197 60%       | 221 67%   | 237 62%       |            |              |              |               |              |                      |
| Verizon                         |               |                |               | <b>74</b> 22% | 27 8%     | 54 14%        |            |              |              |               |              |                      |
| T-Mobile                        |               |                |               | 30 9%         | 45 14%    | <b>55</b> 14% |            |              |              |               |              |                      |
| Sprint                          |               |                |               | 10 3%         | 14 4%     | 13 3%         |            |              |              |               |              |                      |
| US Cellular                     |               |                |               | 18 5%         | 22 7%     | 23 6%         |            |              |              |               |              |                      |
| TOTAL                           | 0             | 0              | 0             | 329           | 329       | 382           | 0          | 0            | 0            | 0             | 0            | 0                    |
| Of the above Total Cellular 911 | Calls this ta | ble represen   | ts the amou   | nt which are  | Abandoned | / Hang-up C   | alls       |              |              |               |              |                      |
| AT&T                            |               |                |               | 24            | 26        | 28            |            |              |              |               |              |                      |
| Verizon                         |               |                |               | 9             | 4         | 8             |            |              |              |               |              |                      |
| T-Mobile                        |               |                |               | 1             | 5         | 6             |            |              |              |               |              |                      |
| Sprint                          |               |                |               |               | 1         | 1             |            |              |              |               |              |                      |
| US Cellular                     |               |                |               | 4             | 5         | 4             |            |              |              |               |              |                      |
| TOTAL                           | 0             | 0              | 0             | 38            | 41        | 47            | 0          | 0            | 0            | 0             | 0            | 0                    |
| Of the above Cellular 911 Aban  | doned / Han   | g-up Calls, tl | his table rep |               |           |               | m Disconne | cted Phone ( | no active ce | llular plan / | no SIM card) |                      |
| AT&T                            |               |                |               | 2             | 2         | 2             |            |              |              |               |              |                      |
| Verizon                         |               |                |               |               |           | 1             |            |              |              |               |              |                      |
| T-Mobile                        |               |                |               |               |           | 2             |            |              |              |               |              |                      |
| Sprint                          |               |                |               |               |           |               |            |              |              |               |              |                      |
| US Cellular                     |               |                |               | 2             |           |               |            |              |              |               |              |                      |
| TOTAL                           | 0             | 0              | 0             | 4             | 2         | 5             | 0          | 0            | 0            | 0             | 0            | 0                    |







Monthly Report - 911 Hang-Up Calls

| Vant                              | Tebra Pebra | ilary Me | ren | Orij | May | une | IN AUG | Nust Septem | och Och | Nover Ober | nber Decem | ber |
|-----------------------------------|-------------|----------|-----|------|-----|-----|--------|-------------|---------|------------|------------|-----|
| SOUNDS OF DISTRESS                |             | 1        | 1   |      | 1   |     |        |             |         |            |            |     |
| Requiring Response to investigate | 8           | 8        | 6   | 10   | 7   | 12  |        |             |         |            |            |     |
| Resolved by Dispatch              | 96          | 61       | 81  | 102  | 110 | 117 |        |             |         |            |            |     |
| TOTAL                             | 104         | 70       | 88  | 112  | 118 | 129 |        |             |         |            |            |     |

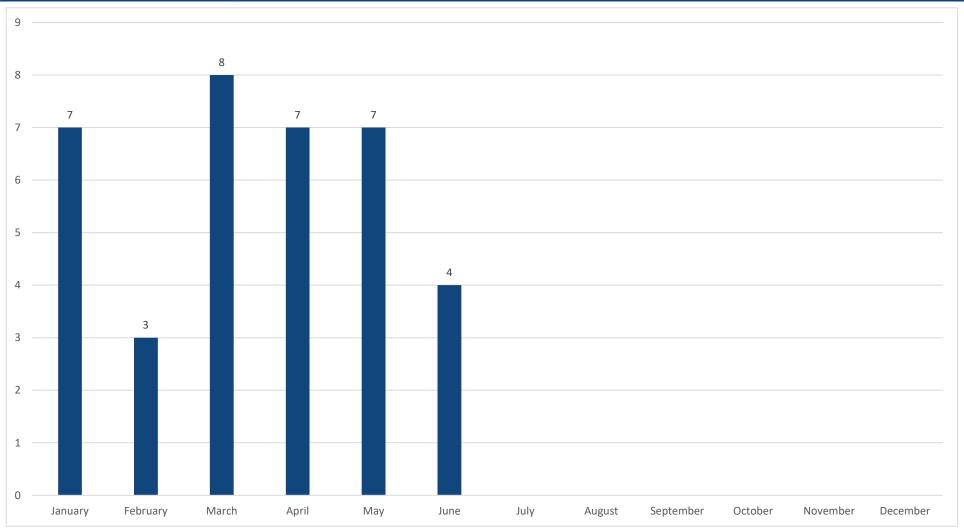






Monthly Report - Addressing

| Vant                   | rebrien. | ian Me | rch | Porij | May | line | IN AUG | Nust Septem | Ober Octo | Noven<br>Ober | Decen. | Be <sub>r</sub> |
|------------------------|----------|--------|-----|-------|-----|------|--------|-------------|-----------|---------------|--------|-----------------|
| New Addresses Assigned | 7        | 3      | 8   | 7     | 7   | 4    |        |             |           |               |        |                 |
| Previous Year          | 6        | 8      | 3   | 9     | 5   | 3    | 9      | 1           | 8         | 7             | 4      | 6               |

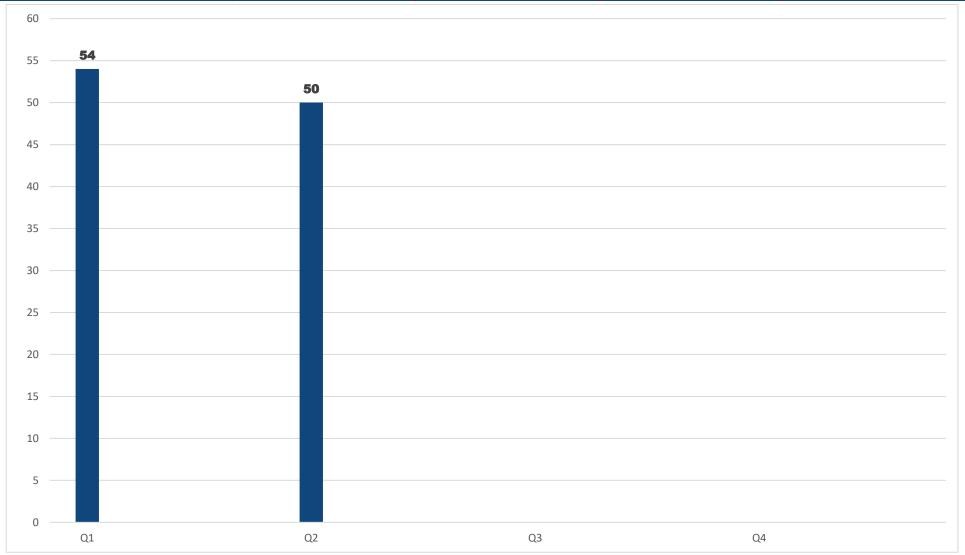


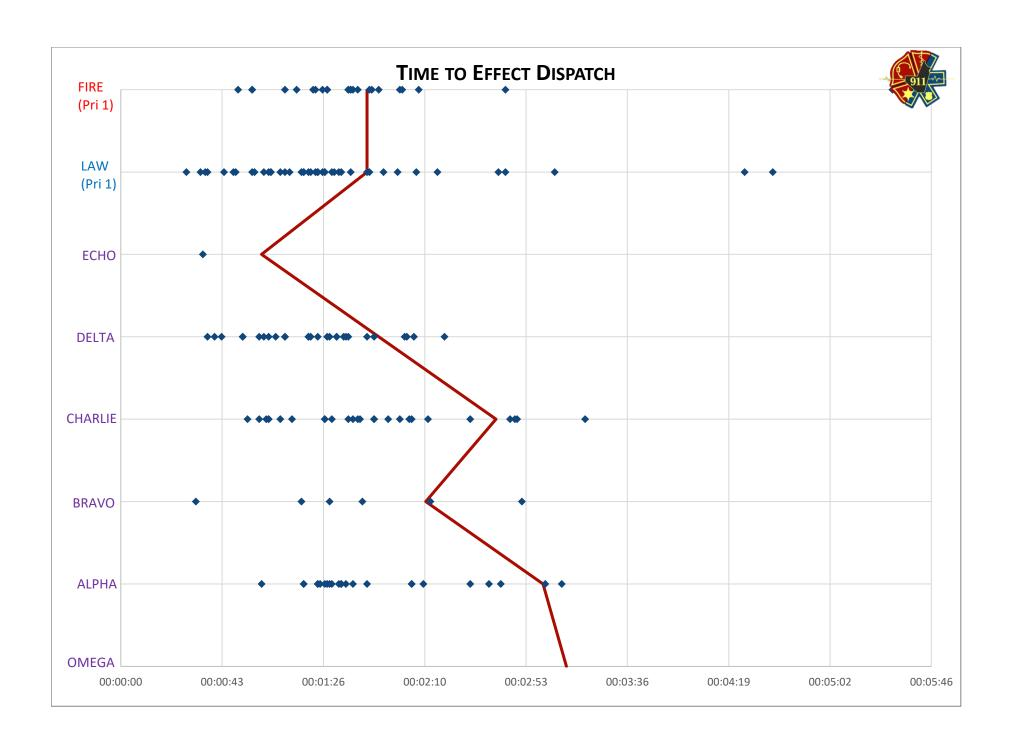




Monthly Report - Replaced Missing Road Signs

|                     | 9  | 8  | <b>Q</b> ₃ | Q <sub>A</sub> |
|---------------------|----|----|------------|----------------|
| Road Signs Replaced | 54 | 50 |            |                |
| Previous Year       | -  | -  | 66         | 63             |









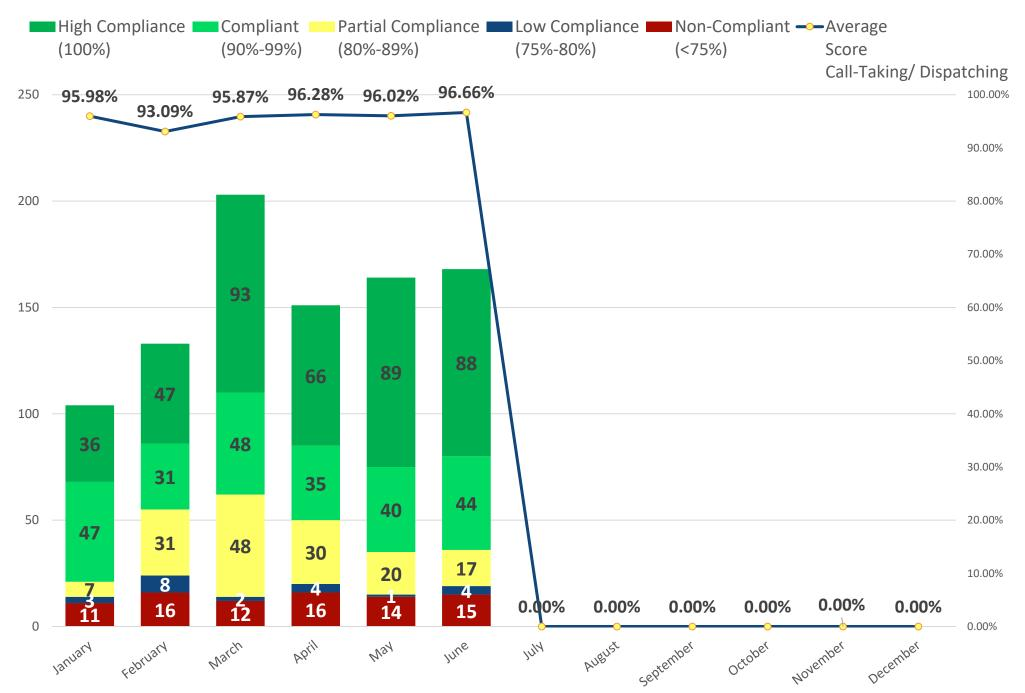
Monthly Report - Quality Assurance

|  | January   | February         | March     | April      | May              | June             | VIIIL   | August  | September | October | November | December |
|--|-----------|------------------|-----------|------------|------------------|------------------|---------|---------|-----------|---------|----------|----------|
| Average<br>Score<br>Call-Taking/ Dispatching | 95.98%    | 93.09%           | 95.87%    | 96.28%     | 96.02%           | 96.66%           | 0.00%   | 0.00%   | 0.00%     | 0.00%   | 0.00%    | 0.00%    |
| High Compliance<br>(100%)                    | <b>36</b> | <b>47</b><br>35% | <b>93</b> | 66<br>44%  | <b>89</b><br>54% | <b>88</b><br>52% | 0%      | 0%      | 0%        | 0%      | 0%       | 0%       |
| Compliant<br>(90%-99%)                       | <b>47</b> | 31<br>23%        | <b>48</b> | <b>35</b>  | 40               | <b>44</b><br>26% | 0%      | 0%      | 0%        | 0%      | 0%       | 0%       |
| Partial Compliance<br>(80%-89%)              |           | 31               | 48        | 30         | <b>20</b>        | <b>17</b>        | 0%      | 0%      | 0%        | 0%      | 0%       | 0%       |
| Low Compliance<br>(75%-80%)                  | 3         | 8                | 2         | 4          | 1                | 4                |         |         |           |         |          |          |
| Non-Compliant<br>(<75%)                      |           | 16               | 1%<br>12  | 3%<br>16   | 1%<br>14         | 15               | 0%      | 0%      | 0%        | 0%      | 0%       | 0%       |
| Total Assessments                            |           | 12%<br>133       | 6%<br>203 | 11%<br>151 | 9%<br>164        | 9%<br>168        | 0%<br>O | 0%<br>0 | 0%<br>O   | 0%<br>O | 0%<br>O  | 0%<br>0  |
| Call Taking                                  | 92.77%    | 90.56%           | 95.19%    | 95.63%     | 94.86%           | 95.26%           |         |         |           |         |          |          |
| LAW  | 20        | 26               | 36        | 24         | 32               | 45<br>-          |         |         |           |         |          |          |
| FIRE EMS                                     | 8<br>41   | 14<br>49         | 18<br>59  | 9<br>65    | 14<br>74         | 7<br>70          |         |         |           |         |          |          |
| Dispatching                                  | 99.19%    | 95.62%           | 96.55%    | 96.93%     | 97.18%           | 98.06%           |         |         |           |         |          |          |
| LAW  | 15        | 17               | 21        | 8          | 24               | 36               |         |         |           |         |          |          |
| FIRE / EMS                                   | 20        | 14               | 68        | 45         | 20               | 10               |         |         |           |         |          |          |
| Warrant                                      | 99.76%    | 99.68%           | 99.67%    | 99.69%     | 99.54%           | 99.58%           |         |         |           |         |          |          |
| Entry *Not included in above table*          | 38        | 19               | 36        | 32         | 24               | 19               |         |         |           |         |          |          |





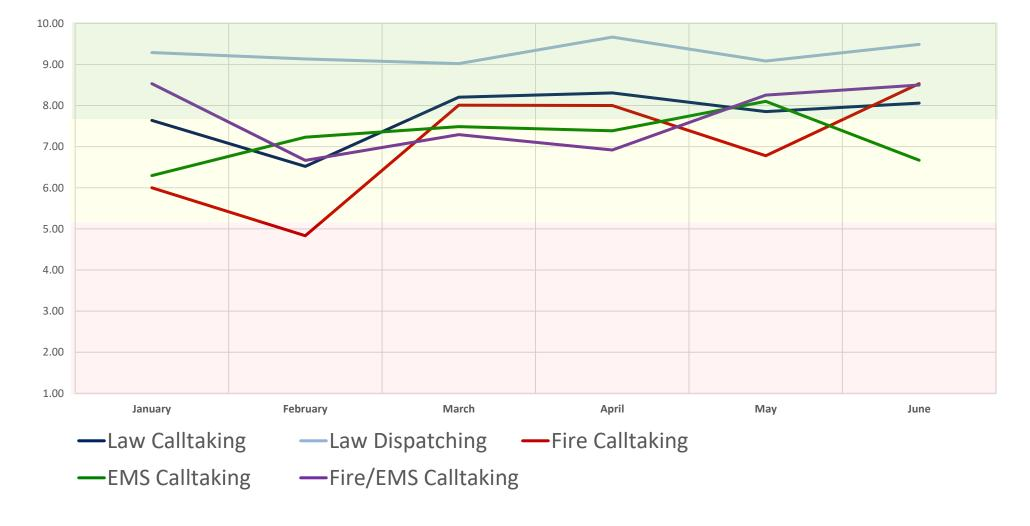
Monthly Report - Quality Assurance



| Non-Compliant<br>(<75%) |         |   |         |          |             | w Compliaı<br>(75%-79%) |      |      | ial Compli<br><mark>(80%-89%</mark> |        |       | Comp<br>(90%- |         | Higl | n Com<br>(100 | npliance<br>0%) |
|-------------------------|---------|---|---------|----------|-------------|-------------------------|------|------|-------------------------------------|--------|-------|---------------|---------|------|---------------|-----------------|
| 1                       | 2       | 3 | 4       | 5.1      | 5.2         | 6                       | 6.4  | 6.5  | 7                                   | 7.69   | 7.7   | 8             | 8.4     | 8.5  | 9             | 10              |
|                         |         |   | January | February | March       | April                   | May  | June | July                                | August | Septe | mber          | October | Nove | mber          | December        |
| Law Call                | taking  |   | 7.64    | 6.52     | 8.20        | 8.31                    | 7.85 | 8.06 |                                     |        |       |               |         |      |               |                 |
| Law Disp                | atching | ; | 9.29    | 9.13     | 9.02        | 9.67                    | 9.08 | 9.49 |                                     |        |       |               |         |      |               |                 |
| Fire Call               | taking  |   | 6.00    | /1 93    | <b>Ω</b> 01 | 8 00                    | 6.78 | Q 52 |                                     |        |       |               |         |      |               |                 |

**EMS Calltaking** Fire/EMS Calltaking

| Januar y | rebiualy | IVIAI CII | April | iviay | Julie | July | August | September | Octobei | November | December |
|----------|----------|-----------|-------|-------|-------|------|--------|-----------|---------|----------|----------|
| 7.64     | 6.52     | 8.20      | 8.31  | 7.85  | 8.06  |      |        |           |         |          |          |
| 9.29     | 9.13     | 9.02      | 9.67  | 9.08  | 9.49  |      |        |           |         |          |          |
| 6.00     | 4.83     | 8.01      | 8.00  | 6.78  | 8.53  |      |        |           |         |          |          |
| 6.30     | 7.23     | 7.49      | 7.39  | 8.10  | 6.67  |      |        |           |         |          |          |
| 8.53     | 6.67     | 7.29      | 6.92  | 8.25  | 8.50  |      |        |           |         |          |          |

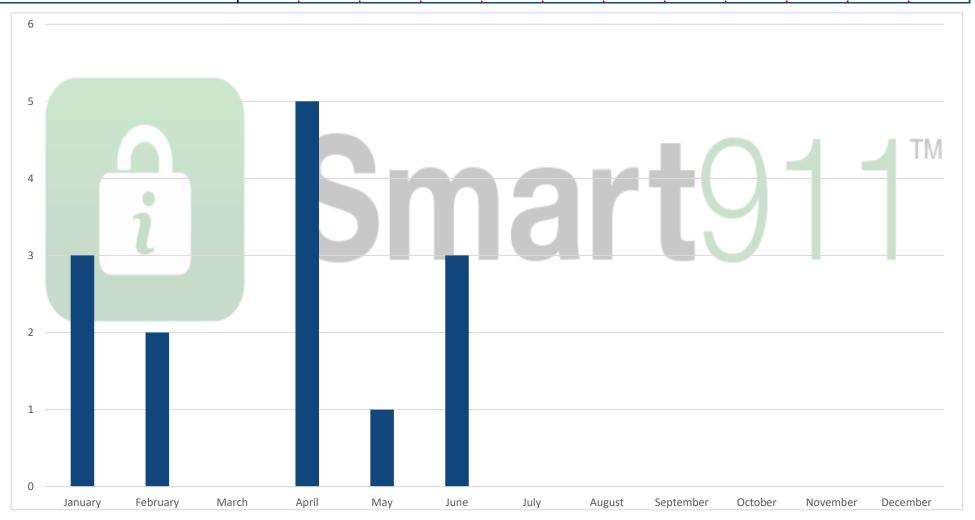






Monthly Report - Smart911 Profiles Created

| Vant                                      | Tebras Pebra | ilary Me | rch | lorii . | May | une | IN AUG | Septen. | ber Octo | Noven. | Decent Decent | Ober . |
|---|--------------|----------|-----|---------|-----|-----|--------|---------|----------|--------|---------------|--------|
| Moniteau County Smart911 Profiles Created | 3            | 2        | 0   | 5       | 1   | 3   |        |         |          |        |               |        |
| Previous Year                             | 5            | 6        | 16  | 2       | 5   | 1   | 8      | 1       | 3        | 4      | 1             | 1      |

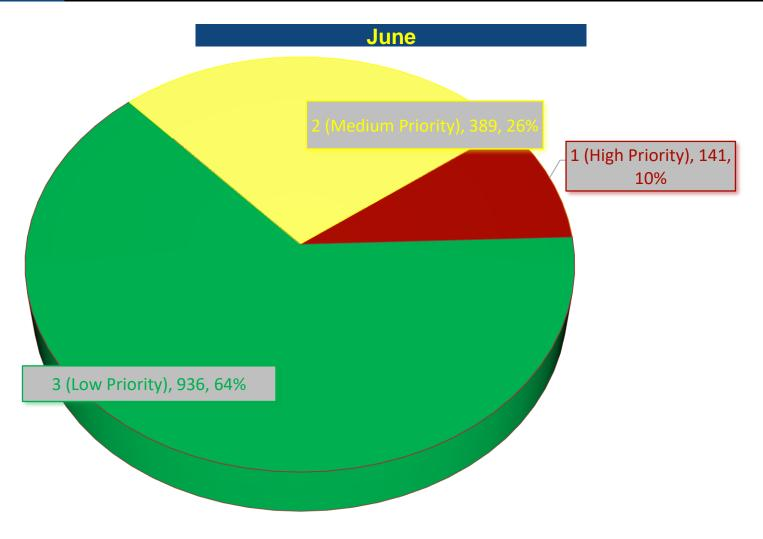






Monthly Report - Calls for Service Priority

| Yan                 | uary rebi | uary M | arch | 8brij | May | June | July Aug | Septer Oust | Mer Oct | Nover Ober | Noer Decem | Mbe. |
|---------------------|-----------|--------|------|-------|-----|------|----------|-------------|---------|------------|------------|------|
| 3 (Low Priority)    | 723       | 712    | 802  | 827   | 833 | 936  |          |             |         |            |            |      |
| 2 (Medium Priority) | 436       | 260    | 375  | 353   | 386 | 389  |          |             |         |            |            |      |
| 1 (High Priority)   | 97        | 112    | 145  | 122   | 146 | 141  |          |             |         |            |            |      |

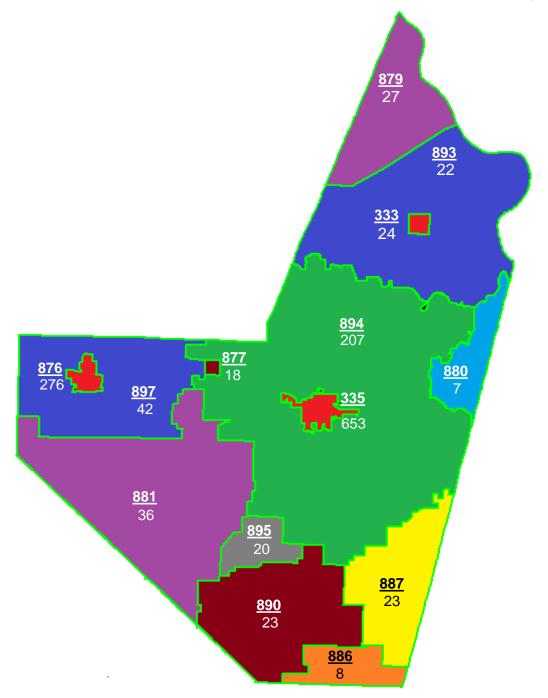






Monthly Report - Calls for Service by Emergency Service Zone

| Emergency Service<br>Zone # | Total Calls for Service |
|-----------------------------|-------------------------|
| 333                         | 24                      |
| 335                         | 653                     |
| 876                         | 276                     |
| 877                         | 18                      |
| 879                         | 27                      |
| 880                         | 7                       |
| 881                         | 36                      |
| 886                         | 8                       |
| 887                         | 23                      |
| 890                         | 23                      |
| 893                         | 22                      |
| 894                         | 207                     |
| 895                         | 20                      |
| 897                         | 42                      |
| Address Overrides           | 80                      |
| Total Calls for Service     | 1466                    |







Monthly Report - Dispositions

| \ \ \ \ \ \ \ \ \ \ \ \ \ \ \ \ \ \ \ |                   |                 |           |              |                |      |          |             |                |           |       |  |                          |                  |           |          |           |         |       |     |
|---------------------------------------|-------------------|-----------------|-----------|--------------|----------------|------|----------|-------------|----------------|-----------|-------|--|--------------------------|------------------|-----------|----------|-----------|---------|-------|-----|
| AUILDING SECURE ASSIST OF AUTO        | DECENSIA REPORTED | SASEDI NO CHANG | TRANSPORT | DOCUMEREGARD | EMS TENT SERVI | FIRE | MITGATED | HANDLESOLVE | TAMOLEO OSPATO | BY OFFICE | BRITA | To Constitute of the Constitut | DEFERRED PATIE. PORESPOR | TO NO INT REFUSE | THER NOED | SUMMETAR | MONS ISSE | UNFOUND | MARAM |     |
| Moniteau County Sheriffs Office       |                   | 52              | 1         | 2            | 12             | 31   |          | 2           |                | 6         | 214   | 24   | 69                       |                  |           |          | 32        | 17      | 20    | 147 |
| California Police Department          |                   | 28              | 204       |              | 2              |      |          |             |                | 1         | 160   | 20   | 8                        |                  |           |          | 32        | 9       | 13    | 42  |
| Tipton Police Department              |                   | 24              | 21        |              | 2              |      |          | 2           |                | 1         | 118   | 8  | 10                       |                  |           |          | 17        | 6       | 7     | 10  |
| Jamestown Police Dept                 |                   | 1               |           |              |                |      |          |             |                |           |       |  |                          |                  |           |          |           | 2       |       | 10  |
| California City Fire Department       |                   | 1               |           |              | 4              |      |          | 3           | 17             |           |       | 1  |                          |                  |           |          |           |         |       |     |
| Tipton Fire Department                |                   |                 |           | 1            | 5              |      |          | 1           | 14             |           |       |  |                          | 4                |           |          |           |         | 1     |     |
| California Rural FPD                  |                   | 1               |           |              | 5              |      |          |             | 7              |           |       | 1  |                          |                  |           |          |           |         |       |     |
| Jamestown Rural FPD                   |                   | 1               |           |              |                |      |          |             | 5              |           |       |  |                          |                  |           |          |           |         |       |     |
| Fortuna FPD                           |                   | 1               |           |              | 6              |      |          | 1           | 7              |           |       |  | 1                        | 2                |           |          |           |         | 1     |     |
| Moreau FPD                            |                   |                 |           | 1            |                |      |          |             | 2              |           |       |  |                          |                  |           |          |           |         |       |     |
| MidMO Ambulance                       |                   | 2               |           | 5            | 23             |      | 77       |             |                |           |       |  |                          |                  | 20        |          |           |         | 1     |     |
| Moniteau 911                          |                   |                 |           |              |                |      | 1        | 1           |                | 83        | 5     | 2  | 1                        |                  |           | 7        |           |         |       |     |





Monthly Report - Assist other Agency

| Monteau County Sherr            | Callornia Police Der | Tipton Police Der | Jamestown PC. | California City File Dev | Tibon File Der | California | Jamestown F. | Foir Follows | Mon RPD | TRAIL FOO |
|---------------------------------|----------------------|-------------------|---------------|--------------------------|----------------|------------|--------------|--------------|---------|-----------|
| Moniteau County Sheriffs Office |                      | 24                | 11            |                          |                |            |              |              |         |           |
| California Police Department    |                      |                   |               |                          |                |            |              |              |         |           |
| Tipton Police Department        |                      |                   |               |                          |                |            |              |              |         |           |
| Jamestown Police Dept           |                      |                   |               |                          |                |            |              |              |         |           |
| California City Fire Department |                      |                   |               |                          |                |            | 4            |              |         |           |
| Tipton Fire Department          |                      |                   |               |                          |                |            | 1            |              | 2       |           |
| California Rural FPD            |                      |                   |               |                          |                |            |              |              |         |           |
| Jamestown Rural FPD             |                      |                   |               |                          |                |            | 1            |              |         |           |
| Fortuna FPD                     |                      |                   |               |                          |                | 8          |              |              |         |           |
| Moreau FPD                      |                      |                   |               |                          |                |            |              |              |         |           |





Monthly Report - CAD Event Totals

| ×s.                             | A.         |       |      |         |       |     | A      | Sept   | 0,       | Non    | Oeco    | 10, 50, 50, 50, 50, 50, 50, 50, 50, 50, 5 |      |
|---------------------------------|------------|-------|------|---------|-------|-----|--------|--------|----------|--------|---------|---|------|
| TO.                             | Tebra Para | ST NE | ch ? | lorij 1 | ST ST | ine | My Aug | Septem | ber Octo | Novem. | Decent. | Se,                                       | Ofa/ |
| Moniteau County Sheriffs Office | 529        | 386   | 534  | 534     | 489   | 629 |        |        |          |        |         |   | 3101 |
| California Police Department    | 481        | 474   | 492  | 508     | 563   | 519 |        |        |          |        |         |   | 3037 |
| Tipton Police Department        | 128        | 140   | 194  | 174     | 214   | 226 |        |        |          |        |         |   | 1076 |
| Jamestown Police Dept           | 6          | 10    | 15   | 16      | 16    | 13  |        |        |          |        |         |   | 76   |
| California Fire Department      | 28         | 27    | 37   | 34      | 39    | 26  |        |        |          |        |         |   | 191  |
| Tipton Fire Department          | 15         | 26    | 22   | 20      | 28    | 26  |        |        |          |        |         |   | 137  |
| California Rural Fire District  | 16         | 19    | 37   | 24      | 22    | 14  |        |        |          |        |         |   | 132  |
| Jamestown Rural Fire District   | 7          | 6     | 12   | 5       | 8     | 6   |        |        |          |        |         |   | 44   |
| Fortuna Fire District           | 13         | 24    | 27   | 13      | 20    | 19  |        |        |          |        |         |   | 116  |
| Moreau Fire District            | 1          | 3     | 6    | 3       | 2     | 3   |        |        |          |        |         |   | 18   |
| MidMO 10                        | 75         | 76    | 103  | 65      | 89    | 84  |        |        |          |        |         |   | 492  |
| MidMO 20                        | 61         | 36    | 43   | 42      | 46    | 38  |        |        |          |        |         |   | 266  |
| MidMO 30 / 31                   | 4          | 9     | 10   | 6       | 10    | 6   |        |        |          |        |         |   | 45   |





## Moniteau County Emergency Dispatch Monthly Report - Call Type Totals - Moniteau County Sheriffs Office

| Call Type                                 | Total            |
|---|------------------|
| TRAFFIC STOP                              | 183              |
| PAPER SERVICE                             | 83               |
| FOLLOW UP                                 | 83               |
| STRANDED MOTORIST                         | 19               |
| VEHICLE CHECK                             | 17               |
| ASSIST CITIZEN                            | 15               |
| DRIVING VIOLATION                         | 15               |
| WARRANT SERVICE                           | 14               |
| TRAFFIC HAZARD - LIVESTOCK IN/AROUND      |                  |
| ROADWAY                                   | 12               |
| THEFT - NOT IN PROGRESS                   | 11               |
| CHECK WELL BEING - PEDESTRIAN             | 10               |
| SUSPICIOUS ACTIVITY - VEHICLE             | 10               |
| ANIMAL COMPLAINT                          | 9                |
| CHECK WELL BEING -                        | 7                |
| TRAFFIC HAZARD -                          | 7                |
|   | <u> </u>         |
| TRAFFIC CRASH - NO INJURIES               | 6                |
| DOMESTIC - PHYSICAL                       | 6                |
| DOMESTIC - VERBAL                         | 6                |
| HARASSMENT/THREAT - IN PROGRESS           | 5                |
| TRAFFIC STOP                              | 4                |
| COMPLIANCE CHECK                          | 4                |
| ASSIST OTHER AGENCY - LAW AGENCY          | 4                |
| ADANDONED VEHICLE                         |                  |
| ABANDONED VEHICLE                         | 4                |
| ALARM - FIRE SUSPICIOUS ACTIVITY - PERSON | 3                |
| CIVIL STANDBY                             | 3                |
|   | 3                |
| HARASSMENT/THREAT - NOT IN PROGRESS       | 3                |
| INVESTIGATION                             | 3                |
| SEXUAL OFFENSE - NOT IN PROGRESS          | 3                |
| MISCELLANEOUS ADMIN DUTY                  | 2                |
| TOWED/REPOSSESSED                         | 2                |
| THEFT - FRAUD/FORGERY                     | 2                |
| BURGLARY - NOT IN PROGRESS                | 2                |
| ASSIST OTHER AGENCY - DFS                 |                  |
| TRAFFIC CRASH - HIT & RUN                 | 2                |
| CHILD CUSTODY                             | 2                |
| WEAPONS OFFENSE                           | 2                |
| CIVIL ISSUE                               | 2                |
| DISTURBANCE - NUISANCE                    | 2                |
| MOVE SUBJECTS ON                          | 2                |
| EXTRA PATROL                              | 2<br>2<br>2<br>2 |
| DRUG ACTIVITY                             |                  |
| ALARM - RESIDENCE                         | 2                |
| DISTURBANCE - VERBAL                      | 2                |
| VEHICLE CHECK                             | 2<br>2<br>2      |
| UNCONTROLLABLE JUVENILE                   | 2                |
| ALARM - BUSINESS                          | 2                |
| SUSPICIOUS ACTIVITY -                     | 2                |
|   |                  |

| Call Type                           | Total |
|-------------------------------------|-------|
| STRUCTURE FIRE -                    | 2     |
| SUICIDAL PERSON                     | 2     |
| 911 HANG UP/OPEN LINE -             | 2     |
| PROPERTY DAMAGE - IN PROGRESS       | 1     |
| NATURAL COVER FIRE -                | 1     |
| TRAFFIC CRASH - UNKNOWN INJURIES    | 1     |
| PURSUIT                             | 1     |
| UNKNOWN PROBLEM                     | 1     |
| ASSIST CITIZEN                      | 1     |
| TRAFFIC CRASH - INJURIES            | 1     |
| SICK PERSON VOMITING                | 1     |
| MISSING PERSON - JUVENILE           | 1     |
| BACK PAIN SUSPECT AORTIC ANEURYSM   | 1     |
| UNCONTROLLABLE JUVENILE             | 1     |
| FALL NOT DANGEROUS BODY AREA        | 1     |
| POSSIBLE DECEASED PERSON OBVIOUS    |       |
| DEATH                               | 1     |
| FALL NOT DANGEROUS BODY AREA WITH   |       |
| DEFORMITY                           | 1     |
| ASSAULT - IN PROGRESS               | 1     |
| BUILDING CHECK -                    | 1     |
| MISCELLANEOUS ADMIN DUTY            | 1     |
| BURGLARY - IN PROGRESS              | 1     |
| CARDIAC / RESPIRATORY ARREST NOT    | 1     |
| BREATHING                           |       |
| DECEASED PERSON / FOUND BODY        | 1     |
| ASSIST OTHER AGENCY -               | 1     |
| HEMORRHAGE POSSIBLY DANGEROUS       | 1     |
| TRESPASSING - IN PROGRESS           | 1     |
| THEFT - IN PROGRESS                 | 1     |
| ORDINANCE VIOLATION - FIREWORKS     | 1     |
| THEFT - JUST OCCURED                | 1     |
| ASSAULT - NOT IN PROGRESS           | 1     |
| BURGLARY - JUST OCCURED             | 1     |
| VEHICLE FIRE -                      | 1     |
| THEFT - OF MOTOR VEHICLE            | 1     |
| PROPERTY DAMAGE - JUST OCCURED      | 1     |
| LACERATION NOT DANGEROUS HEMORRHAGE | 1     |
| LOST/FOUND PROPERTY                 | 1     |
|                                     |       |





## Moniteau County Emergency Dispatch Monthly Report - Call Type Totals - California Police Department

| Call Type  | Total  |
|--|--|
| BUILDING CHECK -   | 190  |
| ORDINANCE VIOLATION -  | 46   |
| TRAFFIC STOP   | 35   |
| FOLLOW UP  | 28   |
| ASSIST CITIZEN   | 21   |
| VEHICLE CHECK  | 13   |
| BUILDING CHECK - OPEN BUSINESS   | 13   |
| ANIMAL COMPLAINT   | 10   |
| CHECK WELL BEING - PEDESTRIAN  | 10   |
| DRIVING VIOLATION  | 8  |
| 911 HANG UP/OPEN LINE -  | 8  |
| THEFT - NOT IN PROGRESS  | 7  |
| HARASSMENT/THREAT - IN PROGRESS  | 6  |
| HARASSMENT/THREAT - NOT IN PROGRESS  | 6  |
| CHECK WELL BEING -   | 5  |
| DOMESTIC - VERBAL  | 5  |
| TRAFFIC HAZARD -   | 4  |
| SUSPICIOUS ACTIVITY - VEHICLE  | 4  |
| ESCORT   | 4  |
| ASSIST OTHER AGENCY -  | 4  |
| ALARM - FIRE   | 3  |
| EXTRA PATROL   | 3  |
| PROWLER  | 3  |
| DOMESTIC - PHYSICAL  | 3  |
|  |  |
| LOST/FOUND PROPERTY  | 3  |
| TRAFFIC CRASH - NO INJURIES  | 3  |
| ORDINANCE VIOLATION - FIREWORKS  | 3  |
| DISTURBANCE - VERBAL   | 3  |
| WARRANT SERVICE  | 3  |
| LOCK OUT   | 3  |
|  | 2  |
|  | 2  |
|  | 2  |
|  | 2  |
|  |  |
|  | 2  |
|  |  |
|  |  |
|  | 2  |
|  | 2  |
| MOVE SUBJECTS ON   | 2  |
| ORDINANCE VIOLATION - FIREWORKS DISTURBANCE - VERBAL WARRANT SERVICE LOCK OUT CHILD CUSTODY ABANDONED VEHICLE TRESPASSING - NOT IN PROGRESS SUICIDAL PERSON MISCELLANEOUS ADMIN DUTY SUSPICIOUS ACTIVITY - PERSON PROPERTY DAMAGE - NOT IN PROGRESS INVESTIGATION UTILITIES - CALIFORNIA FALL POSSIBLY DANGEROUS BODY AREA ASSAULT - NOT IN PROGRESS | 3<br>3<br>3<br>3<br>2<br>2<br>2<br>2<br>2<br>2<br>2<br>2<br>2<br>2<br>2<br>2<br>2<br>2 |

| Call Type                             | Total |
|---------------------------------------|-------|
| ASSAULT - IN PROGRESS                 | 1     |
| HEMORRHAGE ABNORMAL BREATHING         | 1     |
| DISTURBANCE - NUISANCE                | 1     |
| ALARM - BUSINESS                      | 1     |
| CHEST PAIN BREATHING NORMALLY         | 1     |
| CIVIL ISSUE                           | 1     |
| SUSPICIOUS ACTIVITY -                 | 1     |
| OVERDOSE/POISONING(INGESTION)         | 1     |
| ABNORMAL BREATHING                    | ı     |
| ALLERGIC REACTION/BITE/STING DIFF     | 1     |
| SPEAKING                              | ı     |
| PAPER SERVICE                         | 1     |
| DOMESTIC - NOT IN PROGRESS            | 1     |
| PREGNANCY/CHILDBIRTH 3RD TRIMESTER    | 1     |
| HEMORRHAGE                            | ı     |
| BACK PAIN SUSPECT AORTIC ANEURYSM     | 1     |
| PROPERTY DAMAGE - JUST OCCURED        | 1     |
| MISSING PERSON -                      | 1     |
| CIVIL STANDBY                         | 1     |
| DIABETIC PROBLEMS NOT ALERT           | 1     |
| DECEASED PERSON / FOUND BODY          | 1     |
| THEFT - FRAUD/FORGERY                 | 1     |
| PURSUIT                               | 1     |
| THEFT - IN PROGRESS                   | 1     |
| RAILROAD                              | 1     |
| TRAFFIC CRASH - HIT & RUN             | 1     |
| SEIZURES/CONVULSIONS CONTINUOUS OR    |       |
| MULTIPLE SEIZURES                     | 1     |
| WEAPONS OFFENSE                       | 1     |
| SICK PERSON NO PRIORITY SYMPTOMS      | 1     |
| TRAUMATIC INJURIES POSSIBLY DANGEROUS | 1     |
| BODY AREA                             | ı     |
| SICK PERSON NOT ALERT                 | 1     |
| UNCONTROLLABLE JUVENILE               | 1     |
| STRUCTURE FIRE -                      | 1     |
| ASSIST OTHER AGENCY - DFS             | 1     |
| FALL SERIOUS HEMORRHAGE               | 1     |
| ASSIST OTHER AGENCY - LAW AGENCY      | 1     |
| SUSPICIOUS ACTIVITY -                 | 1     |
| LIFT ASSIST NO REPORTED INJURIES      | 1     |





## Moniteau County Emergency Dispatch Monthly Report - Call Type Totals - Tipton Police Department

| Call Type                              | Total            |
|--|------------------|
| FOLLOW UP                              | 25               |
| TRAFFIC STOP                           | 25               |
| VEHICLE CHECK                          | 19               |
| ASSIST CITIZEN                         | 18               |
| ANIMAL COMPLAINT                       | 17               |
| BUILDING CHECK -                       | 15               |
| DRIVING VIOLATION                      | 9                |
| ALARM - BUSINESS                       | 7                |
| CHECK WELL BEING -                     | 6                |
| ALARM - FIRE                           | 5                |
| LOCK OUT                               | 4                |
| WARRANT SERVICE                        | 4                |
| CIVIL ISSUE                            | 3                |
| LOST/FOUND PROPERTY                    | 3                |
| DOMESTIC - PHYSICAL                    | 3 2              |
| HARASSMENT/THREAT - IN PROGRESS        | 2                |
| BURGLARY - NOT IN PROGRESS             | 2                |
| CHEST PAIN CLAMMY / COLD SWEATS        | 2                |
| CIVIL STANDBY                          | 2                |
| BREATHING PROBLEMS DIFFICULTY SPEAKING | 2                |
| DISTURBANCE - NUISANCE                 | 2                |
| HARASSMENT/THREAT - NOT IN PROGRESS    | 2                |
| SUSPICIOUS ACTIVITY -                  | 2                |
| MOVE SUBJECTS ON                       | 2                |
| THEFT - JUST OCCURED                   | 2                |
| TRAFFIC CRASH - HIT & RUN              | 2                |
| THEFT - NOT IN PROGRESS                | 2                |
| DOMESTIC - VERBAL                      | 2                |
| TRAFFIC CRASH - NO INJURIES            | 2                |
| ASSIST OTHER AGENCY - LAW AGENCY       | 2<br>2<br>2<br>2 |
| BURGLARY - IN PROGRESS                 | 2                |

| Call Type                            | Total |
|--------------------------------------|-------|
| VEHICLE FIRE -                       | 1     |
| UNCONSCIOUS / FAINTING               | 1     |
| BUILDING CHECK - OPEN DOOR/WINDOW    | 1     |
| FALL NOT ALERT                       | 1     |
| CARDIAC / RESPIRATORY ARREST NOT     | 1     |
| BREATHING                            |       |
| FALL NOT DANGEROUS BODY AREA         | 1     |
| TRAFFIC CRASH - UNKNOWN INJURIES     | 1     |
| VEHICLE CHECK                        | 1     |
| TRESPASSING - IN PROGRESS            | 1     |
| BURGLARY - JUST OCCURED              | 1     |
| UTILITIES - TIPTON                   | 1     |
| PURSUIT                              | 1     |
| CHILD CUSTODY                        | 1     |
| SICK PERSON NO PRIORITY SYMPTOMS     | 1     |
| WEAPONS OFFENSE                      | 1     |
| STRANDED MOTORIST                    | 1     |
| TRAFFIC HAZARD -                     | 1     |
| STRUCTURE FIRE -                     | 1     |
| TRAFFIC STOP                         | 1     |
| SUICIDAL PERSON                      | 1     |
| TRESPASSING - NOT IN PROGRESS        | 1     |
| ANIMAL BITES/ATTACKS                 | 1     |
| UNCONSCIOUS / FAINTING (NEAR) ALRT   | 1     |
| ABNRML BRTHNG                        |       |
| SUSPICIOUS ACTIVITY - PERSON         | 1     |
| 911 HANG UP/OPEN LINE - ABANDON CALL | 1     |
| SUSPICIOUS ACTIVITY - VEHICLE        | 1     |
| ORDINANCE VIOLATION -                | 1     |
| PROPERTY DAMAGE - NOT IN PROGRESS    | 1     |
| INVESTIGATION                        |       |
| 911 HANG UP/OPEN LINE -              | 1     |
| LIFT ASSIST NO REPORTED INJURIES     | 1     |





Moniteau County Emergency Dispatch Monthly Report - Call Type Totals - Jamestown Police Department

| Call Type    | Total | Call Typ |
|--------------|-------|----------|
| TRAFFIC STOP | 12    |          |
| FOLLOW UP    | 1     |          |





## Moniteau County Emergency Dispatch Monthly Report - Call Type Totals - California Fire Department

| Call Type                             | Total |
|---------------------------------------|-------|
| ALARM - FIRE                          | 6     |
| STRUCTURE FIRE -                      | 2     |
| FALL POSSIBLY DANGEROUS BODY AREA     | 2     |
| LIFT ASSIST NO REPORTED INJURIES      | 1     |
| SICK PERSON NOT ALERT                 | 1     |
| PREGNANCY/CHILDBIRTH 3RD TRIMESTER    | 1     |
| HEMORRHAGE                            |       |
| CHEST PAIN BREATHING NORMALLY         | 1     |
| CARDIAC / RESPIRATORY ARREST          | 1     |
| INEFFECTIVE BREATHING                 | '     |
| CHEST PAIN CLAMMY / COLD SWEATS       | 1     |
| NATURAL COVER FIRE - STRUCTURES IN    | 1     |
| DANGER                                | '     |
| FALL NOT DANGEROUS BODY AREA          | 1     |
| SEIZURES/CONVULSIONS CONTINUOUS OR    | 1     |
| MULTIPLE SEIZURES                     |       |
| ALLERGIC REACTION/BITE/STING DIFF     | 1     |
| SPEAKING                              |       |
| SICK PERSON VOMITING                  | 1     |
| TRAUMATIC INJURIES POSSIBLY DANGEROUS | 1     |
| BODY AREA                             | ·     |
| BREATHING PROBLEMS CLAMMY OR COLD     | 1     |
| SWEATS                                |       |
| VEHICLE FIRE -                        | 1     |
| FALL SERIOUS HEMORRHAGE               | 1     |
| HEMORRHAGE ABNORMAL BREATHING         | 1     |

| Call Type | Total |
|-----------|-------|
|           |       |
|           |       |
|           |       |
|           |       |
|           |       |
|           |       |
|           |       |
|           |       |
|           |       |
|           |       |
|           |       |
|           |       |
|           |       |
|           |       |
|           |       |
|           |       |





## Moniteau County Emergency Dispatch Monthly Report - Call Type Totals - California Rural Fire Protection District

| Call Type                               | Total    |
|---|----------|
| STRUCTURE FIRE -                        | 2        |
| PSYCHIATRIC NON-SUICIDAL AND ALERT      | 1        |
| ALARM - FIRE                            | 1        |
| UNCONSCIOUS / FAINTING (NEAR) FAINTING  | 1        |
| EPISODE(S)                              | '        |
| CHEST PAIN HEART ATTACK/ANGINA HISTORY  | 1        |
| CHECH TAILVILEART ATTACONATION THE FORT |          |
| NATURAL COVER FIRE - STRUCTURES IN      | 1        |
| DANGER                                  | <u>'</u> |
| HEART PROBLEMS CLAMMY OR COLD SWEATS    | 1        |
|   |          |
| BREATHING PROBLEMS DIFFICULTY SPEAKING  | 1        |
| CICK DEDOOM VOMITIMO                    |          |
| SICK PERSON VOMITING                    | 1        |
| LACERATION NOT DANGEROUS HEMORRHAGE     | 1        |
| VEHICLE FIRE -                          | 1        |
| <u> </u>                                |          |
| LIFT ASSIST NO REPORTED INJURIES        | 1        |
| NATURAL COVER FIRE -                    | 1        |

| Call Type | lotal |
|-----------|-------|
|           |       |
|           |       |
|           |       |
|           |       |
|           |       |
|           |       |
|           |       |
|           |       |
|           |       |
|           |       |
|           |       |
|           |       |
|           |       |
|           |       |
|           |       |
|           |       |
|           |       |
|           |       |
|           |       |
|           |       |





## Monthly Report - Call Type Totals - Jamestown Rural Fire Protection District

| Call Type                         | Total |
|-----------------------------------|-------|
| FALL NOT DANGEROUS BODY AREA WITH | 1     |
| DEFORMITY                         | I     |
| TRAFFIC CRASH - NO INJURIES       | 1     |
| STRUCTURE FIRE -                  | 1     |
| CHOKING PARTIAL OBSTRUCTION       | 1     |
| ALARM - MEDICAL                   | 1     |
| FALL NOT DANGEROUS BODY AREA      | 1     |
| CHEST PAIN ABNORMAL BREATHING     | 1     |
| FALL NOT DANGEROUS BODY AREA      | 1     |

| Call Type | Total |
|-----------|-------|
|           |       |
|           |       |
|           |       |
|           |       |
|           |       |





## **Moniteau County Emergency Dispatch**Monthly Report - Call Type Totals - Tipton Fire Department

| Call Type                              | Total |
|--|-------|
| ALARM - FIRE                           | 5     |
| CHEST PAIN CLAMMY / COLD SWEATS        | 4     |
| TRAFFIC CRASH - UNKNOWN INJURIES       | 4     |
| BREATHING PROBLEMS DIFFICULTY SPEAKING | 3     |
| STRUCTURE FIRE -                       | 2     |
| TRAFFIC CRASH - INJURIES               | 1     |
| SEIZURES/CONVULSIONS                   | 1     |
| CARDIAC / RESPIRATORY ARREST NOT       | 1     |
| BREATHING                              | '     |
| UNCONSCIOUS / FAINTING                 | 1     |
| FALL NOT DANGEROUS BODY AREA           | 1     |
| VEHICLE FIRE -                         | 1     |
| GAS ODOR/LEAK - CARBON MONOXIDE        | 1     |
| LIFT ASSIST NO REPORTED INJURIES       | 1     |

| Call Type | Total |
|-----------|-------|
|           |       |
|           |       |
|           |       |
|           |       |
|           |       |
|           |       |
|           |       |
|           |       |
|           |       |



## **Moniteau County Emergency Dispatch** Monthly Report - Call Type Totals - Fortuna Fire District



| Call Type                        | Total |
|----------------------------------|-------|
| ALARM - FIRE                     | 4     |
| TRAFFIC CRASH - UNKNOWN INJURIES | 4     |
| CHEST PAIN CLAMMY / COLD SWEATS  | 1     |
| STROKE NOT ALERT                 | 1     |
| BREATHING PROBLEMS               | 1     |
| CHEST PAIN NOT ALERT             | 1     |
| STRUCTURE FIRE -                 | 1     |
| TRAFFIC CRASH - INJURIES         | 1     |
| TRANSFER                         | 1     |
| GAS ODOR/LEAK - CARBON MONOXIDE  | 1     |
| VEHICLE FIRE -                   | 1     |
| MEDICAL EMERGENCY                | 1     |
| MUTUAL AID                       | 1     |

| Call Type | Total |
|-----------|-------|
|           |       |
|           |       |
|           |       |
|           |       |
|           |       |
|           |       |
|           |       |
|           |       |
|           |       |
|           |       |
|           |       |





Moniteau County Emergency Dispatch Monthly Report - Call Type Totals - Moreau Fire Protection District

| Call Type                        | Total    |  |
|----------------------------------|----------|--|
| HEMORRHAGE ABNORMAL BREATHING    | 1        |  |
| POSSIBLE DECEASED PERSON OBVIOUS |          |  |
| DEATH                            | <u>'</u> |  |
| HEMORRHAGE POSSIBLY DANGEROUS    | 1        |  |





## Monthly Report - Call Type Totals - Mid-MO Ambulance

| Call Type  | Total |
|--|-------|
| EMRG PT TRX FACILITY/CLINIC NOT ALERT (ACUTE CHANGE) | 7     |
| CHEST PAIN CLAMMY / COLD SWEATS                      | 6     |
| STRUCTURE FIRE -                                     | 5     |
| SICK PERSON NO PRIORITY SYMPTOMS                     | 4     |
| MEDICAL EMERGENCY                                    | 4     |
| LIFT ASSIST NO REPORTED INJURIES                     | 4     |
| BREATHING PROBLEMS DIFFICULTY SPEAKING               | 4     |
| TRAFFIC CRASH - UNKNOWN INJURIES                     | 4     |
| EMRG PT TRX FACILITY/CLINIC                          | 3     |
| THEFT - IN PROGRESS                                  | 3     |
| UNCONSCIOUS / FAINTING                               | 3     |
| FALL NOT DANGEROUS BODY AREA                         | 3     |
| EMRG PT TRX FACILITY/CLINIC SEVERE PAIN              | 2     |
| STROKE NOT ALERT                                     | 2     |
| SICK PERSON ALTERED LEVEL OF CONSCIOUSNESS           | 2     |
| ALARM - FIRE   | 2     |
| SUICIDAL PERSON                                      | 2     |
| FALL POSSIBLY DANGEROUS BODY AREA                    | 2     |
| SEIZURES/CONVULSIONS                                 | 2     |
| UNCONSCIOUS / FAINTING (NEAR) ALRT ABNRML<br>BRTHNG  | 2     |
| DOMESTIC - PHYSICAL                                  | 2     |
| ABDOMINAL PAIN/PROBLEMS                              | 2     |
| CARDIAC / RESPIRATORY ARREST NOT BREATHING           | 2     |
| HEMORRHAGE ABNORMAL BREATHING                        | 2     |
| CHECK WELL BEING -                                   | 2     |
| CHEST PAIN HEART ATTACK/ANGINA HISTORY               | 2     |
| FALL NOT ALERT                                       | 2     |
| CHOKING PARTIAL OBSTRUCTION                          | 2     |
| UNCONSCIOUS / FAINTING (NEAR) FAINTING EPISODE(S)    | 2     |
| ALARM - MEDICAL                                      | 1     |
| SICK PERSON  | 1     |
| TRAUMATIC INJURIES NOT DANGEROUS BODY AREA           | 1     |
| CHEST PAIN BREATHING NORMALLY                        | 1     |
| SICK PERSON NOT ALERT                                | 1     |
| BACK PAIN SUSPECT AORTIC ANEURYSM                    | 1     |
| EMRG PT TRX FACILITY/CLINIC POSSIBLE MI              | 1     |
| FALL NOT DANGEROUS BODY AREA WITH                    | 1     |
| DEFORMITY  |       |
| SEIZURES/CONVULSIONS CONTINUOUS OR MULTIPLE SEIZURES | 1     |

| Call Type   | Total |
|---|-------|
| CHEST PAIN DIFFICULTY SPEAKING                          | 1     |
| SICK PERSON GENERAL WEAKNESS                            | 1     |
| FALL SERIOUS HEMORRHAGE                                 | 1     |
| SICK PERSON VOMITING                                    | 1     |
| BREATHING PROBLEMS CLAMMY OR COLD SWEATS                | 1     |
| EMRG PT TRX FACILITY/CLINIC ABNORMAL BREATHING          | 1     |
| CHEST PAIN NOT ALERT                                    | 1     |
| TRAFFIC CRASH - NO INJURIES                             | 1     |
| HEART PROBLEMS CLAMMY OR COLD SWEATS                    | 1     |
| FALL LONG FALL  | 1     |
| ABDOMINAL PAIN/PROBLEMS MALE PAIN ABOVE NAVEL>35        | 1     |
| SEIZURES/CONVULSIONS NOT SEIZING NOW BREATHING VERIFIED | 1     |
| HEMORRHAGE POSSIBLY DANGEROUS                           | 1     |
| CARDIAC / RESPIRATORY ARREST INEFFECTIVE<br>BREATHING   | 1     |
| LACERATION NOT DANGEROUS HEMORRHAGE                     | 1     |
| DOMESTIC - VERBAL                                       | 1     |
| DECEASED PERSON / FOUND BODY                            | 1     |
| SICK PERSON OTHER PAIN (NON-OMEGA-LEVEL)                | 1     |
| DIABETIC PROBLEMS ALERT & BEHAVING NORMALLY             | 1     |
| STRANDED MOTORIST                                       | 1     |
| MUTUAL AID  | 1     |
| STROKE SUDDEN WEAKNESS OR NUMBNESS (ONE SIDE)           | 1     |
| OVERDOSE/POISONING(INGESTION) ABNORMAL BREATHING        | 1     |
| ALLERGIC REACTION/BITE/STING DIFF SPEAKING              | 1     |
| POSSIBLE DECEASED PERSON OBVIOUS DEATH                  | 1     |
| TRAFFIC CRASH - INJURIES                                | 1     |
| PREGNANCY/CHILDBIRTH 3RD TRIMESTER<br>HEMORRHAGE        | 1     |
| CHEST PAIN  | 1     |
| PSYCHIATRIC NON-SUICIDAL AND ALERT                      | 1     |
| TRAUMATIC INJURIES POSSIBLY DANGEROUS<br>BODY AREA      | 1     |
| DIABETIC PROBLEMS NOT ALERT                             | 1     |
| FALL NON-RECENT NO PRIORITY SYM                         | 1     |
| SEIZURES/CONVULSIONS                                    | 1     |
| HARASSMENT/THREAT - IN PROGRESS                         | 1     |
| HEART PROBLEMS CARDIAC HISTORY                          | 1     |





Monthly Report - EMS Status Zeros (No Ambulances Available)

| Day       | Date       | Start Time | End Time | Total Time |
|-----------|------------|------------|----------|------------|
| Thursday  | 06/10/2021 | 12:25:42   | 12:46:09 | 0:20:27    |
| Thursday  | 06/10/2021 | 12:58:16   | 13:16:17 | 0:18:01    |
| Friday    | 06/11/2021 | 13:28:26   | 13:38:02 | 0:09:36    |
| Wednesday | 06/16/2021 | 15:56:43   | 17:33:07 | 1:36:24    |
| Tuesday   | 06/22/2021 | 11:54:32   | 12:29:18 | 0:34:46    |
| Tuesday   | 06/22/2021 | 12:53:35   | 13:00:08 | 0:06:33    |
| Tuesday   | 06/22/2021 | 15:30:46   | 15:34:51 | 0:04:05    |
| Tuesday   | 06/22/2021 | 16:56:21   | 17:08:22 | 0:12:01    |
| Wednesday | 06/23/2021 | 11:59:24   | 12:07:46 | 0:08:22    |
| Wednesday | 06/23/2021 | 12:46:20   | 13:48:26 | 1:02:06    |
| Wednesday | 06/23/2021 | 18:44:57   | 18:58:23 | 0:13:26    |
| Wednesday | 06/23/2021 | 19:19:06   | 19:27:29 | 0:08:23    |
| Total     | 12         |            |          | 4:54:10    |

| Month        | <b>Total Occurences</b> | Total Time |
|--------------|-------------------------|------------|
| January      |                         |            |
| February     |                         |            |
| March        |                         |            |
| April        |                         |            |
| May          |                         |            |
| June         | 12                      | 4:54:10    |
| July         |                         |            |
| August       |                         |            |
| September    |                         |            |
| October      |                         |            |
| November     |                         |            |
| December     |                         |            |
| Yearly Total | 12                      | 4:54:10    |

