Consignor 101

BY RUTH DIGEORGE & KIM ROSSLER

Before You Begin

- ► Read the Guidelines, Tagging Instructions & Schedule document
- ► Read all emails!!!
- ▶ Join the Consign For Good Consignor Facebook Group
- ► Follow the directions!!
- Do not tag clothing with stains, holes, pilling, missing buttons broken zippers, etc., it will be rejected.
- ► Remember all items, including toys, that require batteries must have working batteries
- ► Use appropriate tagging supplies for each item.

How does consigning work? Register online at www.consignforgood.com

- > You will receive confirmation email
 - ► Consignor Number
 - ► Will never Change
- Start to prepare your items by:
 - ► Gather your new/slightly used items
 - Prepare your items
 - Inspect for damage or missing parts
 - ► Clean them
 - ►Iron if necessary

- Tag Items
 - > Hang clothing
 - ►Use correct hangers
 - ▶ Bundle items that have multiple parts
 - Puzzles, games, toys, books, shoes
- ▶ Drop off your items

Drop Off Schedule

- Tuesday 9am-8pm (Tuesday prior to the start of the sale)
 - Docasionally will open drop off on Monday evening. Follow Facebook to keep updated and read emails.
 - ▶ You may come anytime between these hours.
 - ► No appointment necessary
 - ► As many trips as needed
 - ➤ You will be putting your items out in the appropriate place. Plan at least 1.5 hours or more depending on the amount of items you bring. Please do not show up at 8pm to drop off your items. Subtract the amount of time that you think it will take, and that is when you should arrive.
 - ▶ Items will be inspected at a later time and we will return any items not meeting our standards to you when you pick up on Saturday.
- Check in with:
 - ► Signed contract
 - ► Self addressed stamped envelope. (This is how you get paid!!)

Volunteering

- ► Super Volunteers: Consignors who volunteer 6 hrs (or two 3 hour shifts)
 - ► Shop Wednesday, 3:30pm-7:30pm
 - ► Earn 70% of sales
- ► Volunteers; Consignors who volunteer 3hrs
 - ► Shop Wednesday, 4:00pm-7:30pm
 - ► Earn 65% of sales
- ► Consignors not volunteering
 - ► Shop Wednesday, 4:30pm-7:30pm
 - ► Earn 60%
- Volunteer hours are available Monday-Saturday
 - ► Children under 14 are not allowed to accompany consignor when volunteering

Volunteer - Earn More & Shop Early!!

Public Shopping Hours

- ► Thursday
 - ▶8:30-10:00 am- Early shopping (\$3 admission required)
 - ▶10am-7:00pm-Free Admission
- ► Friday
 - ▶ 10am-7:00pm- Free Admission
- ► Saturday
 - ▶ 9am-2pm: Free Admission (1/2 price day for specially marked tags)

Pick Up Schedule

- ► Saturday 5:00-7:00pm
 - NO ONE CAN PICK UP BEFORE Saturday at 5:00
- ▶ We will be doing an "initial sort".
 - ▶ Your items will be placed in an area and you will need to pick out your items.
- After pulling your items you will need to come to the check-out station and sign out while you double check to make sure there isn't anyone else's items in your pile by mistake.
- All items not picked up by 7:00pm on Saturday, will be donated. WE CAN NOT HOLD ANYONES ITEMS any later than 7:00pm on Saturday.

Payment

- ► Checks will be mailed 7-14 days after sale ends.
 - ► Summary Report will be provided with your check, breaking down how many items you sold at each price point.
- ► Consignor Fee
 - ▶\$15.00 consignor fee
- Consignor Fee Credit
 - ► Limited Number of Promotional Post Cards are available for each sale (Email to be sent on where and when you can pick up)
 - ▶ Bundled in package of 100. If you pass out at least one bundle, you will receive a \$10.00 credit to be used toward your consignor fee.

What can I consign for Sales?

Clothing

- ► Seasonally Appropriate Children's Clothing
 - ► Spring/Summer
 - No Fur, fleece, velvet, corduroy, boots, winter hats, gloves, scarves, heavy coats and sweaters
 - ► Fall/Winter
 - No swimwear, coverups, sleeveless shirts, tank tops, sun dresses, shorter shorts, sandals, etc.
 - Transitional Clothing Acceptable at Both Sales
 - ▶ Light Jackets, Raincoats, Rain boots, Cardigans, jeans, longer shorts
- ▶ Boys & Girls Clothing Sizes newborn to youth 20
 - ▶ Juniors for girls, S & M men's sizes and waist size 29-32
- ► Children's Shoes
 - ► Sandals, water shoes (spring sale only)
 - ▶ Boots (fall/winter sale only)

- ► Maternity Clothing
 - ► All season accepted at both sales
- ► Halloween Costumes (Fall Sale Only)
- ► Christmas Clothing (Fall Sale Only)
- ► Sport Uniforms/Shoes
 - ▶ Dance
 - ► Gymnastics
 - ▶ Baseball/Softball
 - ► Soccer
- Uniforms
 - ► School
 - ► Scout

- ► Swimwear (Spring Sale Only)
- Dress up clothes and pretend play items
- ► Undergarments (only new in packaging)
- ► Accessories
 - ► Socks
 - ► tights
 - ► hairbows
 - ▶ ties
 - ▶ belts
 - ► Purses
 - ▶ Backpacks/lunchboxes
 - ► Luggage

Toys

- ► Infants and toddlers
- ▶ Building Toys
 - ► Legos, Duplos, Tinker Toys, Lincoln logs, Kinex, etc.
- ► Action figures
 - ► Superheros, Shopkins, My Little Pony, etc.
- ▶ Dolls
 - ▶ Baby Dolls, Barbies, American Girl, etc.
 - ▶ Doll Accessories (houses, strollers, clothes)
- ► Large Pretend Play
 - Little Tikes, Fisher Price, Kool Kraft, Melissa & Doug
 - ► Kitchens, workbenches, houses
- ► Learning toys (Vtech, LeapFrog)

- ► Sports Equipment
 - ▶ Bats/Gloves
 - ► Cleats/Sports Apparel
 - ► Skates
 - ► Helmets
- Dutdoor Equipment
 - ▶ Bikes/Scooters
 - ► Power Wheels/electric scooters
 - ▶ Riding toys
 - ► Swings
 - ► Slides
 - ► Wagons

- Books
- ► Games
- ► Electronic Games and Game systems
- PUZZLES
- DVDs and Music CD's
- ► Homeschool Materials

Infant Gear

- ► Infant Accessories
 - Diaper bags, carriers, blankets, potty chairs, bath seats and tubs, bottles (new in package or without nipples), pacifiers (new in package only)
- ▶ Baby & Children's Furniture
 - ► Gliders, changing tables, bassinets, mattresses, toddler beds, tables/chairs, etc.
 - No Cribs (not allowed to resell cribs)
- ► Baby Equipment
 - ► High-chairs, strollers, jump-a-roos, bouncy seats, pack n' plays, etc.
 - No Car Seats (not allowed to resell car seats)
- Baby Bedding and Décor
 - Crib sets, quilts, artwork, mobiles, rugs, lamps, laundry hampers, bedrails and safety gates, etc.

Items NOT Accepted:

- ► Used undergarments
- ▶ Recalled Items
- ▶ Jewelry
- ► Rated "R" or "M" movies and games
- ► Stuffed animals of ANY KIND
- ► Liquids or Food
- ▶ Beanbags or Beanbag Chairs
- Party Supplies/Craft Supplies (Children's Craft Kits Only)
- Candles
- ► Holiday Decorations

Infant Items NOT Accepted:

- ► CAR SEATS
- ► CRIBS
- ▶ Bumpos without seat/safety belts (original belts, not added later)
- ► Used cloth diapers (covers only)
- ► Used Bottle nipples and used pacifiers
- ▶ Teething Toys
- ► Formula
- ► Baby Food
- ► Liquids/Creams

Supplies

- No dark colored paper or reds)
- ▶ Black and red pens
- ► Tagging gun





- ▶ Zip Ties
- ► Clear packing tape (Transparent household adhesive tape—such as Scotch tape—is not effective for this purpose.)
- ▶ Rubber bands
- ► Easy-Release Blue Painter's Tape





- ▶ Binder Clips (for hanging pants, skirts, shorts, capris when a clip hanger is not available)
- > Zip-top plastic storage bags (gallon- and quart-sized





Hangers

- ► Adult- or child-sized wire hangers or store hangers are preferred.
- ▶ For items 24m and smaller, thin plastic hangers (not tubular) are acceptable. We prefer clip hangers for bottoms if possible, if not attach with binder clips.
- ▶ Please do not hang large clothes on baby hangers. Do not hang baby clothes on large hangers. (Unless using binder clips a baby outfit onto large hanger)
- ► ABSOLUTELY NO THICK TUBULAR HANGERS ARE ALLOWED!

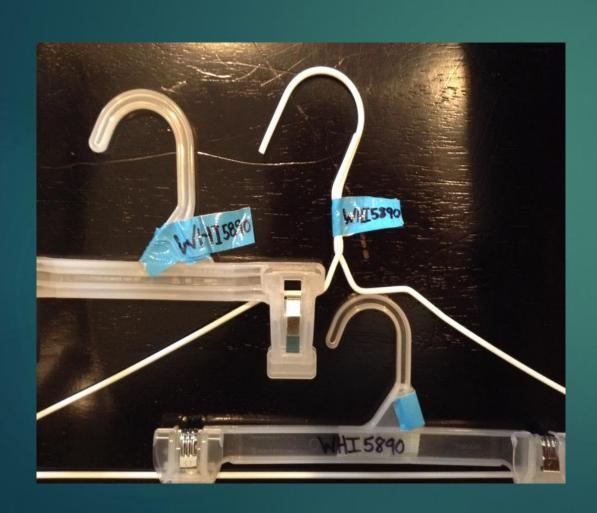









If you want your hangers back after the sale, please mark them by using colored duct tape or a mailing label folded over like a flag on the neck of the hanger.





Tagging Recap

- ▶ Print the "TAG TEMPLATE" on <u>CARD STOCK ONLY!</u>
 - ▶ Tags printed on regular paper will be rejected.
- ▶ In the upper left-hand corner of each card, write your consignor code.
- In the upper right-hand corner, write size
- In the center of the tag, write a brief description of the item-
 - ► Brand name and color
 - ► If it is a multi-piece item indicate how many pieces are included.
- Prices must be in 1.00 increments (e.g., \$3.00, \$4.00, \$5.00, etc.). NOTHING IS TO BE PRICED BELOW \$3.00!
 - ► (If you have several small items that are worth less than \$3, bundle them until the lot of items is worth \$3 or more. They can be bundled as an outfit on a hanger or in large zip lock bags for small toys, bibs, onesies, etc.)
- ▶ You may donate any unsold items to benefit charity by writing the capital letter "D" in the lower right-hand corner of the tag. These items will go to For Kids to be sold in their thrift store.

Half Price Saturday!!

- All items with tags filled out in black/blue will be sold at half price.
- ► Items with price written in red will NOT be sold at half price on the final day; shoppers will only purchase those items at your original asking price. SO, if you DON'T want certain items to be reduced on Saturday, use a red pen or red ink when filling out tags.







This is only a guideline!
Price too high and you
won't sell high quantity.
Price too low and you
won't earn as much!

Price:

Baby Equipment, Toys, Books, Games, Baby Bedding/Linens 30% of retail

Price a bit higher if the item is new with tags!

\$3 minimum

Bundle items if the value is below \$3!

Clothing

Bundles & Sets Sell Great!

Price at: \$3-\$5

Value
Brands
retail's less than \$12

Price at: \$4_\$7

Every Day
Brands
retail's less than \$18

Price at: \$5-\$10

Premium
Brands
retail's less than \$40

Price at: \$10-\$20 Boutique
Brands
retail's \$40 +

Value Brands

Classic Pooh George Garanimals Carters Circo Cherokee Faded Glory French Toast

Premium Brands

Stride Rite
Hanna Andersson
Mud Pie
Peaches 'N Cream
Gymboree
Children's Place
Gap
Nike

Every Day Brands

Disney
H&M
Jumping Beans
WonderKids
Old Navy
OshKosh
Arizona
Okie Dokie

Boutique Brands

Baby Nay Cach Cach Lands End Janie & Jack Isobella & Chloe Mini Boden Persnickity Kissy Kissy

thanks to thea Lana Sales for this listin

Attaching Your Tags On Clothes

- ► Clothing on hangers is limited to 200 pieces per consignor.
 - ➤ You may bring more clothing (on hangers, divided by gender/size) in a labeled tub and we will replenish if stock gets low. So pick your best 200 items.
- ► Tag the clothing, not the hanger!
- ▶ Make sure your clothing is hanging on the hanger facing the correct way!
 - Nhen you are looking at the front of the garment, the hook of the hanger should open to the left, like a question mark. If your clothing is on backwards, you will be asked to change it or it will be pulled from the racks.
- ► Tag through a size tag or through the left seam of the garment so that the tag may be easily seen by the shoppers.
- Safety pins should not be used!

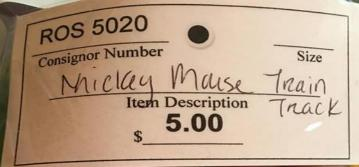




Attaching Tags on Items

- For toys & equipment, attach the price tag with clear packing tape. Make sure tags are securely attached to all items. If using clear tape on zip lock bags, make sure we can get our fingers under the tape to remove the tag.
 - ► Remember, this is how you get paid! We need the tag!
- ▶ Books and items that could be damaged with clear tape
 - ► Use painter's tape
 - Don't use painter's tape to secure or bundle items. Use string, curling ribbon, rubber bands, zip ties, zip lock gallon size bags.
- ▶ When bundling items with multiple pieces and parts, put the parts in a clear bag and reinforce the closure with clear packing tape so that children cannot get into the toys during the sale and scatter the parts. This happens frequently!
- ► Wrap puzzles in clear plastic wrap so that the shopper can see the puzzle, but the children cannot remove the pieces!





Place tape over the length of the tag.
Leaving two sides untaped so it can easily be pulled off!





