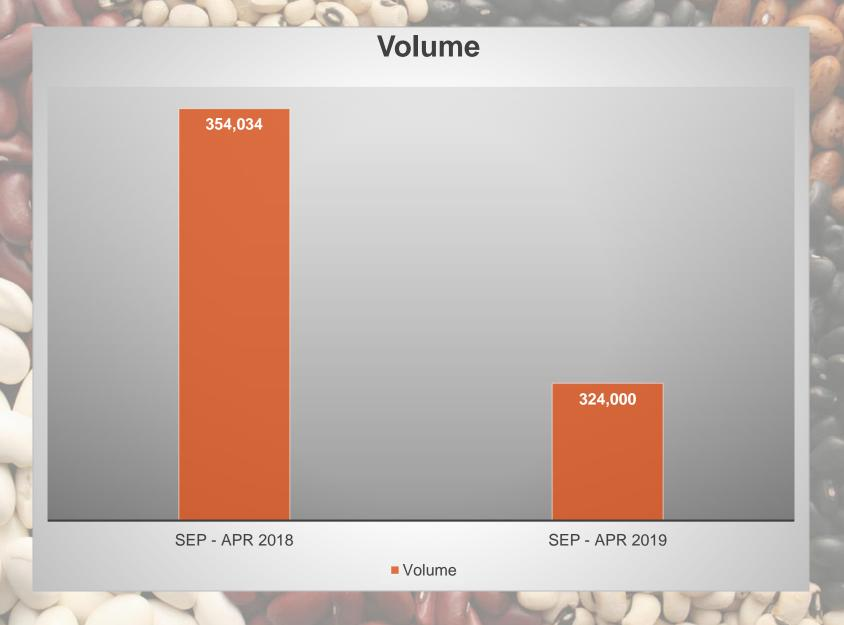


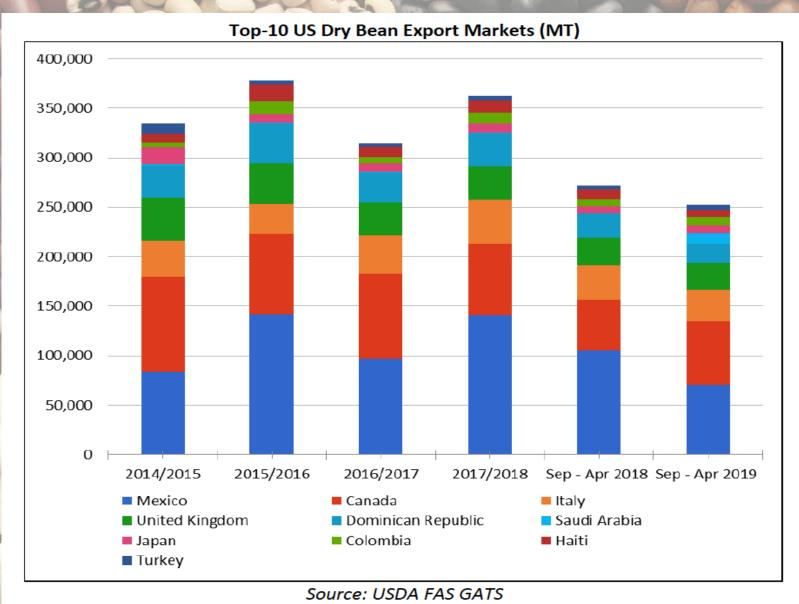
TURNING CHALLENGES INTO OPPORTUNITIES

REBECCA BRATTER
EXECUTIVE DIRECTOR

TOTAL GLOBAL DRY BEAN EXPORTS TO DATE



EXPORTS TO TOP TEN



BIGGEST CHALLENGES 2019 US/EU TRADE TENSIONS

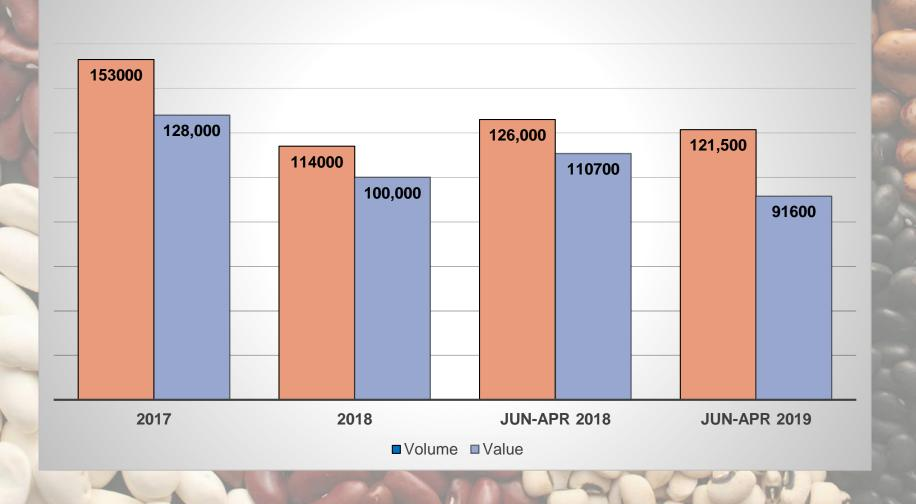




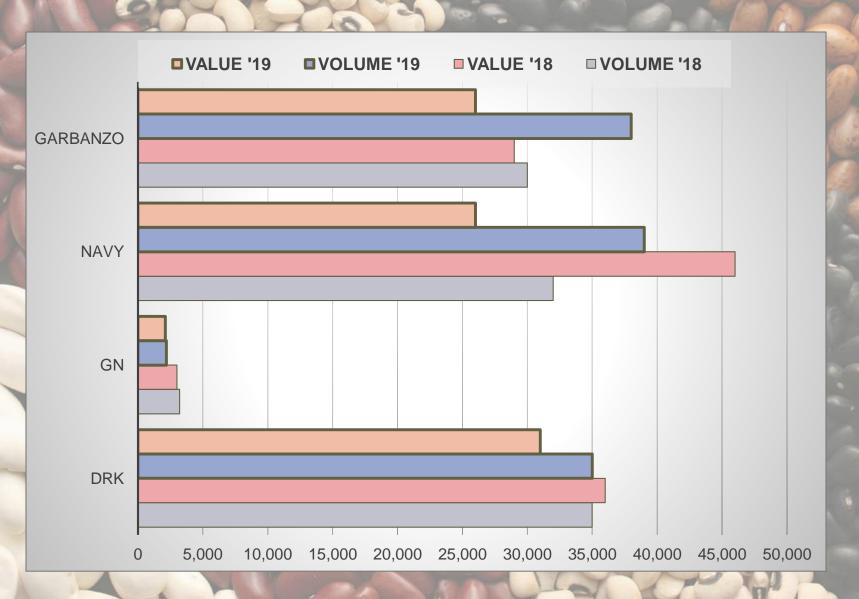


IMPACT ON EXPORTS





IMPACT ON SPECIFIC BEANS



STATUS OF US/EU TRADE TALKS

US-European Trade Talks Stall - Atlantic Council

https://www.atlanticcouncil.org/blogs/new-atlanticist/us-european-trade-talks-stall ▼
Jun 7, 2019 - **US-European Trade** Talks Stall. ... The **European** Union (**EU**) and the United States have, over the decades, built the world's most deeply integrated economic, **trade**, and investment relationship. Annually, the United States exports around \$575 billion in goods and services to the **EU**, and imports approximately \$684 billion.

US-EU Trade Talks May Be Doomed Before They Even Start | Fortune

https://fortune.com/2019/05/07/us-eu-trade-talks-agriculture/ ▼

May 7, 2019 - **U.S.** and **EU** trade negotiators are meeting this week in Washington, ... The biggest problem facing the fresh **trade negotiations** is that of food.

EU-US TRADE TALKS | Legislative train schedule | European ...

www.europarl.europa.eu/legislative-train/theme-a...trade.../file-eu-us-trade-talks ▼
Meanwhile in January 2019 the United States Trade Representative (USTR) published negotiating objectives for **US-EU trade negotiations**. The US objectives ...

United States - Trade - European Commission

ec.europa.eu > Home > Trade > Policy > Countries and regions ▼

May 7, 2019 - Either the **EU** or the **US** is the largest **trade** and investment partner for almost all other countries in the global economy. The **EU** and the **US** ...

It's 'complicated to negotiate with the EU', Wilbur Ross says - CNBC.com

https://www.cnbc.com/.../its-complicated-to-negotiate-with-the-eu-wilbur-ross-says.ht... ▼
Jun 17, 2019 - The United States is finding it difficult to **negotiate trade** with the **European** Union, **U.S.**Commerce Secretary Wilbur Ross told CNBC Monday.

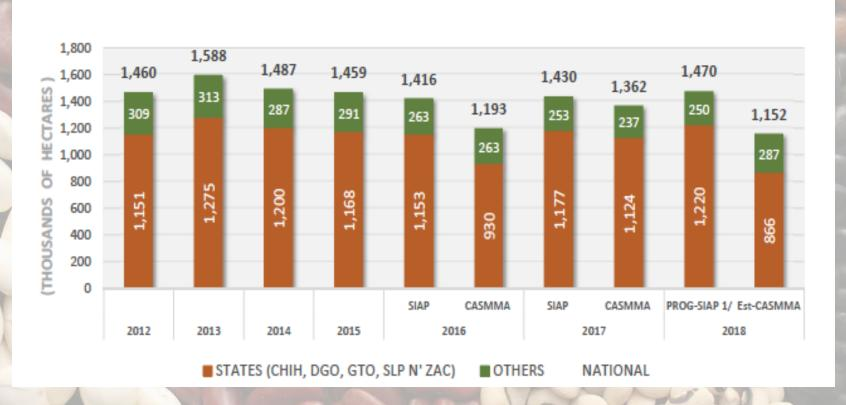
EU backs start of trade talks with US | News | DW | 15.04.2019

https://www.dw.com/en/eu-backs-start-of-trade-talks-with-us/a-48327245-0 ▼

The European Union can now begin trade negotiations with the United States after its member states

MEXICO - USMCA & DOMESTIC PRODUCTION

2012-2018 MEXICO'S DRY BEAN PLANTING - SPRING-SUMMER CYCLE



MEXICO – USMCA & DOMESTIC PRODUCTION

MEXICO'S DRY BEAN PRODUCTION ESTIMATES INCLUDING FALL-WINTER AND SPRING-SUMMER CYCLES / HISTORIC 2014-2017 / PROJECTIONS 2017-2018

			VARIATION 2018/2017 (%)						
CYCLE/STATE	2014	2015	2016		20	17	EST- SIAP	EST-SIAP 2018	EST-SIAP 2018
	2014		SIAP	CASMMA	SIAP	CASMMA	2018 ^{1/}	/2017 SIAP	/2017 CASMMA
SPRING-SUMMER	₹								
Chihuahua	124,752	95,247	102,225	83,898	87,166	62,710	98,179	12.6	56.6
Durango	192,158	96,126	124,574	101,082	129,492	95,826	144,169	11.3	50.4
Guanajuato	55,738	53,036	52,300	53,661	46,676	50,709	57,334	22.8	13.1
San Luis Potosí	59,069	41,371	24,425	27,599	41,387	35,233	55,867	35.0	58.6
Zacatecas	355,882	233,033	386,690	266,796	400,356	325,390	405,404	1.3	24.6
Others	190,660	184,483	182,120	176,101	175,875	155,349	194,220	10.4	25.0
SUB-TOTAL	978,258	703,296	872,334	709,138	880,952	725,218	955,173	8.4	31.7
FALL-WINTER									
Sinaloa	161,520	84,578	95,497	84,578	157,720	116,086	173,266	9.9	49.3
Nayarit	54,623	26,551	51,344	51,344	60,109	60,107	79,255	31.9	31.9
Others	79,204	81,389	72,587	72,585	85,088	81,464	85,055	0.0	4.4
SUB-TOTAL	295,348	192,518	219,428	208,507	302,917	257,657	337,576	11.4	31.0
TOTAL	1,273,606	895,814	1,091,762	917,645	1,183,868	982,875	1,292,749	9.2	31.5

Cassma: Consultant

Siap: Agri Food and Fishery Information Service 1/Preliminary production FW 2017/2018 closure and SS-2018 (SIAP) Programmed Production

MEXICO GLIMPSE OF 2019

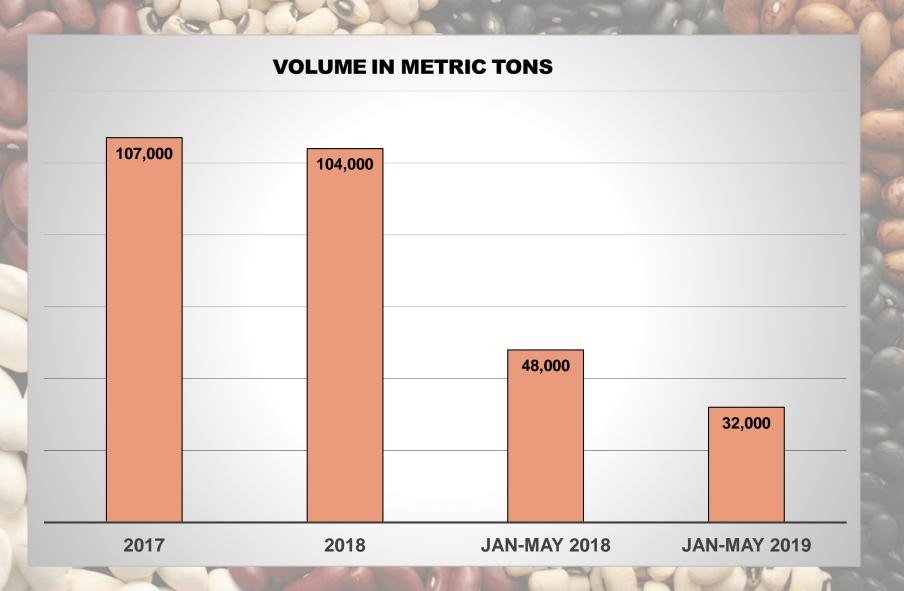
SPRING-SUMMER		TARES			
MEXICO BEAN CROP	2015	2016	2017	2018	2019 INTENTION
Zacatecas	608,288	622,082	629,563	658,501	662,52
Durango	254,676	253,974	246,789	250,324	253,03
Chihuahua	133,013	129,151	129,177	119,750	109,20
Chiapas	74,055	73,200	73,432	70,602	72,74
San Luis Potosi	115,626	128,837	118,475	116,317	115,26
Guanajuato	89,209	80,958	77,569	75,319	69,95
Other States	229,325	239,894	210,274	179,223	182,72
Total	1,504,192	1,500,767	1,485,279	1,470,036	1,465,4
SPRING-SUMMER	PLA	NTED HECTARES			
MEXICO BEAN CROP	2015	2016	2017	2018	2019
Zacatecas	560,000	614,082	639,518	660,278	
Durango	246,000	244,686	245,415	220,336	
Chihuahua	125,000	123,059	112,556	98,578	
Chiapas	73,098	73,276	71,426	70,071	
San Luis Potosi	116,000	97,029	110,144	113,627	
Guanajuato	82,000	74,153	65,436	70,112	
Other States	236,595	189,978	183,981	169,027	
Total	1,438,693	1,416,263	1,428,476	1,402,029	
SPRING-SUMMER	PR	ODUCTION MT			
MEXICO BEAN CROP	2015	2016	2017	2018	2019 expected production
Zacatecas	290,213	387,824	400,886	421,773	406,3
Durango	111,878	124,606	129,372	101,231	126,6
Chihuahua	95,247	101,982	87,548	85,538	99,3
Chiapas	35,971	40,913	39,751	39,794	39,1
San Luis Potosi	41,371	24,220	41,328	28,017	46,3
Guanajuato	53,036	52,131	40,508	49,883	50,0
Other States	147,327	143,324	137,753	126,117	137,3
Total	775,043	875,000	877,146	852,353	905,1

MEXICO BEAN IMPORT TRENDS

2019 January - May Mexico's Accumulated Dry Bean Definitive Imports - All Countries									
DESCRIPTION			COUNTRY OF ORIGIN	VOLUME IN KILOGRAMS	VOLUME METRIC TONS	COMMERCIAL VALUE (USD)			
White beans Except for planting 0713.33.02		Kg	CANADA						
White beans Except for planting	0713.33.02	Kg	USA	3,278,619.00	3,278	\$2'357,509.00			
						\$2'357,509			
Black beans except for planting	0713.33.03	Kg	CANADA	3,941,338.00	3,941	\$3'204,342			
Black beans except for planting	0713.33.03	Kg	USA	23,590,631.00	23,590	\$16'170,904			
						\$19'375,046			
The rest of the beans (pintos and other)	0713.33.99	Kg	CANADA	948,,903	949	1'039,706			
The rest of the beans (pintos and other)	0713.33.99	Kg	USA	13,157,250.00	13,157	\$9'963,083			
						\$11'002,789			
	GRAND TOTA	1	43,967,838.00	43,968	\$32'734,614				

SOURCE: SIAP-SAGARPA WITH IMPORTS DATA FROM THE MEXICAN TAX REVENUE SERVICE

MEXICO DRY BEAN IMPORTS



PASSAGE OF USMCA

July 10, 2019

The Honorable Nancy Pelosi Speaker of the House U.S. House of Representatives Washington, DC 20515

The Honorable Kevin McCarthy Minority Leader U.S. House of Representatives Washington, DC 20515 The Honorable Mitch McConnell Majority Leader U.S. Senate Washington, DC 20510

The Honorable Chuck Schumer Minority Leader U.S. Senate Washington, DC 20510

Dear Speaker Pelosi, Leader McConnell, Leader McCarthy, Leader Schumer:

On behalf of America's 2.5 million farmers and all Americans involved in the food and agriculture supply chains -- we are writing to urge you to quickly pass the United States—Mexico—Canada Agreement (USMCA) signed by the three countries' leaders more than six months ago.

Each day without action on USMCA is another day of uncertainty for American farmers and our rural communities.

Each year, U.S. food and ag industries export \$20.5 billion in goods to Canada and \$18.6 billion to Mexico. Those dollars are what keep our farms and manufacturing facilities open. Those dollars are the backbone of our rural communities supporting Main Street USA.

CHINA TRADE WAR/DISPUTE

Top Markets for U.S. Agricultural Exports in 2017

Canada \$20.5 billion China \$19.6 billion Mexico \$18.6 billion Japan \$11.9 billion
European Union \$11.5 billion
South Korea \$6.9 billion



Website: www.fas.usda.gov Twitter: @USDAForeignAg

United States Department of Agricult Foreign Agricultural Sen

Top Markets for U.S. Agricultural Exports in 2018

Canada \$20.7 billion
Mexico \$19.0 billion
European Union \$13.5 billion

Japan \$12.9 billion China \$9.2 billion South Korea \$8.3 billion



www.fas.usda.gov @USDAForeignAg



CHINA DRY BEAN EXPORT OUTLOOK

China's Dry Bean Exports to South and Central America & Caribbean (MT)

china 5 by bean Exports to South and Central America & Caribbean (ivi)									
	2014/2015	2015/2016	2016/2017	2017/2018	Sep 17 -	Sep 18 -	%Change		
					May 18	May 19			
World	378,468	403,171	293,821	246,613	216,656	141,051	-34.9%		
Cuba	10,150	27,294	46,000	30,000	30,000	25,000	-16.7%		
Costa Rica	22,628	22,772	4,939	14,405	14,265	10,263	-28.1%		
Venezuela	15,026	10,472	28,958	6,833	508	3,046	499.6%		
Peru	5,124	9,564	1,000	4,333	4,093	2,524	-38.3%		
Brazil	15,484	64,901	30,745	424	176	726	313.6%		
Chile	877	2,015	170	455	455	441	-3.0%		
Guinea	0	96	96	193	168	145	-13.7%		
Panama	170	435	219	190	161	87	-46.0%		
Guatemala	741	2,893	930	589	589	0	-100.0%		
Haiti	1,424	1,149	348	124	100	0	-100.0%		
El Salvador	4,510	4,620	0	0	0	0	0.0%		
Colombia	2,326	5,176	0	1,309	1,188	0	-100.0%		

Source: Global Trade Atlas

OTHER TRADE ISSUES

FULL TRADE AGREEMENT IMPLEMENTATION

DR-CAFTA Dry Bean Tariff Schedule for the DR, 2012-2020

	2012	2013	2014	2015	2016	2017	2018	2019	2020
TRQ Quantity, MT	11,900	12,480	13,040	13,600	14,160	14,720	15,280	15,840	unlimited
Over-Quota Duty	47.4%	41.5%	35.6%	29.6%	23.7%	17.8%	11.8%	5.9%	0%
Safeguard Trigger, MT	27,416	28,704	29,992	31,280	32,568	33,856	35,144	36,432	N/A
Over-Safeguard Duty	78.6%	77.1%	75.6%	74.1%	56.3%	53.4%	50.4%	47.4%	0%

TRADE MITIGATION PROGRAM

TRANCHE ONE

\$12 BILLION

\$10 billion in MFP

\$1.2 billion food purchase and distribution

\$200 million in Global Market Development

\$1.4 million to USDBC

TRANCHE TWO

\$16 BILLION

\$14.5 billion in MFP

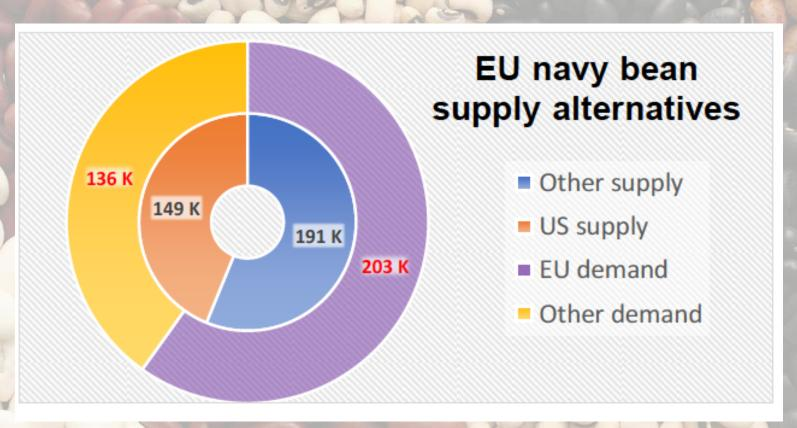
\$1.4 billion in food purchase

\$ 100 million in Global Market Development

\$615,000 to USDBC

USDBC RESPONSE - ADVOCACY

KEEPING UP IN THE EU



Source: Fairman International



NEW MARKET SCOPING – UK POST BREXIT



TELEGRAPH.CO.UK

Boost for Boris Johnson as 10 Labour MPs say they will back no deal Brexit

NEW MARKET SCOPING – BACK TO BRAZIL - ANUFOOD









SOUTHEAST ASIA – VIBRANT AND GROWING – FOOD & HOTEL VIETNAM





STEPPING UP SOCIAL MEDIA -TURKEY



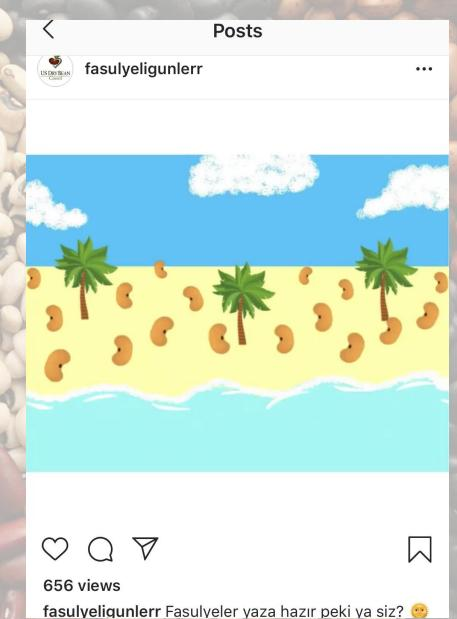
Sağlık Beslenme - Yemek Tarifleri - USDBC Hakkında - Ürünler -



STEPPING UP SOCIAL MEDIA – TURKEY



June 4 - See Translation



SOCIAL MEDIA - COLOMBIA



Liked by ellen.levinson and 21 others

todoconfrijol ¡Atención #medellin! Pronto estaremos en un súper evento GRATUITO donde podrás aprender recetas innovadora. ¿Estás en... more



SOCIAL MEDIA - BRAZIL





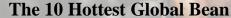
GLOBAL INITIATIVES



WORLD PULSES DAY 2020 "U.S. Beans Around the World" | Culinary Campaign









Global Culinary Influencers Campaign

They Draw and Cook Contest

Syndicated Media

GLOBAL INITIATIVES – WORLD PULSES DAY 2020

PAGE

2. Explore the "Bean-efits" of U.S. Dry Beans | Nutrition Campaign



Retail Sampling with RDs



Nutrition Toolkit in 3+ Languages

FLM HARVEST





GLOBAL BUYERS CONFERENCE





twitter.



FOR MORE INFORMATION PLEASE REACH OUT TO ME AT:

REBECCA@USDRYBEANS.COM

OR GO TO:

WWW.USDRYBEANS.COM

THANK YOU