HOME BUDGET DASHBOARD GUIDE

4.0 - 3/9/24







GUIDE OVERVIEW

These tools are designed to be easy to use, with minimal inputs from you, and many outputs from us. Follow each tool guide closely. There are normally only a few true steps within the guide, but the rest is information to help you along the way.

GUIDE LEGEND

GUIDE POINTERS

NEED TO KNOW

NICE TO KNOW

FOR THOSE READY TO JUMP IN QUICKLY

YOU CAN SKIP
AND COME
BACK



USER INPUTS

INPUT BOX

DROP DOWN MENU

REVISION INFORMATION

Latest Home Budget
Dashboard Revision: 4.0

PASSWORD

- Tabs are locked to prevent accidental formula errors. Password: "swc"
- Use with discretion. Formulas and setups are extremely complex.

1 - GETTING STARTED



5,500.00

THIS JOURNEY BEGINS WITH FILLING OUT THE DASHBOARD

Choose Your Currency

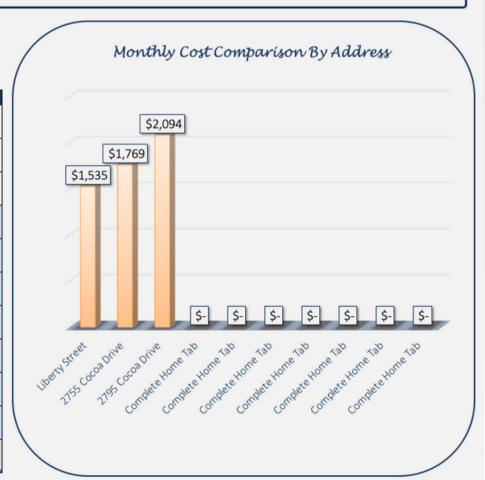
HOME BUDGET & BUYING GUIDE

USD

Dashboard	Highest Monthly Cost	\$ 2,094	
Results	Lowest Monthly Cost	\$ 1,535	

Dashboard Inputs

Home Tab Name	Home Description	Mortgage	Monthly Cost	% rake Home
CurrentHome	Liberty Street	\$ 1,435	\$ 1,535	27.9%
NewHome1	2755 Cocoa Drive	\$ 1,388	\$ 1,769	32.2%
NewHome2	2795 Cocoa Drive	\$ 1,728	\$ 2,094	38.1%
NewHome3	Complete Home Tab	Add New Home Tab	Add New Home Tab	Add New Home Tab
NewHome4	Complete Home Tab	Add New Home Tab	Add New Home Tab	Add New Home Tab
NewHome5	Complete Home Tab	Add New Home Tab	Add New Home Tab	Add New Home Tab
NewHome6	Complete Home Tab	Add New Home Tab	Add New Home Tab	Add New Home Tab
NewHome7	Complete Home Tab	Add New Home Tab	Add New Home Tab	Add New Home Tab
NewHome8	Complete Home Tab	Add New Home Tab	Add New Home Tab	Add New Home Tab
NewHome9	Complete Home Tab	Add New Home Tab	Add New Home Tab	Add New Home Tab
Average		\$ 1,517	\$ 1,799	32.7%



Current Monthly Take Home Pay

COPYRIGHT © 2023 [SpreadWiseCo LLC]. ALL RIGHTS RESERVED.



2 - DASHBOARD



THE DASHBOARD TABLE
AND CHARTS WILL
POPULATE AUTOMATICALLY

SET YOUR CURRENCY TYPE

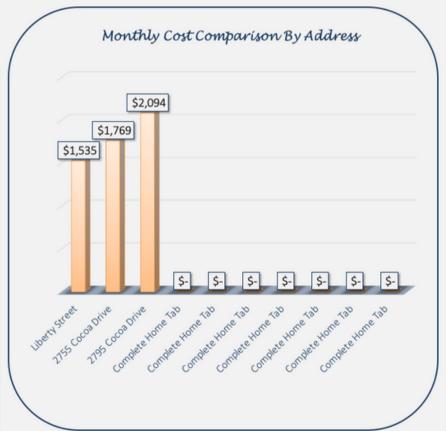
**OPTIONAL
SET YOUR CURRENT
MONTHLY TAKE HOME

HOME BUDGET & BUYING GUIDE

Dashboard Inputs Choose Your Currency USD Current Monthly Take Home Pay \$ 5,500.00

Dashboard	Highest Monthly Cost	\$ 2,094	
Results	Lowest Monthly Cost	\$ 1,535	

Home Tab Name	Home Description	Mortgage Monthly Cost		% Take Home
CurrentHome	Liberty Street	\$ 1,435	\$ 1,535	27.9%
NewHome1	2755 Cocoa Drive	\$ 1,388	\$ 1,769	32.2%
NewHome2	2795 Cocoa Drive	\$ 1,728	\$ 2,094	38.1%
NewHome3	Complete Home Tab	Add New Home Tab	Add New Home Tab	Add New Home Tab
NewHome4	Complete Home Tab	Add New Home Tab	Add New Home Tab	Add New Home Tab
NewHome5	Complete Home Tab	Add New Add New Home Tab Home Tab		Add New Home Tab
NewHome6	Complete Home Tab	Add New Home Tab	Add New Home Tab	Add New Home Tab
NewHome7	Complete Home Tab	Add New Home Tab	Add New Home Tab	Add New Home Tab
NewHome8	Complete Home Tab	Add New Add New Home Tab Home Tab		Add New Home Tab
NewHome9	Complete Home Tab	Add New Home Tab	Add New Home Tab	Add New Home Tab
Average		\$ 1,517	\$ 1,799	32.7%



COPYRIGHT © 2023 [SpreadWiseCo LLC]. ALL RIGHTS RESERVED.



3 - CURRENT HOME



FINANCING DETAILS

MONTHLY INSURANCE COST

- PMI
- HMI
- FLOOD

CURRENT ANNUAL PROPERTY TAXES

**OPTIONAL INFO

MONEY OWED, AND ESTIMATED RESALE VALUE

TOTAL COST OF		4 405 63		Choose Your Currency		USD	
Total Monthly Mortgage Payment Home Cost / Year	\$	1,435.02 18,424.29		CURRENT HO	ME ADDI	DECC	
Home Cost / Month	÷	1,535.36			CURRENT HOME ADDRESS Liberty Street		
% of Montaly Take Home	7	27.92%		Liberty	Sileet		
70 OF WORLD TAKE HOME		27.5270		HOA	FEES		
FINANCIN	G			Annual HOA Fee	\$	250	
Original Amount Borrowed	\$	180,000.00		Monthly HOA Fee	\$	20	
Annual Percentag Rate (APR)		6.00%		,			
Loan Term (Months)		360		ESSENTIA	L UTLITIE	S	
Monthly Payment Excluding Escrow	\$	1,079.19		Monthly Electric Cost	\$	200	
Annual Payment Cost	\$	12,950.29		Monthly Natural Gas Cost	\$	40	
				Monthly Water / Sewer Cost	\$	40	
INSURANC	}			Monthly Trash / Recycling Cost	\$	12	
nual Private Mortgage Insurance Cost	\$	960.00		Total Annual Utility Cost	\$	144	
Monthly PMI Cost	\$	80.00	Yes				
Annual Home Owner's Insurance Cost	\$	1,600.00		MAINTENANCE	& OTHER	RFEES	
Monthly HMI Cost	\$	133.33	Yes	Annual Landscaping Cost	\$	900	
Annual Flood Insurance Cost	\$	360.00		Monthly Landscaping Cost	\$	75	
Monthly FI Cost	\$	30.00	Yes	Annual AC Maintenance Cost	\$	160	
Total Monthly Insurance Cost	\$	213.33		Monthly AC Maintenance Cost	\$	13	
				Other Annual Cost	\$		
PROPERTY T	AXES			Other Monthly Cost	\$		
Annual Property Tax Cost	\$	1,100.00					
Monthly Tax Cost	\$	91.67	Yes				
Remaining Loan Balance	ţ	10,000					
Estimated Resale Value	\$	225,000		**INCLUDE IN TOTAL MOR	IGAGE PA	YMENT, CELL C4	
Net Equity	\$	215,000					

• Built With

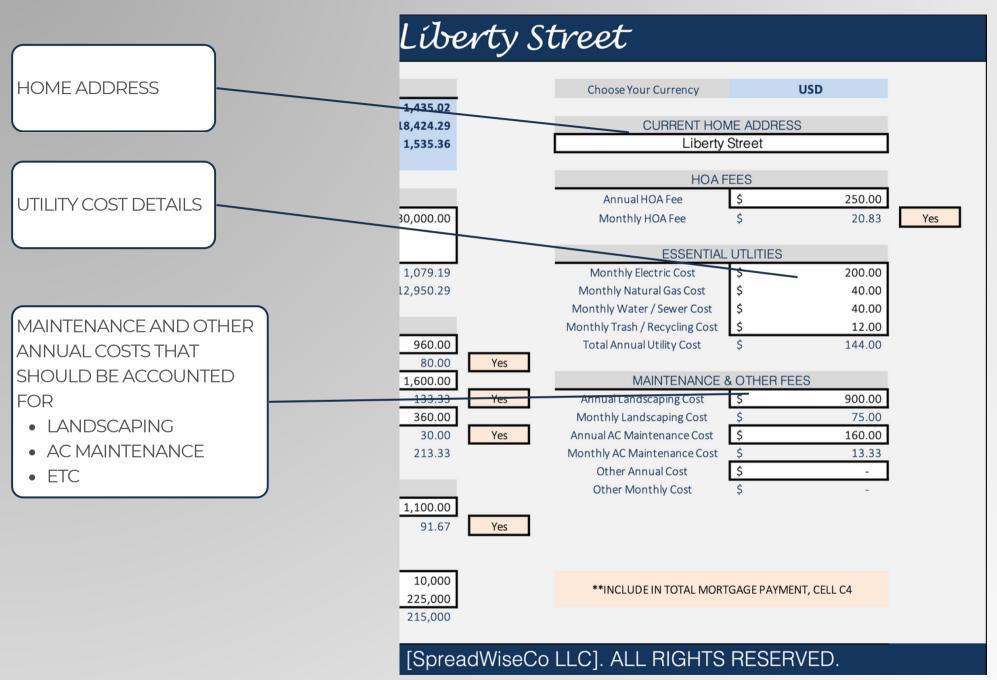
Microsoft Excel

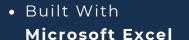
COPYRIGHT

2023 [SpreadWiseCo LLC]. ALL RIGHTS RESERVED.

4 - CURRENT HOME







5 - NEW HOMES

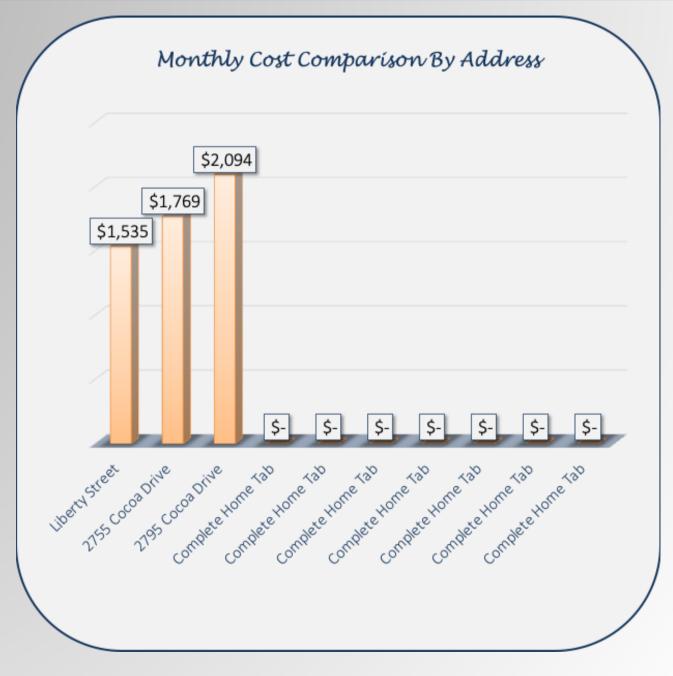


REPEAT THE SAME STEPS FOR ANY NEW HOMES YOU ARE CONSIDERING PURCHASING

6 - DASHBOARD RESULTS



SEE A SIDE BY SIDE COMPARISON OF EACH HOME, SHOWN AS AN ACTUAL MONTHLY COST!

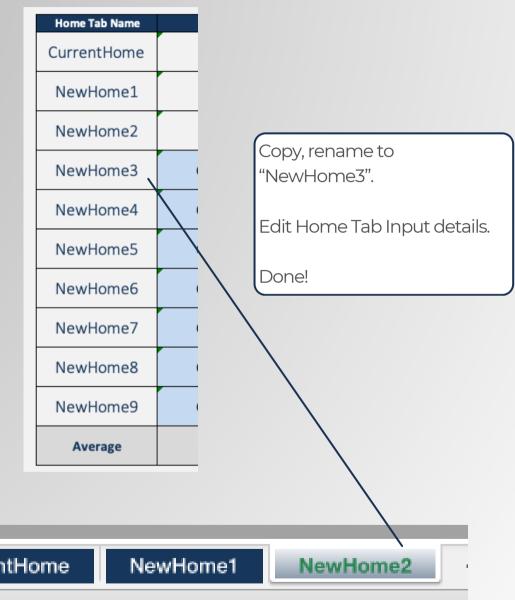


8 - ADDING MORE HOME TABS



THIS IS REALLY EASY!

- SELECT A CAR TAB
 - RIGHT CLICK ON THE TAB AND MAKE A COPY
 - RENAME THE TAB FOR THE NEXT. TAB NUMBER BASED ON YOUR DASHBOARD TABLE
 - REPEAT FOR UP TO A TOTAL OF 10 **HOME TABS**



HBBGAbout

Dashboard

CurrentHome

IMPORTANT

*The contents of your purchase are for informational purposes only. SpreadWiseCo LLC is not liable to any person or entity for harm, damages, loss, claims, costs, or any other liabilities with regards to personal use of the spreadsheet templates and guides.

*All materials included in this purchase are for personal use only. The templates, designs, and setups are SpreadWiseCo LLC Copyright, and cannot be distributed, sold, duplicated, reproduced, or used in any form without the written consent of the author.