# REALTOR DASHBOARD GUIDE

5.0 - 11/13/24







# ABOUT THIS GUIDE

These tools are designed to be easy to use, with minimal inputs from you, and many outputs from us. Follow each tool guide closely. There are normally only a few true steps within the guide, but the rest is information to help you along the way.

# **GUIDE LEGEND**

# GUIDE POINTERS

NEED TO KNOW

NICE TO KNOW

# FOR THOSE READY TO JUMP IN QUICKLY

YOU CAN SKIP
AND COME
BACK

DON'T SKIP!

# TOOL USER INPUTS

INPUT BOX

DROP DOWN MENU

# \*\*PASSWORD

- The file password is included in the first tab of your workbook.
- Use with discretion. Formulas and setups can be extremely complex, even for the most savvy spreadsheet users.

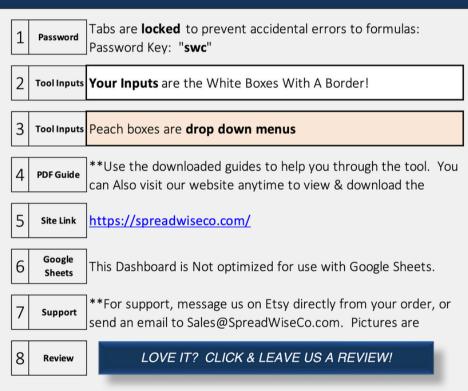
## **ABOUT TAB**

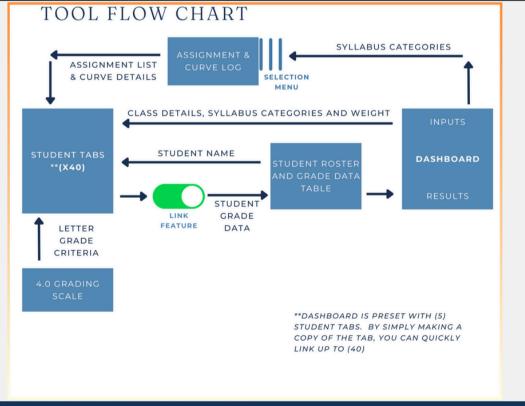


THERE IS AN ABOUT TAB IN EVERY WORKBOOK THAT INCLUDES IMPORTANT INFORMATION ABOUT YOUR DASHBOARD, AND USEFUL LINKS.

WE PROVIDE A HIGH LEVEL FLOW
CHART FOR EVERY TOOL FOR A QUICK
REFERENCE OF HOW IT ALL WORKS!

# STUDENT GRADEBOOK AND ASSIGNMENT DASHBOARD REVISION: 4.5





COPYRIGHT © 2023 [SpreadWiseCo LLC]. ALL RIGHTS RESERVED

# PRODUCT SPECIFICATIONS



### **BUILT WITH**



Microsoft Excel 365

### **COMPATABILITY**



All Microsoft Excel Versions



Not Compatible with Google Sheets

### **PRODUCT GUIDES**



Detailed PDF Guide



Detailed Tool Flow Chart

### **VIDEO TUTORIALS**



Not Yet Available

### **\$USD CURRENCY**

€EUR Four Integrated £GBP Currencies

### **TABS**

- About & Flow Chart
- Dashboard
- Property Data Table
- Market Prep / To-Do List
- Offer Review
- Property Tabs \*\*(x25)

\*\*Dashboard is preset with (3) property tabs. By simply making a copy of the tab, you can quickly link up to (25).

LEARNING & SETUP TIME

15MIN

30MIN

45MIN

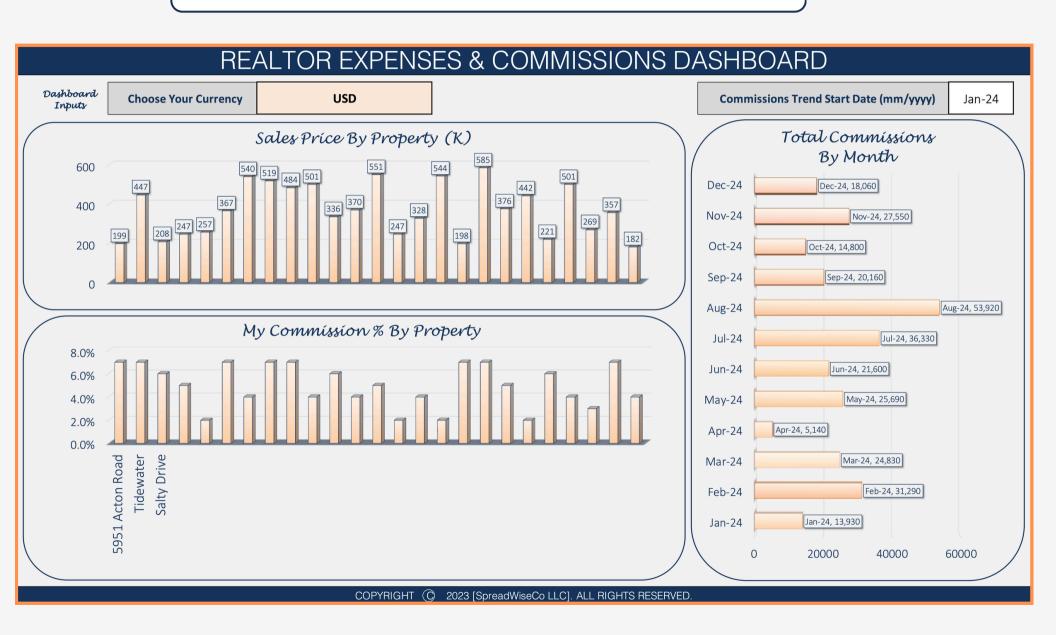
1HR

2HR

# 1 - GETTING STARTED



THIS JOURNEY BEGINS WITH THE DASHBOARD



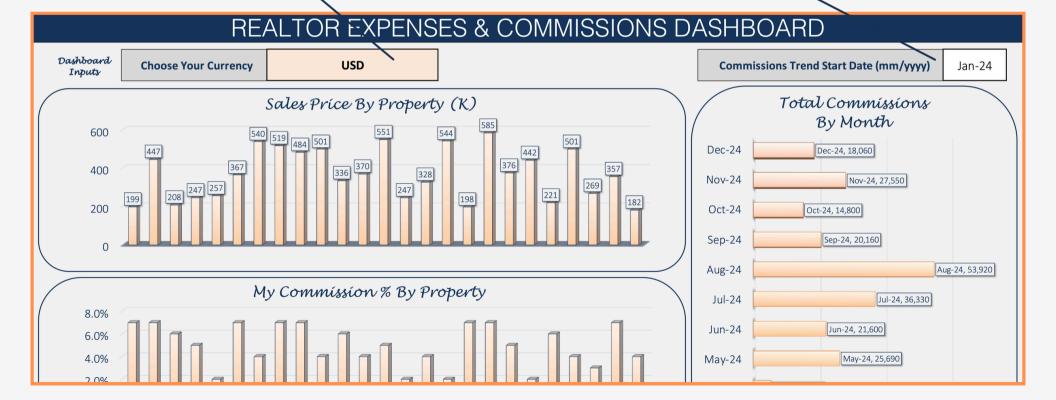
# 2 - DASHBOARD INPUTS



SELECT YOUR CURRENCY

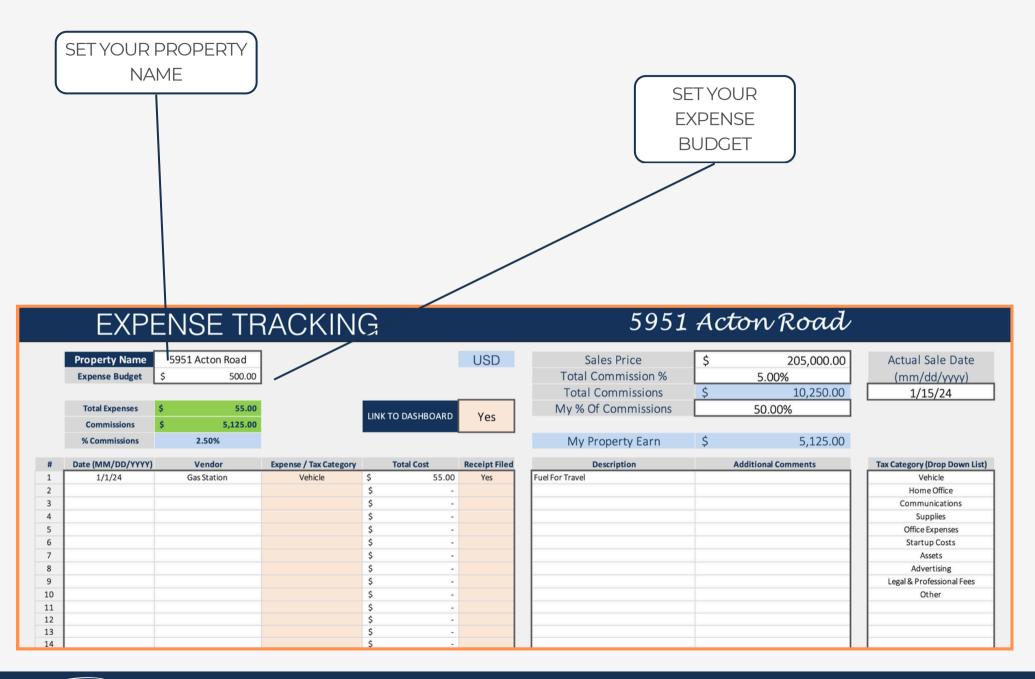
THIS WILL SET THE CURRENCY FOR THE ENTIRE WORKBOOK

SET YOUR STARTING MONTH FOR YOUR 12 MONTH COMMISSIONS TREND GRAPH



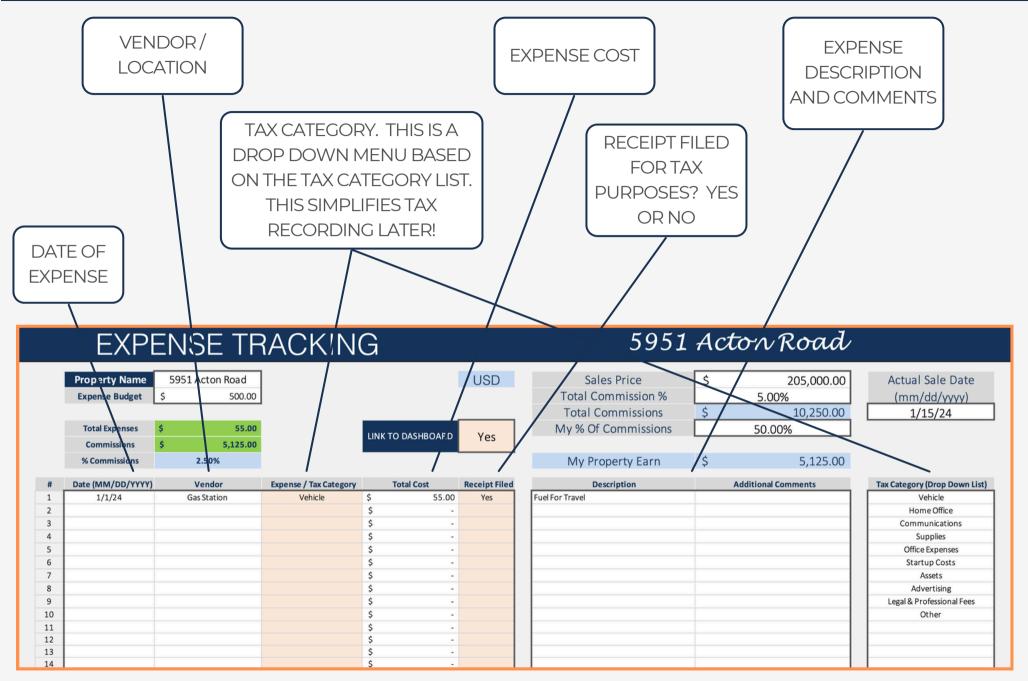
# 3 - EXPENSE TRACKING





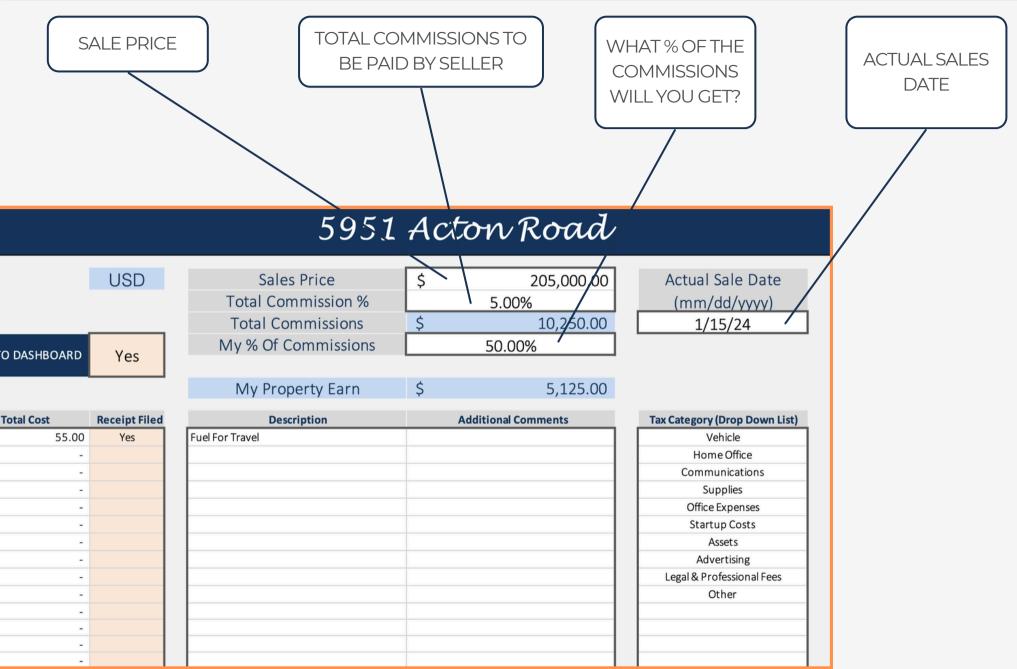
# 4 - EXPENSE TRACKING





# 5 - COMMISSION TRACKING

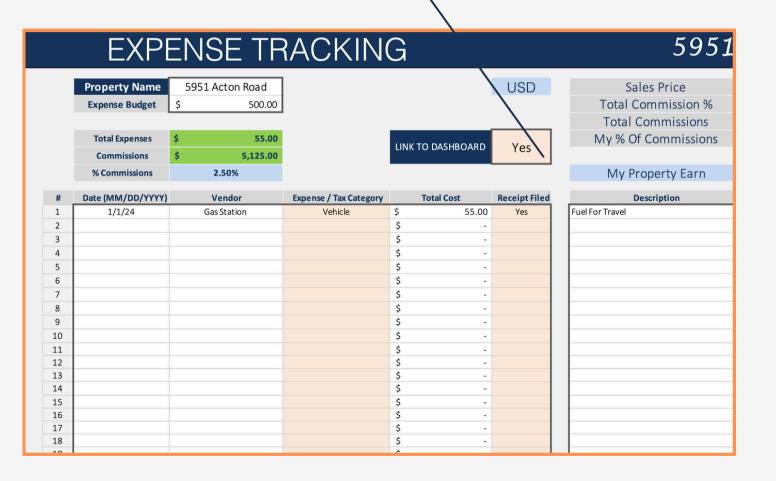




# 6 - DASHBOARD LINK



THE DASHBOARD LINK ALLOWS YOU QUICKLY DISCONNECT/CONNECT A PROPERTY EXPENSES AND COMMISSIONS FROM YOUR OVERALL DASHBOARD.



# 7 - TO-DO LIST



WE HAVE A BUILT IN TO-DO LIST TO HELP YOU STAY ORGANIZED. SET UP YOUR LIST, THEN PRINT FOR ON-THE-GO TRACKING!

### MARKET PREPARTION & PROPERTY TO-DO LIST

5951 Acton Road

To - Do	Due Date (mm/dd/yyyy)	Responsible	Comments & Details
Closing	11/1/24	Seller Agent	
Follow Up, Thank You Card for Buyer/Seller	11/7/24	Seller Agent	

COPYRIGHT © 2023 [SpreadWiseCo LLC]. ALL RIGHTS RESERVED.

# 8 - OFFER REVIEW AND ASSESSMENT

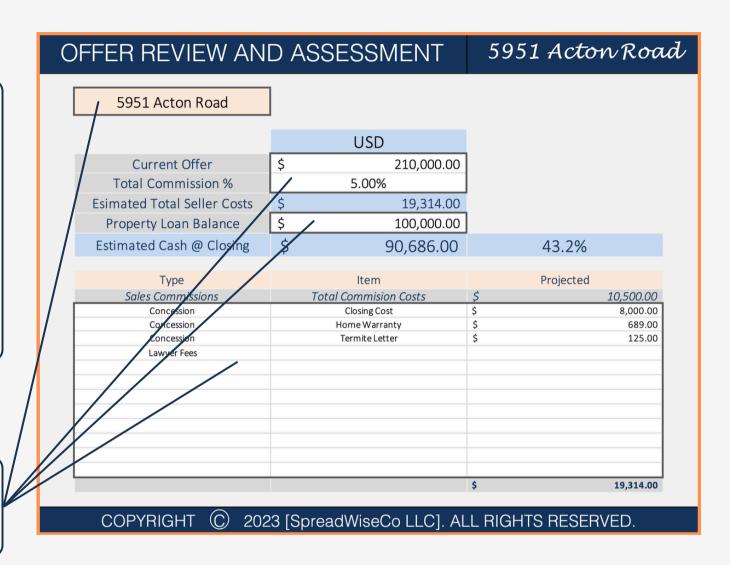


SELLER WANTS TO KNOW THEIR POSSIBLE CASH BEFORE LISTING?

NEED TO REVIEW AN OFFER WITH THE SELLER?

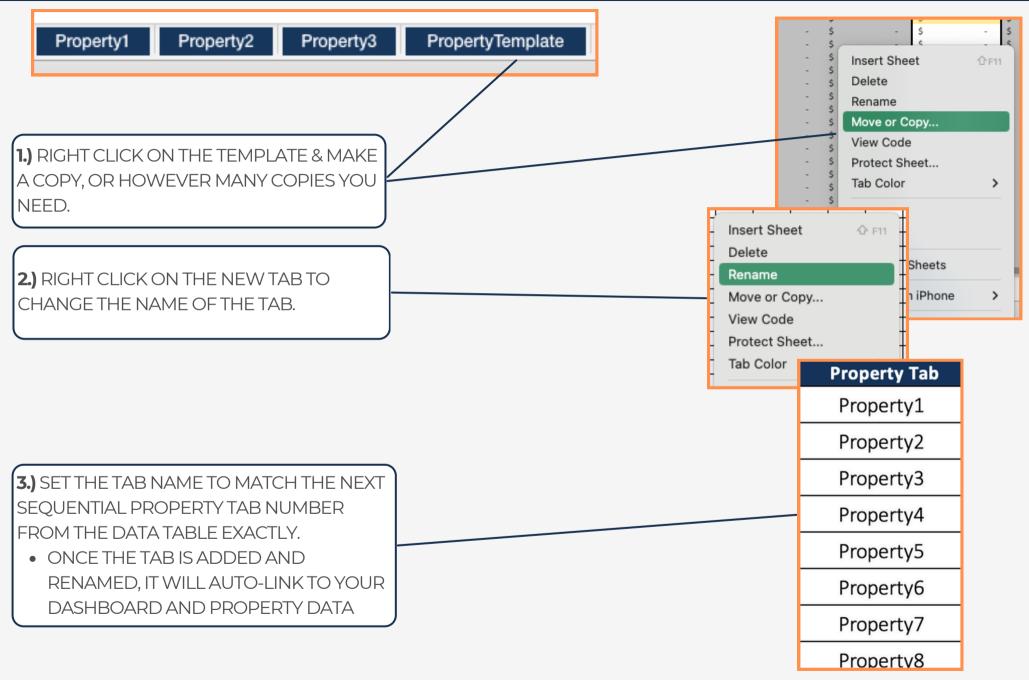
THIS IS A GREAT TOOL TO HAVE READILY ON HAND!!

SELECT THE PROPERTY, FILL OUT THE DETAILS, AND PRINT/EMAIL!



# 8 - ADDING PROPERTY TABS





# IMPORTANT

\*The contents of your purchase are for informational purposes only. SpreadWiseCo LLC is not liable to any person or entity for harm, damages, loss, claims, costs, or any other liabilities with regards to personal use of the spreadsheet templates and guides.

\*All materials included in this purchase are for personal use only. The templates, designs, and setups are SpreadWiseCo LLC Copyright, and cannot be distributed, sold, duplicated, reproduced, or used in any form without the written consent of the author.