
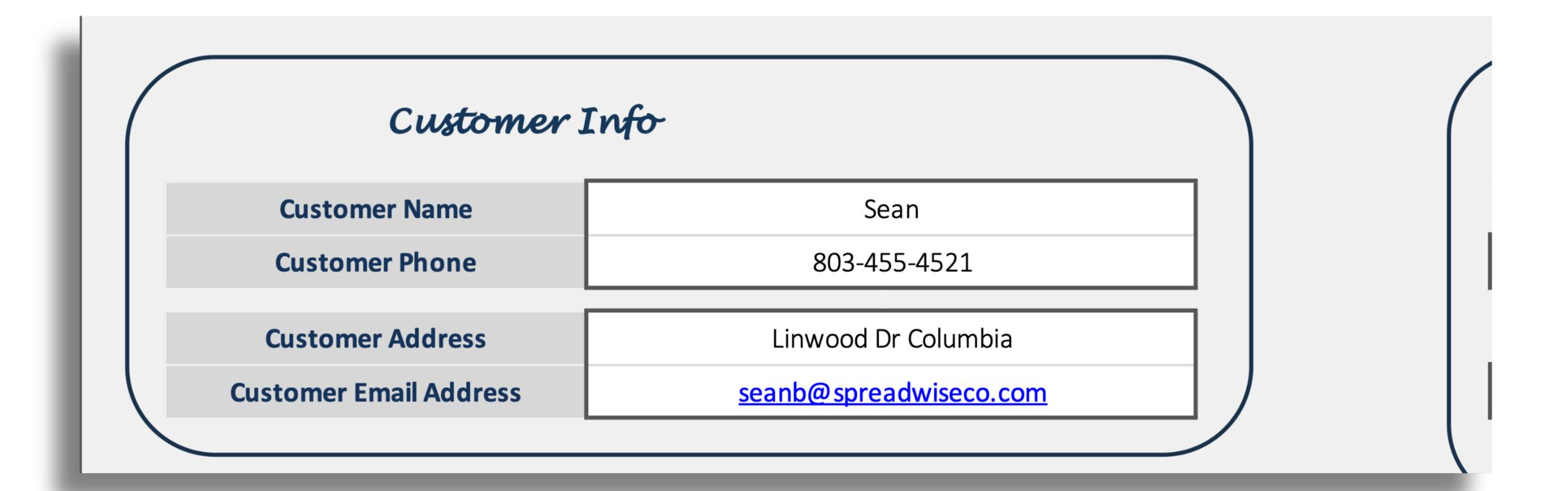
TRACK KEY CONTACT INFORMATION FOR EVERY JOB & CUSTOMER



NAME
ADDRESS
PHONE #
EMAIL ADDRESS



PRO 18 JOB TABS - DETAILED LABOR

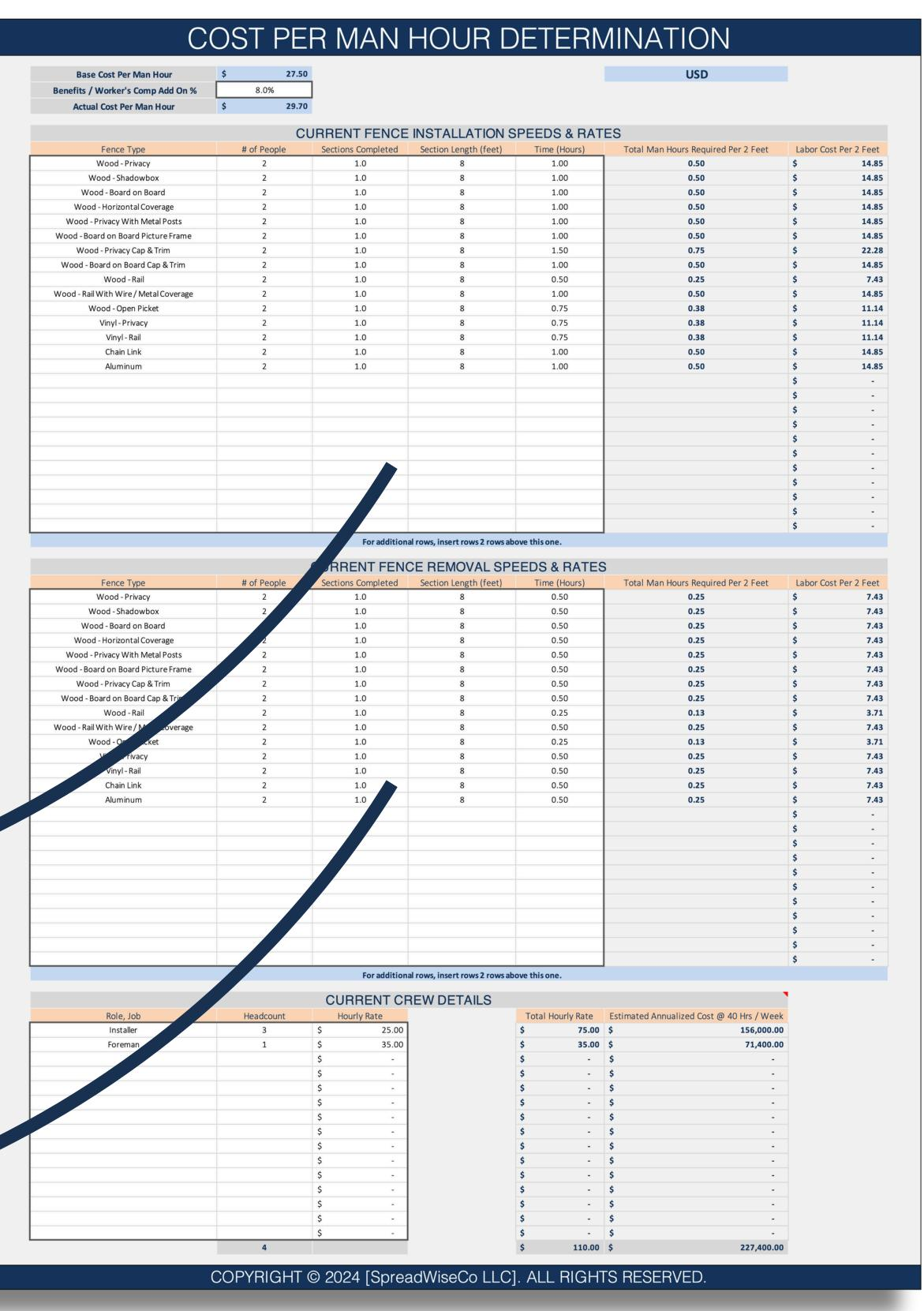
BREAKDOWN

Labor Details		
Installation Fence Type		Soil/Contour Multiplier
Wood - Privacy		1.00
Removal Fence Type		Soil/Contour Multiplier
Wood - Privacy		1.00
Removal Feet		

SELECT THE TYPE OF FENCING YOU ARE INSTALLING &/OR REMOVING.

YOUR LABOR COSTS WILL AUTO POPULATE BASED ON THE TYPE OF FENCING SELECTED

Installation Time	& Labor	
Hourly Labor Rate	\$	29.70
Man Hours Required Per 2 Ft		0.53
Labor Total	\$	752.40
Total Installation Man Hours		25.33
Removal Time	& Labor	
Hourly Labor Rate	\$	29.70
Man Hours Required Per 2 Ft		0.16
Labor Total	\$	-
Total Removal Man Hours		0.00



CHOOSE YOUR FENCING JOB DETAILS, AND THE TABLE WILL AUTOMATICALLY TELL YOU HOW MUCH MATERIALS YOU NEED TO COMPLETE THE JOB

		Fencing Jo	ob Details					
			Fencir	ng Job Specification	ns			
Fencing Picket/Board Orientation	Horizontal	Total Fencing Feet		Supports / Section	Pickets Coverage (inches)	Finish 1 / Section	Finish 2 / Section	Finish 3 / Section
Fencing Section Length (feet)	8	200.0		1	7	1	0	0
Fencing Height (feet)	6							
	Material Calcu	ulation Multiplier	100.0%	100.0%	100.0%	100.0%	100.0%	100.0%
Fencing Length Measurer	ment (feet)	Fence Sections	Posts	Supports	Pickets	Finish 1 Pieces	Finish 2 Pieces	Finish 3 Pieces
Side 1	50.0	7	7	7	72	7	0	0
Side 2	50.0	7	7	7	72	7	0	0
Side 3	50.0	7	7	7	72	7	0	0
Side 4	50.0	7	7	7	72	7	0	0
Side 5	0.0	0	0	0	0	0	0	0
Side 6	0.0	0	0	0	0	0	0	0
Side 7	0.0	0	0	0	0	0	0	0
Side 8	0.0	0	0	0	0	0	0	0
Fencing Component	Count		Posts					
Corners	4		4					
Ends	0		0					
Total Gate Doors	3		3					

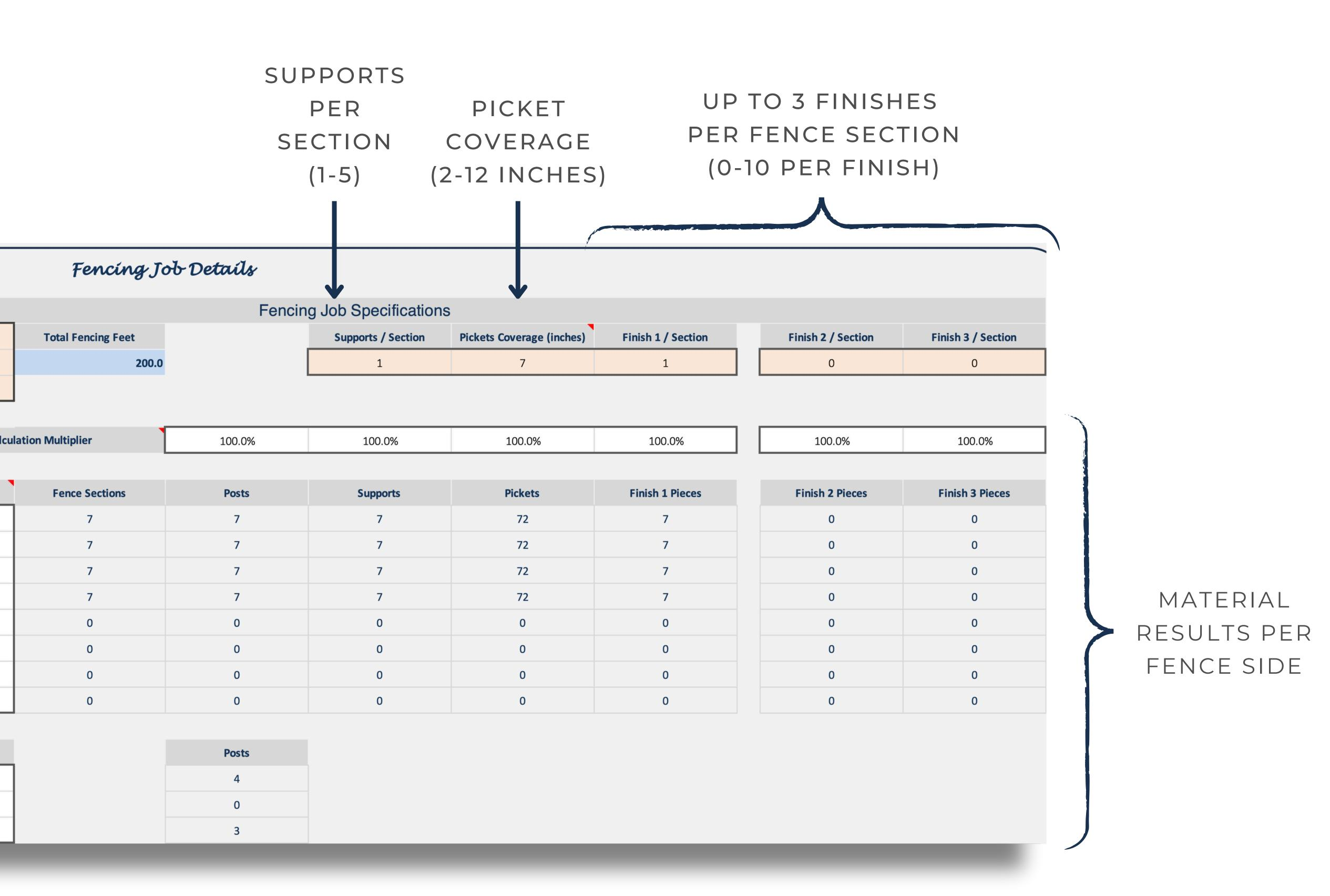
PRO 20 WOOD JOBS: FENCING DETAIL SELECTION

CHOOSE BETWEEN VERTICAL,
HORIZONTAL, OR NO PICKETS,
AND SET YOUR LENGTH &
HEIGHT PER FENCE SECTION

SET YOUR FENCING
SIDE LENGTHS

		Fencing Jo	ob Details
Fencing Picket/Board Orientation	Horizontal	Total Fencing Feet	
Fencing Section Length (feet)	8	200.0	
Fencing Height (feet)	6		
	Material Calcu	lation Multiplier	100.0%
Fencing Length Measure	ement (feet)	Fence Sections	Posts
Side 1	50.0	7	7
Side 2	50.0	7	7
Side 3	50.0	7	7
Side 4	50.0	7	7
Side 5	0.0	0	0
Side 6	0.0	0	0
Side 7	0.0	0	0
Side 8	0.0	0	0
Fencing Componen	t Count		Posts
Corners	4		4
Ends	0		0
Total Gate Doors	3		3

PRO 21 WOOD JOBS: FENCING DETAIL SELECTION



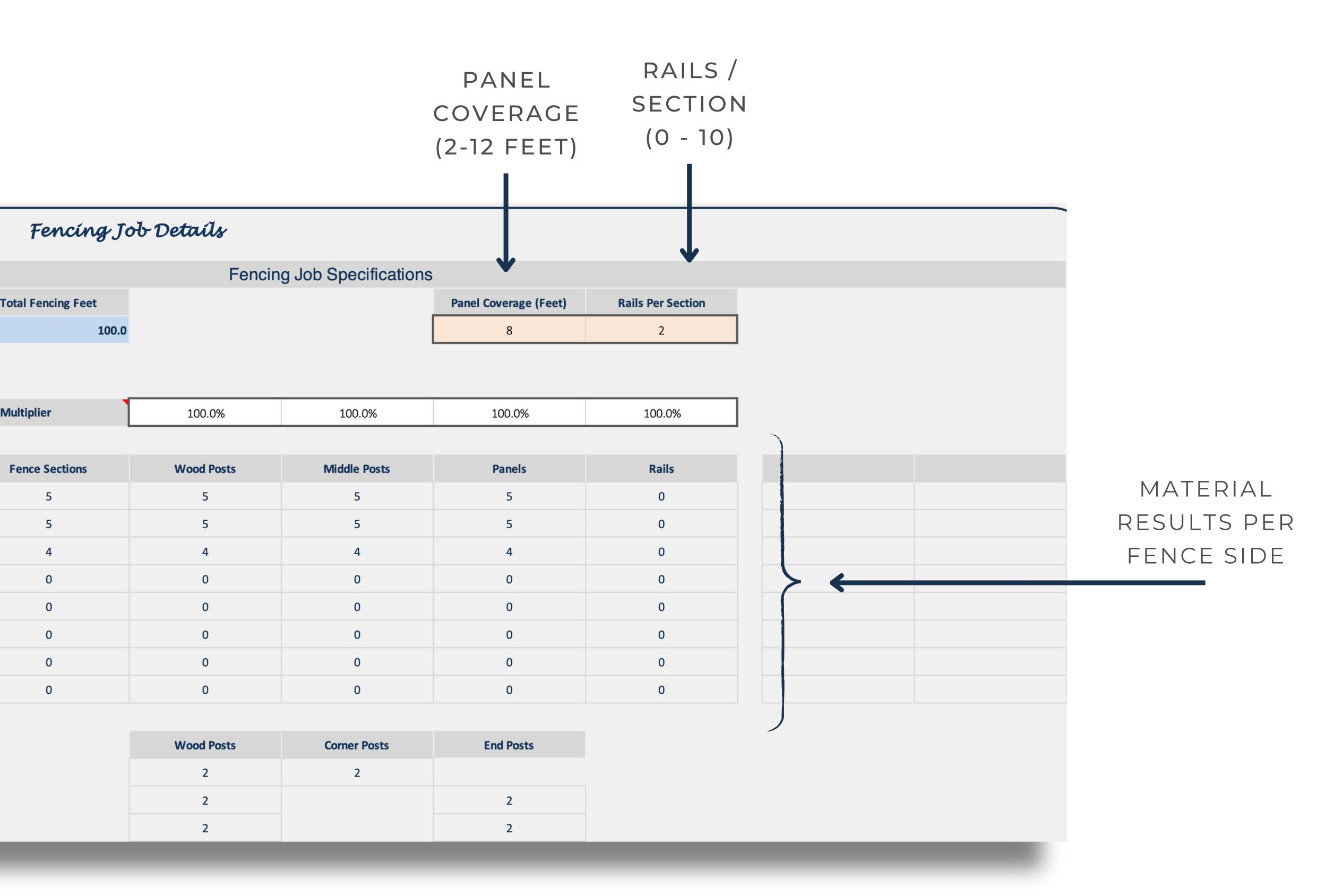
PRO 22 VINYL JOBS: FENCING DETAIL SELECTION

CHOOSE BETWEEN VINYL
PANELS & RAILS, AND SET YOUR
LENGTH & HEIGHT PER FENCE
SECTION

SET YOUR FENCING
SIDE LENGTHS

		Fencing Jo	ob Details
Vinyl Panel or Rail	Panel	Total Fencing Feet	
Fencing Section Length (feet)	8	100.0	
Fencing Height (feet)	6		
	Material Calcu	lation Multiplier	100.0%
Fencing Length Measure	ement (feet)	Fence Sections	Wood Post
Side 1	35.0	5	5
Side 2	40.0	5	5
Side 3	25.0	4	4
Side 4	0.0	0	0
Side 5	0.0	0	0
Side 6	0.0	0	0
Side 7	0.0	0	0
Side 8	0.0	0	0
Fencing Componen	t Count		Wood Post
Corners	2		2
Ends	2		2
Total Gate Doors	2		2

PRO 23 VINYL JOBS: FENCING DETAIL SELECTION



PRO 24 CHAIN LINK JOBS: FENCING DETAIL SELECTION

CHOOSE BETWEEN

GALVANIZED, BLACK OR OTHER,

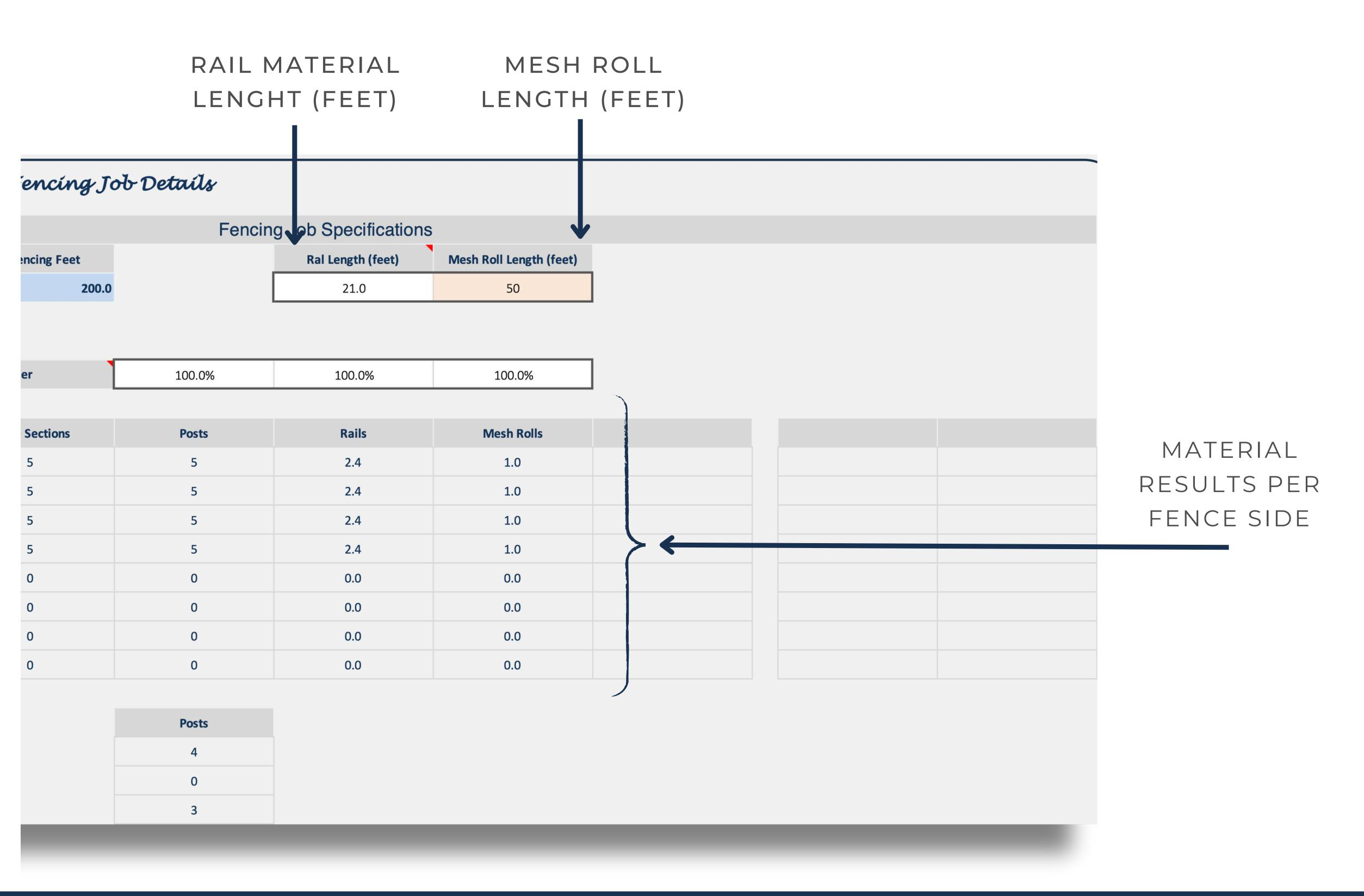
AND SET YOUR LENGTH &

HEIGHT PER FENCE SECTION

SET YOUR FENCING
SIDE LENGTHS

		Fencing Jo	ob Details
Chainlink Type	Galvanized	Total Fencing Feet	
Fencing Section Length (feet)	10	200.0	
Fencing Height (feet)	5		
	Material Calcu	lation Multiplier	100.0%
Fencing Length Measure	ement (feet)	Fence Sections	Posts
Side 1	50.0	5	5
Side 2	50.0	5	5
Side 3	50.0	5	5
Side 4	50.0	5	5
Side 5	0.0	0	0
Side 6	0.0	0	0
Side 7	0.0	0	0
Side 8	0.0	0	0
Fencing Component	t Count		Posts
Corners	4		4
Ends	0		0
Total Gate Doors	3		3

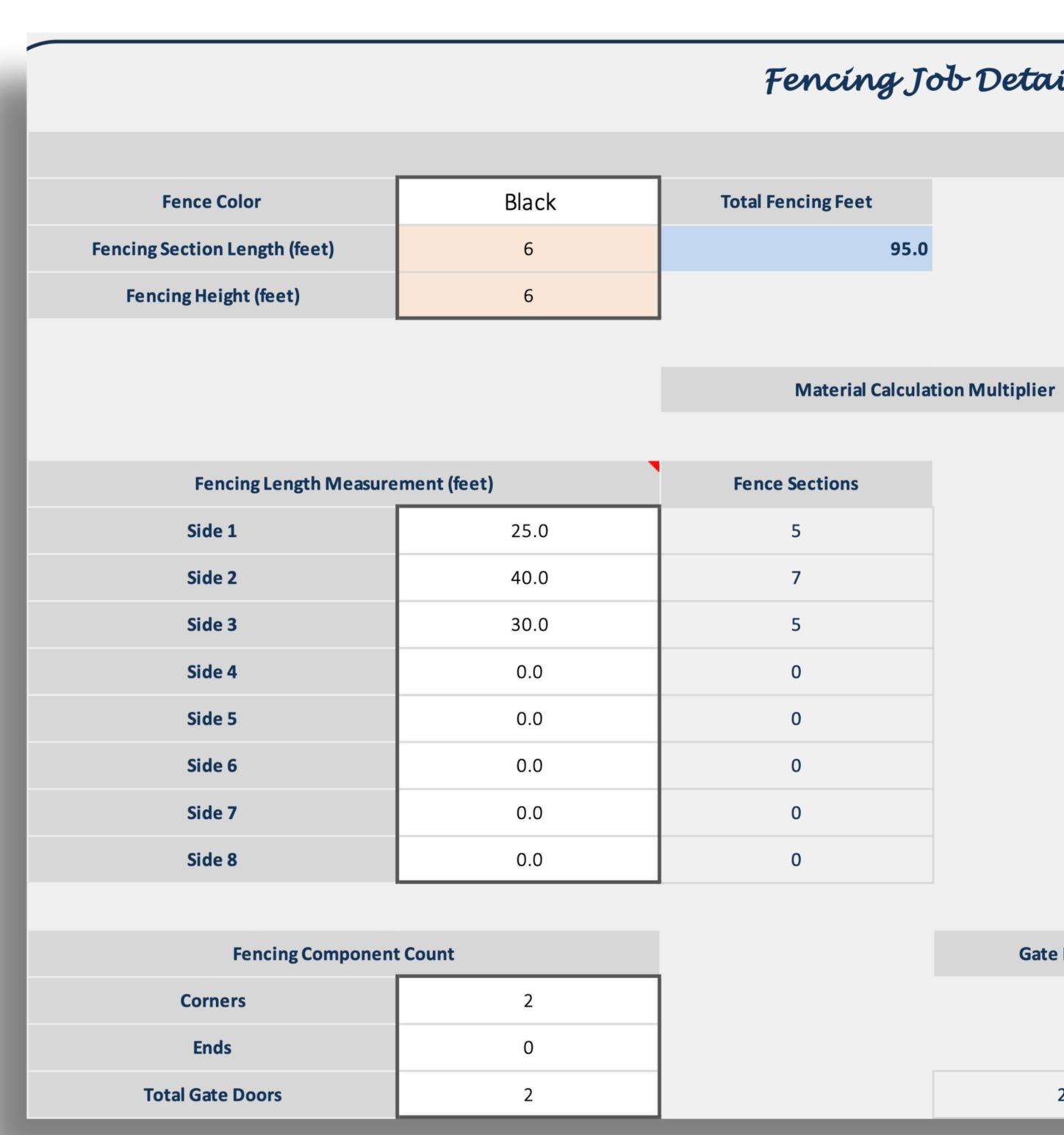
PRO 25 CHAIN LINK JOBS: FENCING DETAIL SELECTION



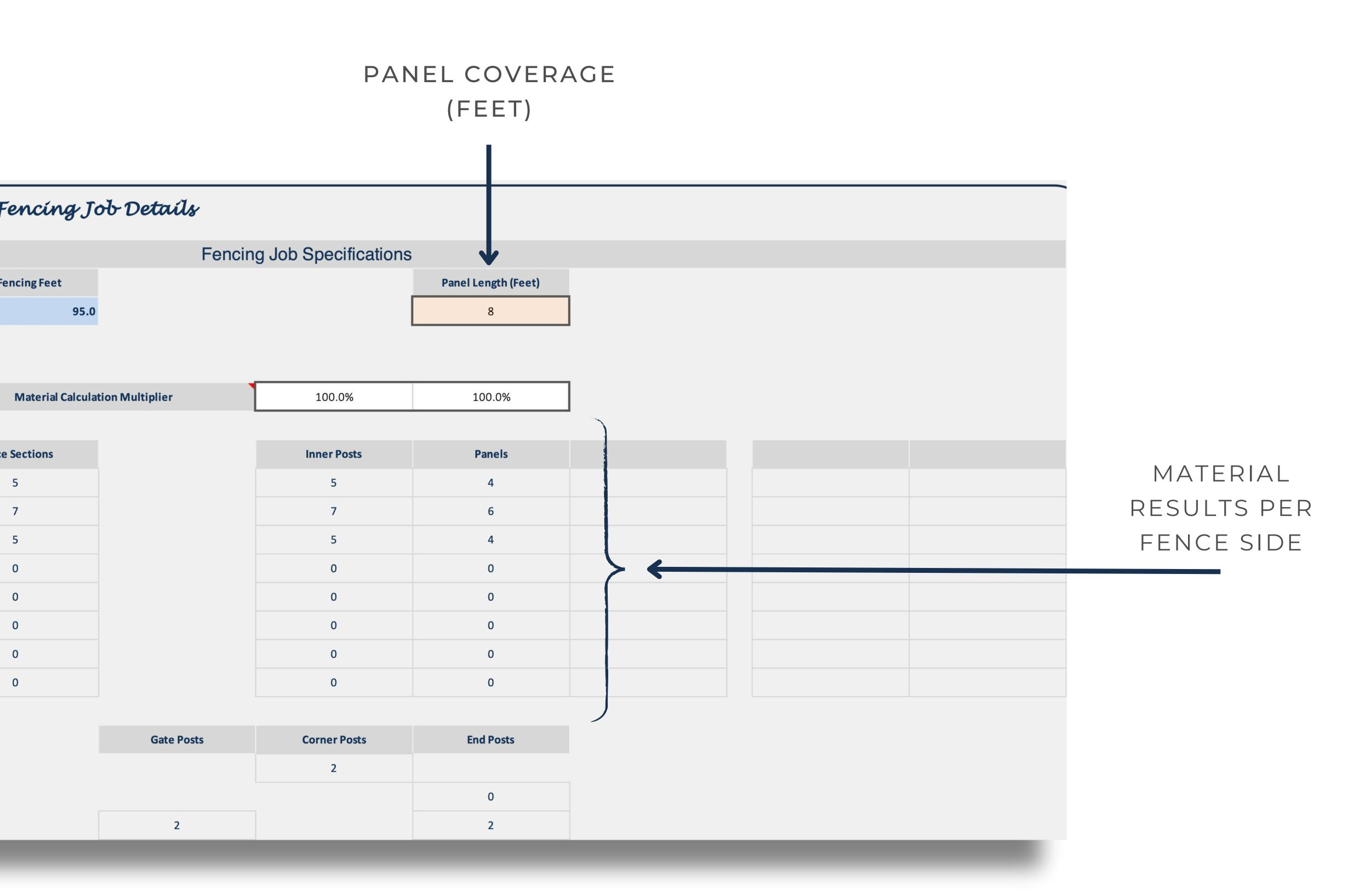
PRO 26 ALUMINUM JOBS: FENCING DETAIL SELECTION

CHOOSE YOUR FENCE COLOR,
AND SET YOUR LENGTH &
HEIGHT PER FENCE SECTION

SET YOUR FENCING
SIDE LENGTHS



PRO 27 ALUMINUM JOBS: FENCING DETAIL SELECTION



CHOOSE YOUR MATERIALS DIRECTLY FROM YOUR MATERIAL LISTS. THE COST OF EACH MATERIAL IS AUTOMATICALLY PULLED INTO THE TABLE TO PROVIDE A TOTAL MATERIAL COST BY MATERIAL FOR THE JOB.

	Fencing Material Details						
	Fencing Jo	Material Bre	eakdown				
Category	Materials	Ba	se Cost Per Unit	Estimated Count	Actual Count	Mater	rial Base Cost
Posts	Post-6"x6"x10'-Treated Pine	\$	45.18	22		\$	993.
Concrete	Concrete-50 Lbs-Sakrete Fast Setting Concrete	\$	6.22	22		\$	136
Horizontal / Veritcal Supports	Pine Lumber-2"x4"x8'-Treated Pine	\$	4.63	42		\$	194
Fence Coverage / Pickets	Pine Lumber-1"x6"x6'-Treated Pine	\$	4.18	448		\$	1,872
Finish Material 1	Pine Lumber-2"x4"x8'-Treated Pine	\$	4.63	28		\$	129
Finish Material 2	Finishing-5/4"x6"x8'-Treated Pine Decking Board	\$	6.18	14		\$	86
Finish Material 3	Pine Lumber-2"x2"x8'-Treated Pine	\$	4.98	42		\$	209
Gate Type 1	Gate Frame-1-1/2" Tube Steel 60" x 47"-Wide Frame	\$	109.75	2		\$	21
Gate Type 2							
Gate Type 3							
Fasteners	Fastener - Gun-1-3/4"-Galvanized Ring Shank - 3600 Ct	\$	0.02	2000		\$	4
Fasteners	Fastener - Gun-3"-Galvanized Ring Shank - 4000 Ct	\$	0.04	500		\$	1
Fasteners							
Hinges	Hardware-4 13/16" x7.25"-Butterfly Hinge - 2 Ct	\$	9.14	6		\$	5
Hinges							
Hinges							
Latches	Hardware-Powdercoated-Latch & Handle Kit - Black	\$	15.51	2		\$	3
Latches							
Latches							
Other Items							
Other Items							
Other Items							
Other Items							

PRO 29 WOOD JOBS: MATERIAL SELECTION

	Category	Materials
POSTS	Posts	Post-6"x6"x10'-Treated Pine
CONCRETE	Concrete	Concrete-50 Lbs-Sakrete Fast Setting Concrete
RAILS / SUPPORTS	Horizontal / Veritcal Supports	Pine Lumber-2"x4"x8'-Treated Pine
PICKETS / COVERAGE	Fence Coverage / Pickets	Pine Lumber-1"x6"x6'-Treated Pine
	Finish Material 1	Pine Lumber-2"x4"x8'-Treated Pine
FINISH MATERIALS	Finish Material 2	Finishing-5/4"x6"x8'-Treated Pine Decking Board
	Finish Material 3	Pine Lumber-2"x2"x8'-Treated Pine
	Gate 1	Gate Frame-1-1/2" Tube Steel 60" x 47"-Wide Frame
GATES	Gate 2	
	Gate 3	
	Fasteners	Fastener - Gun-1-3/4"-Galvanized Ring Shank - 3600 Ct
FASTENERS	Fasteners	Fastener - Gun-3"-Galvanized Ring Shank - 4000 Ct
	Fasteners	
	Hingos	Hardware 112/16" v7 25" Butterfly Hings 2 Ct
HINGES	Hinges	Hardware-4 13/16" x7.25"-Butterfly Hinge - 2 Ct
IIIIVULS	Hinges	
	Hinges	
	Latches	Hardware-Powdercoated-Latch & Handle Kit - Black
LATCHES	Latches	
	Latches	
	Other Items	
	Other Items	
OTHER ITEMS	Other Items	
	Other Items	
	Other Items	

PRO 30 VINYL JOBS: MATERIAL SELECTION

	Category	Materials
	Wood Support Posts	Wood Post-5"x5"x8'-Treated Pine
POSTS	Middle Posts	Privacy Middle Post-5"x5"x9'-White Freedom Emblem Vinyl
	Corner Posts	Privacy Corner Post-5"x5"x9'-White Freedom Emblem Vinyl
	End Posts	Privacy End Post-5"x5"x9'-White Freedom Emblem Vinyl
CONCRETE	Concrete	Concrete-50 Lbs-Sakrete Fast Setting Concrete
	Concrete	Contracte 30 Eb3 Sakrete rast Setting Contracte
CAPS	Caps	Fence Cap-5"x5"-White Freedom Vinyl
RAILS / SUPPORTS	Rails	
	Panels	Panel-2.25"x6'x8'-White Freedom Emblem Vinyl
PANELS	Other Panels	raner-2.23 xo xo -winte ri eedoin Linblein viilyi
	Other Fallers	
	Gate Type 1	Gate Kit-2.25"x6'x5'-White Freedom Emblem Vinyl
GATES	Gate Type 2	
	Gate Type 3	
	Hinges	
LINCEC	Hinges	
HINGES	Hinges	
	Tilliges	
	Latches	
LATCHES	Latches	
	Latches	
	Other Items	Hardware5"x24"-Heavy Duty Gate Drop Rod - Black
	Other Items	Traina Ware 1.5 X24 Treavy Daty Gate Drop Nou - black
OTHED ITEMS	Other Items	
OTHER ITEMS	Other Items	
	Other Items	
	Other items	

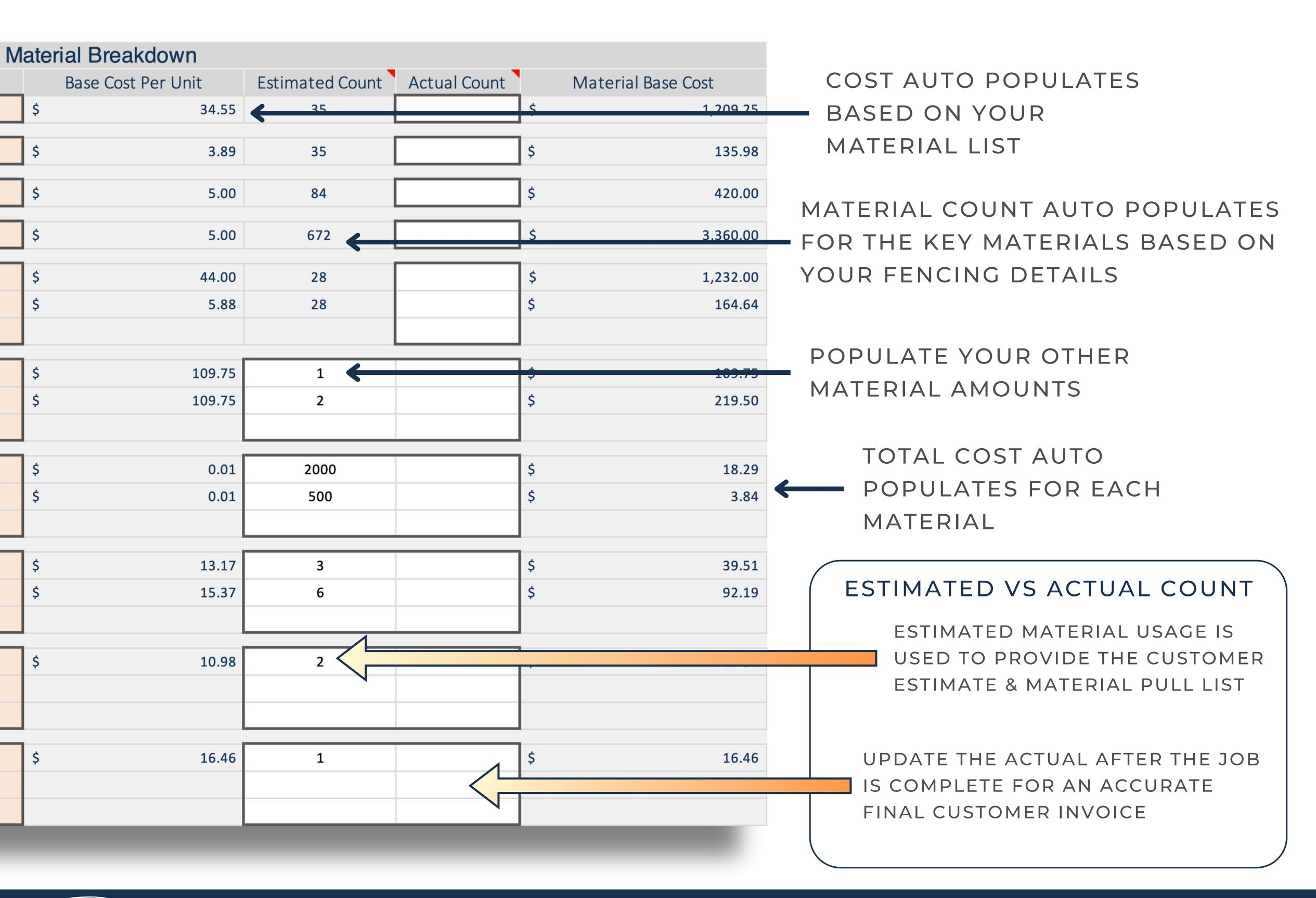
PRO 31 CHAIN LINK JOBS: MATERIAL SELECTION

POSTS Posts-Galvanized - Medum, 20 WT - 1-5/8" - 7' (13ga)- Post 1-5/8" x 7' 20WT End Posts Gate Posts Gate Posts Posts-Galvanized - Medum, 20 WT - 2-3/8" - 7' (13ga)- Post 2-1/2" x 7' 20WT Corner Posts Posts-Galvanized - Medum, 20 WT - 2-3/8" - 7' (13ga)- Post 2-1/2" x 7' 20WT Corner Posts Concrete Concrete-So Lbs-Sakrete Fast Setting Concrete RAILS Rails Top Rail-Galvanized - 21' - 1-3/8" - 20WT (14ga)- Top Rail 13/8" x 21' 20WT Mesh Coverage Mesh-Galvanized - 11.5 Gauge, 2 1/4" Mesh - 6' Tall-72" x 50' 11.5 ga Loop Caps Loop Caps-Galvanized - 1-5/8" X 1-3/8" - ALUMINUM- Loop Cap 15/8" Dome Caps Dome Caps-Galvanized - 2-3/8 - ALUMINUM- 2 1/2" CAPS, RAIL ENDS, BANDS, BARS, FASTENERS Fastel-1-3/8 Tension Bars Tension Bars-Black - 5' - STEEL- 1-3/8 Tension Bars-Black - 5' - STEEL- PLY 5
Gate Posts Corner Posts Concrete Concrete-50 Lbs-Sakrete Fast Setting Concrete Concrete-50 Lbs-Sakrete Fast Setting Concrete RAILS Rails Top Rail-Galvanized - 1.5/8" x 1-3/8" - 20WT (14ga)-Top Rail 1 3/8" x 21' 20WT MESH Loop Caps Loop Caps Loop Caps-Galvanized - 1.5/8" x 1-3/8" - ALUMINUM-Loop Cap 1 5/8" Dome Caps Rail Ends Rail Ends Rail Ends Brace Bands Brace Bands Brace Bands Top Rail-Galvanized - 1-3/8" - ALUMINUM-Rail End 1 3/8" Posts-Galvanized - Medum, 20 WT - 2-3/8" - 7' (13ga)-Post 2-1/2" x 7' 20WT Posts-Galvanized - Medum, 20 WT - 2-3/8" - 7' (13ga)-Post 2-1/2" x 7' 20WT Concrete Concrete-50 Lbs-Sakrete Fast Setting Concrete Mesh-Galvanized - 21' - 1-3/8" - 20WT (14ga)-Top Rail 1 3/8" x 21' 20WT Mesh Coverage Mesh-Galvanized - 1-1.5 (5 auge, 2 1/4" Mesh - 6' Tall-72" x 50' 11.5 ga Dome Caps-Galvanized - 1-5/8" x 1-3/8" - ALUMINUM-Loop Cap 1 5/8" Dome Caps Dome Caps-Galvanized - 1-3/8 - ALUMINUM-Rail End 1 3/8" Brace Bands Brace Bands-Galvanized - 1-3/8 - STEEL-1-3/8 Topsion Bars, Black - 5' - STEEL- BLY S
Gate Posts Corner Posts Concrete Concrete Concrete-50 Lbs-Sakrete Fast Setting Concrete RAILS Rails Top Rail-Galvanized - 11.5 Gauge, 2 1/4" Mesh - 6' Tall-72" x 50' 11.5ga Loop Caps Loop Caps Dome Caps-Galvanized - 1-5/8" X 1-3/8" - ALUMINUM- Loop Cap 1 5/8" Dome Caps Rail Ends Rail Ends Rail Ends Rail Ends Bands, Brace Bands Posts-Galvanized - Medum, 20 WT - 2-3/8" - 7' (13ga)- Post 2-1/2" x 7' 20WT Posts-Galvanized - Medum, 20 WT - 2-3/8" - 7' (13ga)- Post 2-1/2" x 7' 20WT Posts-Galvanized - Medum, 20 WT - 2-3/8" - 7' (13ga)- Post 2-1/2" x 7' 20WT Posts-Galvanized - Medum, 20 WT - 2-3/8" - 7' (13ga)- Post 2-1/2" x 7' 20WT Posts-Galvanized - 1-3/8" - 20WT (14ga)- Top Rail 1 3/8" x 21' 20WT Mesh Coverage Mesh-Galvanized - 1-1.5 Gauge, 2 1/4" Mesh - 6' Tall-72" x 50' 11.5ga Loop Caps Dome Caps-Galvanized - 1-5/8" X 1-3/8" - ALUMINUM- Loop Cap 1 5/8" Dome Caps Rail Ends Rail Ends-Galvanized - 1-3/8" - ALUMINUM- Rail End 1 3/8" Brace Bands Brace Bands-Galvanized - 1-3/8 - STEEL- 1-3/8 Topsion Bare-Block - 5' - STEEL - PLY 5
CONCRETE Concrete Concrete Concrete-50 Lbs-Sakrete Fast Setting Concrete RAILS Rails Top Rail-Galvanized - 21'-1-3/8" - 20WT (14ga)-Top Rail 1 3/8" x 21' 20WT Mesh Coverage Mesh-Galvanized - 11.5 Gauge, 2 1/4" Mesh - 6' Tall-72" x 50' 11.5ga Loop Caps Loop Caps-Galvanized - 1-5/8" X 1-3/8" - ALUMINUM- Loop Cap 1 5/8" Dome Caps Dome Caps-Galvanized - 2-3/8 - ALUMINUM- 2 1/2" CAPS, RAIL ENDS, Rail Ends Rail Ends Brace Bands Brace Bands-Galvanized - 1-3/8" - ALUMINUM- Rail End 1 3/8" Topsion Bars, Black - 5' - STEEL - 1-3/8 Topsion Bars, Black - 5' - STEEL - 1-3/8
RAILS Rails Top Rail-Galvanized - 21'-1-3/8" - 20WT (14ga)-Top Rail 1 3/8" x 21' 20WT Mesh Coverage Mesh-Galvanized - 11.5 Gauge, 2 1/4" Mesh - 6' Tall-72" x 50' 11.5ga Loop Caps Loop Caps Galvanized - 1-5/8" X 1-3/8" - ALUMINUM-Loop Cap 1 5/8" Dome Caps Dome Caps Galvanized - 2-3/8 - ALUMINUM- 2 1/2" CAPS, RAIL ENDS, Rail Ends Rail Ends Brace Bands-Galvanized - 1-3/8" - ALUMINUM- Rail End 1 3/8" Brace Bands Brace Bands-Galvanized - 1-3/8 - STEEL - 1-3/8 Topsion Base
MESH Loop Caps Loop Caps Loop Caps Dome Caps Dome Caps-Galvanized - 1-5/8" X 1-3/8" - ALUMINUM- Loop Cap 1 5/8" Dome Caps Rail Ends Rail Ends BANDS, BARS, Topsion Bars Tension Bars Mesh-Galvanized - 11.5 Gauge, 2 1/4" Mesh - 6'Tall-72" x 50'11.5ga Loop Caps Loop Caps Loop Caps-Galvanized - 1-5/8" X 1-3/8" - ALUMINUM- Loop Cap 1 5/8" Rail Ends Brace Bands Brace Bands Tension Bars Tension Bars Tension Bars
MESH Loop Caps Loop Caps Loop Caps Dome Caps Dome Caps-Galvanized - 1-5/8" X 1-3/8" - ALUMINUM- Loop Cap 1 5/8" Dome Caps Rail Ends BANDS, BARS, Brace Bands Brace Bands Tension Bars Tension Bars Mesh-Galvanized - 11.5 Gauge, 2 1/4" Mesh - 6'Tall-72" x 50'11.5ga Loop Caps Loop Caps Dome Caps-Galvanized - 1-5/8" X 1-3/8" - ALUMINUM- Loop Cap 1 5/8" Rail Ends Brace Bands Brace Bands-Galvanized - 1-3/8" - ALUMINUM- Rail End 1 3/8" Tension Bars Tension Bars
Loop Caps Loop Caps Loop Caps-Galvanized - 1-5/8" X 1-3/8" - ALUMINUM-Loop Cap 1 5/8" Dome Caps Dome Caps-Galvanized - 2-3/8 - ALUMINUM- 2 1/2" Rail Ends Rail Ends-Galvanized - 1-3/8" - ALUMINUM- Rail End 1 3/8" Brace Bands Brace Bands-Galvanized - 1-3/8 - STEEL- 1-3/8 Tapsion Bars-Black - 5' - STEEL - PLY 5
Loop Caps Loop Caps Loop Caps-Galvanized - 1-5/8" X 1-3/8" - ALUMINUM-Loop Cap 1 5/8" Dome Caps Dome Caps-Galvanized - 2-3/8 - ALUMINUM- 2 1/2" Rail Ends Rail Ends Brace Bands-Galvanized - 1-3/8" - ALUMINUM- Rail End 1 3/8" Brace Bands Brace Bands Brace Bands-Galvanized - 1-3/8 - STEEL- 1-3/8 Tension Bars-Black - 5' - STEEL- PLV 5
Dome Caps Dome Caps Rail Ends Rail Ends-Galvanized - 2-3/8 - ALUMINUM- 2 1/2" Rail Ends-Galvanized - 1-3/8" - ALUMINUM- Rail End 1 3/8" Brace Bands Brace Bands-Galvanized - 1-3/8 - STEEL- 1-3/8 Tapsion Bars Tension Bars-Black - 5' - STEEL - PLV 5
BANDS, BARS, Brace Bands Brace Bands Brace Bands-Galvanized - 1-3/8 - STEEL- 1-3/8 Tension Bars-Black - 5' - STEEL- PLV 5
BANDS, BARS, Brace Bands Brace Bands-Galvanized - 1-3/8 - STEEL - 1-3/8 Tension Bars-Black - 5' - STEEL - PLV 5
Tonsion Bars Tension Bars-Black - 5' - STEEL - PLV 5
Tension Bands Tension Bands Tension Bands-Galvanized - 1-3/8 - STEEL- 1-3/8
Fasteners Bolts-Galvanized - 5/16" X 1-1/4" - STEEL-
Gate Type 1 Gates-Galvanized - 5X5 - 1-3/8- 5'W x 5'H
GATES Gate Type 1 Gate Type 2 Gate Type 2
Gate Type 2 Gate Type 3
Gate Hardware Gates-Black - 4X4 - 1-3/8- 4'W x 4'H
LATCHES Gate Hardware
Gate Hardware
Other Items Ties & Rings-Galvanized - ALUM - 100 PACK-6-1/2" TIES (FOR 1-5/8)
Other Items
OTHER ITEMS Other Items
Other Items
Other Items

PRO 32 ALUMINUM JOBS: MATERIAL SELECTION

	Category	Materials
	Inner Posts	Posts-BLACK-0.62"x60" LINE
POSTS	Corner Posts	Posts-BLACK-0.62"x60" CORNER
	End Posts	Posts-BLACK-0.62"x60" END
	Cata Dasts	Posts-BLACK-0.125"x60" GATE
	Gate Posts	POSIS-BLACK-U.125 XOU GATE
CONCRETE	Concrete	Concrete-50 Lbs-Sakrete Fast Setting Concrete
POST CAPS	Post Caps	Hardware-POST CAP-2"
	Panels	Panels-BLACK-1"x1"x.72" CH, 5/8"x.45' Picket, 15 / Section, Smooth Bottom - 60"x6'
PANELS	Other Panels	Tancis before 1 x1 x.72 cm, 5/6 x.45 Ticket, 15/5 Section, 5/100th bottom 00 x0
	Gate Type 1	Gate-BLACK-Arched - 4'W x 5'H
GATES	Gate Type 2	
	Gate Type 3	
	Hinges	Hardware-HINGES-Aluminum - Self Closing
HINGES	Hinges	
	Hinges	
LATCHEC -	Latches	Hardware-LATCH -GRAVITY
LATCHES	Latches	
	Latches	
	Other Items	Hardware5"x24"-Heavy Duty Gate Drop Rod - Black
	Other Items	
THER ITEMS	Other Items	
	Other Items	
	Other Items	

PRO 33 JOB TABS: MATERIAL SELECTION



Linwood Dr Columbia - 6'ft - - Picket-5/8"x6"x6"x6'-Treated Pine Dog Ear - With Removal

WITH ALL OF YOUR JOB DETAILS IN, YOU'LL GET AN AUTOMATED JOB NAME IN THE HEADER OF EVERY JOB TAB.

THE JOB NAME IS THEN POPULATED WITHIN THE MATERIAL PULL SHEET, AND THE CUSTOMER INVOICE WHEN THAT PARTICULAR JOB IS SELECTED IN EITHER OF THOSE TOOLS

Linwood Dr Columbia - 6'ft - - Pine Lumber-1"x6"x6'-Treated Pine - No Removal

ALL JOB NAMES WILL ALSO POPULATE IN YOUR OVERALL JOB SUMMARY TO BE EASILY REFERENCED LATER

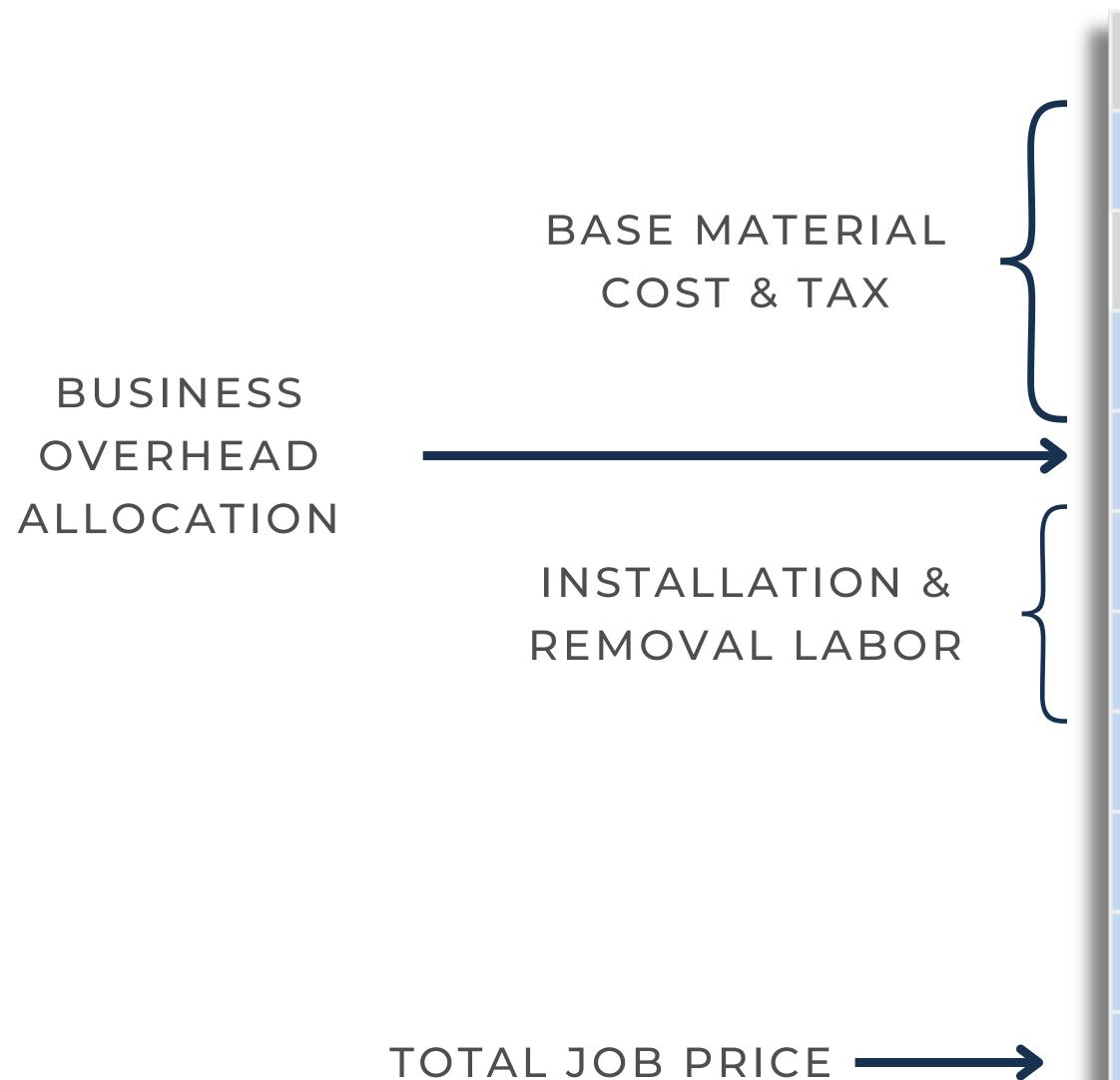
Job Tab	Job Name
J1	Linwood Dr Columbia - 6' ft - Wood - Privacy - Picket-5/8"x6"x6'-Treated Pine Dog Ear - No Removal
J2	Linwood Dr Columbia - 6' ft Picket-5/8"x6"x6'-Treated Pine Dog Ear - With Removal
J3	Linwood Dr Columbia - 6' ft Picket-19/32"x6"x6'-Cedar Dog Ear - With Removal
J4	Linwood Dr Columbia - 6' ft Picket-5/8"x6"x6'-Treated Pine Dog Ear - With Removal
J5	Linwood Dr Columbia - 6' ft Pine Lumber-1"x6"x8'-Treated Pine - With Removal
J6	Linwood Dr Columbia - 6' ft Picket-5/8"x6"x6'-Treated Pine Dog Ear - With Removal
J7	Linwood Dr Columbia - 6' ft Pine Lumber-1"x6"x6'-Treated Pine - No Removal
J8	Linwood Dr Columbia - 6' ft No Pickets - No Removal
J9	Linwood Dr Columbia - 6' ft No Pickets - No Removal

PRO 35 JOB TABS - PRICING SUMMARY & DETAILS

BASE COST OF LABOR, MATERIAL, & OVERHEAD

BASE COST + PROFIT & MATERIAL MARGIN %

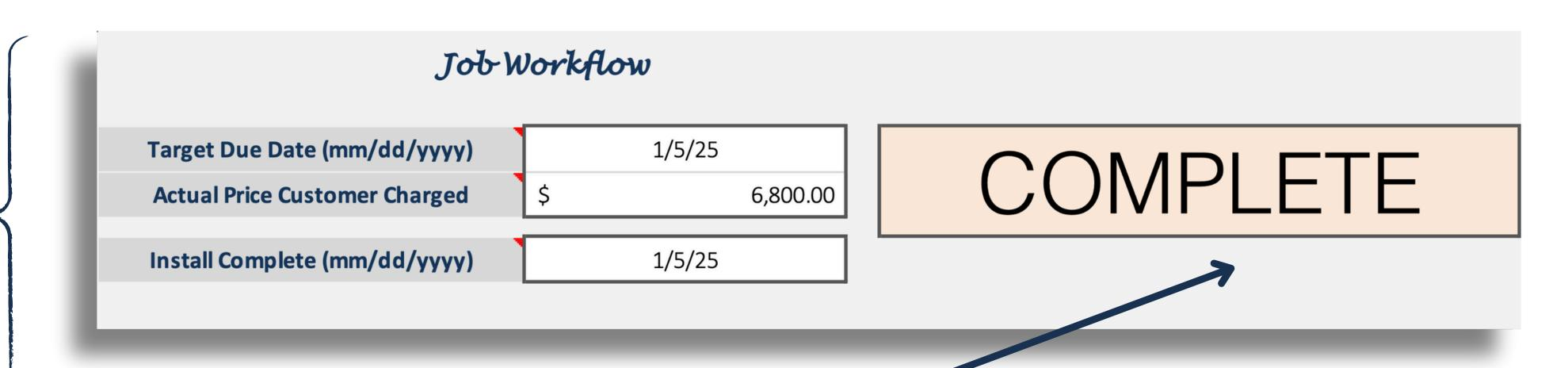




Job Pricing Details		
Material Total	\$	3,990.60
Material Tax Rate	8.0%	
Materials Tax	\$	319.25
Overhead	\$	81.90
Installation Labor	\$	1,359.60
Removal Labor	\$	-
Total Job Base Cost	\$	5,751.35
Material Margin	\$	1,396.71
Profit %	\$	1,009.05
Job Price	\$	8,157.11

PRO 36 JOB TABS - JOB WORKFLOW

KEY WORKFLOW
INPUTS FOR JOB
MANAGEMENT



EACH JOB TAB HAS BUILT IN STATUS TRACKING

- ESTIMATE PROVIDING A CUSTOMER ESTIMATE
- SCHEDULED JOB HAS BEEN SCHEDULED FOR WORK
- INVOICED INSTALLATION IS COMPLETE, AND JOB HAS BEEN INVOICED
- COMPLETE JOB HAS BEEN PAID IN FULL



WHEN THE INSTALLATION IS COMPLETE,
ADD A PHOTO TO YOUR JOB TAB FOR
HISTORY & REFERENCE LATER