

Model SY8011

Standard Coverage, Standard Response Upright Sprinkler, K-factor 5.6 (80 metric)

Description:

Sentry Sprinklers Model SY8011 is an Automatic and or Open Standard Response Upright Sprinkler head that utilizes a frangible thermo-sensitive glass bulb to operate the sprinkler. The sprinkler is available in various finishes and temperatures. Sprinkler Model SY8011 is listed and approved for standard coverage for Light and Ordinary hazards. Model SY8011 is a 5.6 K-Factor (80 metric) intended for use in fire sprinkler systems designed in accordance with the standard installation rules recognized by the applicable listings or approved agency. The Upright Sprinkler produces a hemispherical water distribution pattern below the deflector.



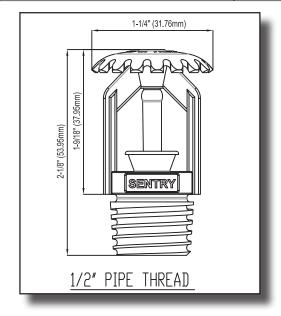
Model SY8011





Technical Data:

Minimum Operating Pressure:	7 psi (0.5 bar)
Maximum working Pressure:	175 PSI (12 bar)
Factory Test:	100% @ 500 psi (34.5 bar) Hydrostatically
Nominal K-Factor:	5.6 (80 metric)
Thread Size:	1/2" NPT
Bulb size:	5 mm







Model SY8011

Standard Coverage, Standard Response Upright Sprinkler, K-factor 5.6 (80 metric)

Operation:

Upon fire initiation within a protected hazard, the temperature inside the hazard rises causing the liquid inside the Thermo-Sensitive bulb to expand. The liquid expansion causes the glass bulb to break, releasing the bulb seat assembly. The water discharges through the sprinkler orifice striking the deflector producing a uniform distribution pattern within the hazard area.

Approval	Material	Material Standard			
UL	Frame:	Brass			
FM	Deflector:	Bronze			
	Screw	Brass			
	Bulb:	Glass with Glycerin Solution, 5mm nominal			
	Spring:	Stainless Steel			
	Seal:	Teflon Tape			



Coverage:

For coverage area and placement of the sprinkler refer to NFPA 13 standard.

Guarantee:

Sentry Sprinklers shall replace any of its products if found to be defective in materials or workmanship for a period of one year from order date. The guarantee does not cover wear and tear or improper installation.

Installation:

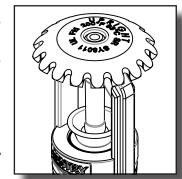
All sprinkler heads must be inspected prior to installation. If a sprinkler is damaged, the bulb is cracked, the bulb has loss of liquid and or lost its protective strap, do not install the sprinkler and contact Sentry Sprinklers for replacement. With the sprinkler held in the horizontal orientation, a small air bubble should be present inside the glass bulb.



Model SY8011

Standard Coverage, Standard Response Upright Sprinkler, K-factor 5.6 (80 metric)

Use Sentry Sprinklers recommended wrench to install the sprinkler. Slide the sprinkler wrench around the sprinkler frame arms and press the wrench down to engage sprinkler wrench flats. Rotate the wrench clockwise to tighten the sprinkler head. The frame arms must be parallel to the pipe. Never tighten the sprinkler from sprinkler arms. Any torque applied to the frame arms will dislodge the bulb seating assembly causing the sprinkler to leak.

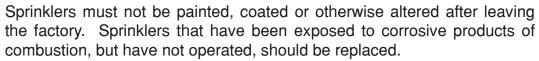


Do not remove the sprinkler strap until the sprinkler system is under commissioning for operation.

For additional details, refer to NFPA and UL for installation guidelines.

Care and Maintenance:

The owner is responsible for maintaining their fire protection system and devices in proper operating condition. Refer to NFPA 25 for inspection, testing and maintenance requirements. It is recommended that an automatic sprinkler system be inspected quarterly by qualified inspection personnel.





UPRIGHT SPRINKLERS							
SIN + TEMPERATURE + FINISH CODE							
PART	SY8011135*	SY8011155*	SY8011175*	SY8011200*			
K-FACTOR	5.6 (80 METRIC)	5.6 (80 metric)	5.6 (80 metric)	5.6 (80 metric)			
ORIENTATION	UPRIGHT	UPRIGHT	UPRIGHT	UPRIGHT			
RESPONSE	STANDARD	STANDARD	STANDARD	STANDARD			
TEMPERATURE	135° F (57° C)	155° F (68° C)	175° F (79° C)	200° F (93° C)			
BULB COLOR	ORANGE	RED	YELLOW	GREEN			
TEMP. CLASSIFICATION	ORDINARY	ORDINARY	INTERMEDIATE	INTERMEDIATE			
HAZARD TYPE	LIGHT/ORDINARY	LIGHT/ORDINARY	LIGHT/ORDINARY	LIGHT/ORDINARY			
APPROVAL	UL/FM	UL/FM	UL/FM	UL/FM			
THREADS	1/2" NPT	1/2" NPT	1/2" NPT	1/2" NPT			
* FINISH CODE: 1 FOR BRASS, 2 FOR CHROME, 3 FOR WHITE							

