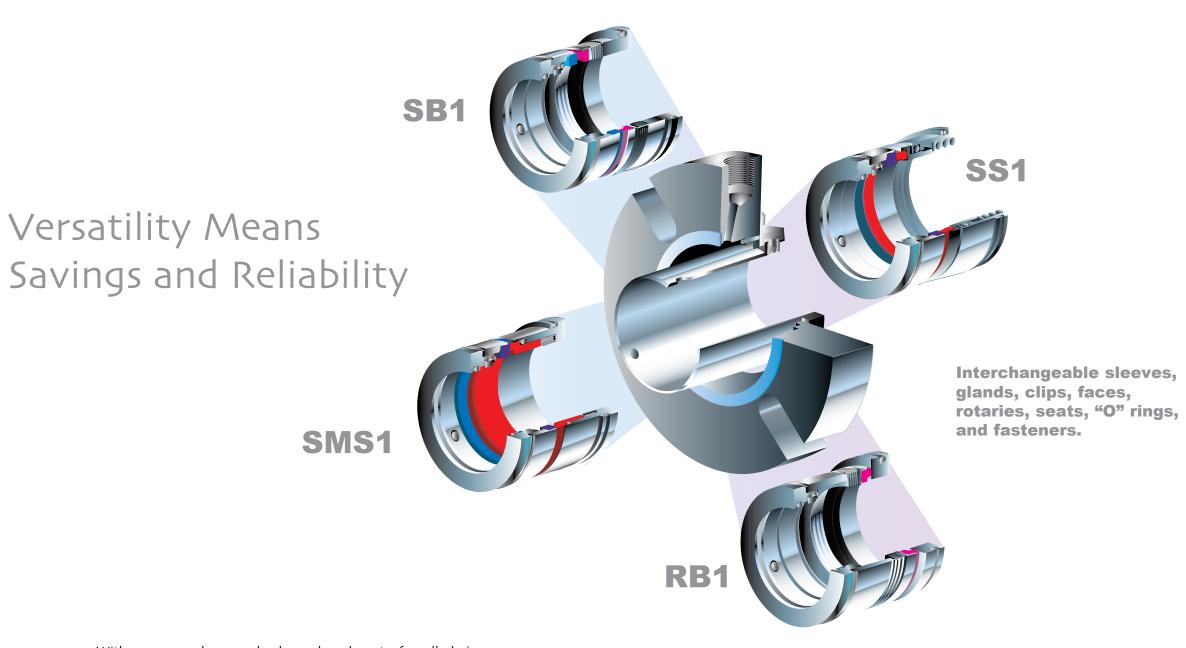


One design, Four Integrated Seals





With common sleeves, glands, and seal parts for all designs, cartridge assembly is quick and fail-safe. Plus, it's easy to modify face material, metallurgy and elastomers. This strategic grouping covers 80%

There are Clear Reasons to Employ the Integrated Cartridge System of industries' sealing applications.

The efficiency gained allows aggressive price structures and even low-cost repair kits and exotic

alloys at substantial savings. Flex-A-Seal's famous premium welded bellows designs are included at multiple spring prices.

Downstream, the benefits start with quick deliveries, allowing customers to minimize inventories through various exchange programs.

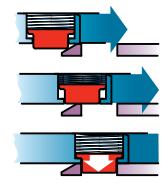
Design advantages are: simple, easy-to-install cartridge designs; sleeves that are isolated from the product; fewer "O" rings and rugged machined construction.

Traditional cup point set screws in rotating units are replaced by a patent pending Plunger-Lock drive. The torque transmission strength is increased 5 fold over traditional cup point set screws. Most importantly, it allows for quick/easy assembly and seal-kit replacement.

The entire drive mechanism is out of product.

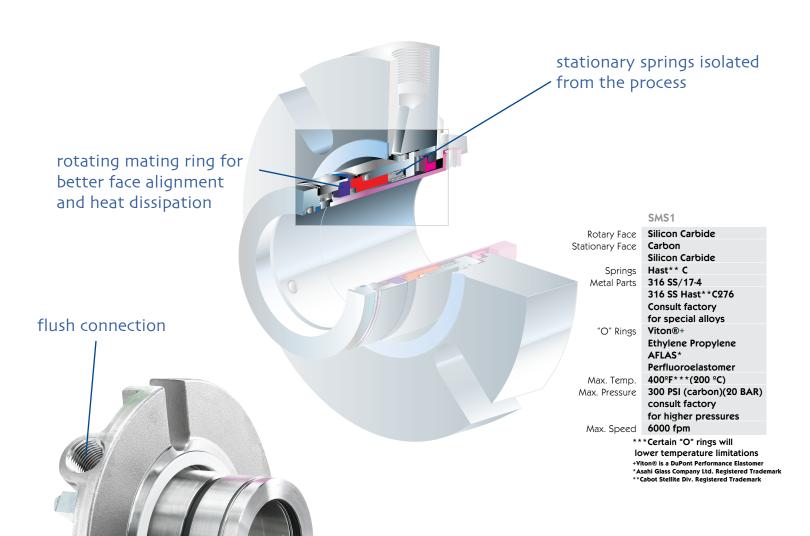
This system eliminates any possibility of sleeve distortion from overtightened set screws. There are no set screws to "back out". The spring-loaded mechanism keeps the lug "trapped" in position.

No more difficult set screws. Our unique, Plunger-Lock Drive makes assembly easy. (Patent No. 7979986)





SMS1 Stationary Multiple Spring Cartridge



• FAS' most cost effective cartridge design

monolithic face w/ homogenous material

• unique shrouded rotary for maximum face

• uniform 360 degree transfer of torque to

• drive mechanisms out of product

protection and reliable startup

rotating face

• springs are out of product, minimizes

corrosion and stress related failure

- seal faces positioned in gland for maximum protection
- dynamic elastomer moves on nonmetallic surface eliminating fretting
- faces designed for optimum heat dissipation
- sleeve is isolated from product
- hydraulically balanced
- easy cartridge installation
- flush position maximizes face cooling
- fits all standard and large bore ANSI pumps
- SMS3 FV&D all benefits of SMS1
 plus with vent and drain connections
 made to different sizes to assure that
 correct piping plans are employed
- very cost effective upgrade

RB1 Rotating Welded Bellows Cartridge

Stationary Face Silicon Carbide

"O" Rings

Max. Temp.

Max. Speed

Metal Parts Hastelloy**C 276

316 SS

Viton®+

AFLAS*

TIV®+


Max. Pressure 300 PSI(20 BAR)

400°F (200°C)

4500 fpm

Ethylene Propylene

- only 4 primary assembled parts
- faces, metallurgies and elastomers are easily upgradeable
- self cleaning
- easy cartridge installation
- hydraulically balanced design
- no springs to break or clog
- flush position maximizes cooling
- fits all standard and big bore ANSI pumps
- uniform 360° transfer of torque to primary rotating face
- sleeve is isolated from product
- **RB3 FV&D** all benefits of RB1 plus with vent and drain connections made to different sizes to assure that correct piping plans are employed



Carbon

consult factory for special alloys

consult factory for higher temps.

Silicon Carbide

316 SS/17-4

Viton®+

AFLAS*

TIV®+

400°F(200°C)

6000 fpm

* * * Certain "O" rings will lower temperature limitations

300 PSI(20 BAR)

omer *Asahi Glass Company Ltd. Regis

Hastelloy**C276

316 SS Hast**C276

Ethylene Propylene

Perfluoroelastomer

Nickel Tungsten Carbide

flush

nnection



flush

connection

SB1 Stationary Welded Bellows Cartridge

stationary bellows for maximum face alignment



Dtimum

 faces designed for optimum heat dissipation

shrouded rotary seal ring for

maximum face protection and reliable start-up

- easy cartridge installation
- no dynamic elastomers
- hydraulically balanced design
- even face loading
- flush position maximizes face cooling
- fits all standard and big bore ANSI pumps
- ullet uniform 360° transfer of torque to the primary rotating face
- only 2 static "O" rings
- sleeve is isolated from product
- **SB3 FV&D** all benefits of SB1 plus with vent and drain connections made to different sizes to assure that correct piping plans are employed
- very cost effective upgrade



SS1 Stationary Single Spring Cartridge

rugged tang design with improved anti-rotation drive

heavy-duty, single-coil, nonclogging spring

flush connection



Rotary Face Silicon Carbide Silicon Carbide Stationary Face Carbon Nickel/Tungsten Carbide Springs 316 SS Metal Parts 316 SS/17-4SS 316 SS/Hast**C276 Consult factory

"O" Rings Viton®+ Ethylene Propylene AFLAS* Perfluoroelastomer

for special alloys

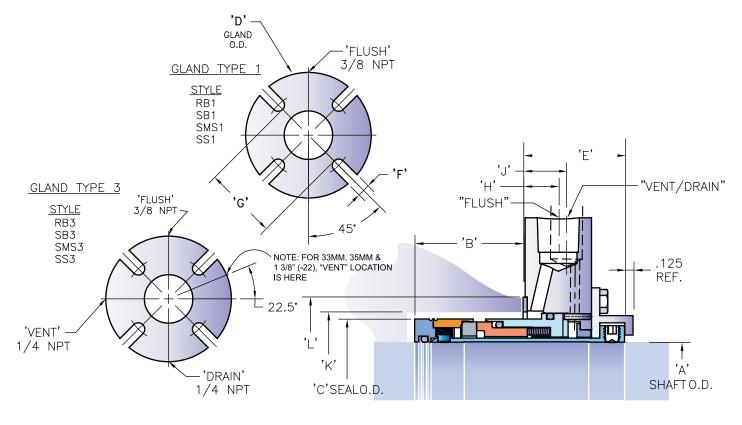
400° F***(200°C)

Max. Temp. Max. Pressure 300 PSI (20Bar)

Max. Speed 6000 FPM

***Certain "O" rings will lower temperature limitations +Viton® is a DuPont Performance Elastomer *Asahi Glass Company Ltd. Registered Trademark **Cabot Stellite Div. Registered Trademark

- stationary pusher design
- heavy-duty non-clogging design
- faces designed for optimum heat dissipation
- one heavy duty single spring located out of the product
- shrouded rotary seal ring for maximum face protection and reliable start-up
- uniform 360° transfer of torque to primary rotating face
- upgradeable faces, metallurgies, and elastomers
- sleeve is isolated from product
- hydraulically balanced
- easy cartridge installation
- flush position maximizes face cooling
- fits all standard and large bore ANSI pumps SS3 FV&D
- all benefits of SS1 plus with vent and drain connections made to different sizes to assure that correct piping plans are employed
- very cost effective upgrade



Seal Size	e A	(Metric)		C	D	Е	F	G	Н	J	K (gasket)	(gasket)
-16	1.000	24mm	1.633	1.700	4.000	1.531	.437	2.375	.531	.657	1.790	2.230
-16	1.000	25mm	1.633	1.700	4.000	1.531	· 4 37	2.375	.531	.657	1.790	2.230
-18	1.125	28mm	1.633	1.700	4.250	1.531	.437	2.462	.531	.657	1.915	2.355
-20	1.250	30mm	1.633	1.950	4.250	1.531	.437	2.583	.531	.657	2.040	2.480
		32mm	1.633	1.950	4.250	1.531	.437	2.583	.531	.657	2.040	2.480
-22	1.375	33mm	1.633	1.950	4.250	1.531	.437	2.712	.531	.657	2.165	2.605
		35mm	1.633	1.950	4.250	1.531	.437	2.712	.531	.657	2.165	2.605
-24	1.500	38mm	1.633	2.200	4.500	1.531	.562	2.950	.531	.657	2.415	2.855
-26	1.625	40mm	1.633	2.325	5.000	1.531	.562	3.075	.531	.657	2.540	2.990
-28	1.750	43mm	1.633	2.450	5.500	1.531	.562	3.188	.531	.657	2.665	3.105
		45mm	1.633	2.450	5.500	1.531	.562	3.188	.531	.657	2.665	3.105
-30	1.875	48mm	1.633	2.575	5.500	1.531	.562	3.313	.531	.657	2.790	3.230
-32	2.000	50mm	1.582	2.700	5.500	1.594	.562	3.570	.562	.719	3.040	3.490
-34	2.125	53mm	1.582	2.825	6.000	1.594	.687	3.687	.500	.719	3.165	3.605
-36	2.250	55mm	1.539	2.950	6.250	1.656	.687	3.813	.593	.782	3.290	3.730
-38	2.375	58mm	1.714	3.195	6.250	1.656	.687	3.937	.531	.782	3.415	3.855
		6omm	1.714	3.195	6.250	1.656	.687	3.937	.531	.782	3.415	3.855
-40	2.500	63mm	1.650	3.320	6.500	1.720	.687	3.937	.500	.845	3.500	3.855
-42	2.625	65mm	1.650	3.560	6.500	1.720	.687	4.188	.500	.845	3.625	4.070
-44	2.750	68mm	1.589	3.650	7.500	1.781	.687	4.438	.500	.907	3.820	4.320
		70mm	1.589	3.650	7.500	1.781	.687	4.438	.500	.907	3.820	4.320
-46	2.875	72mm	1.712	3.785	7.500	1.781	.687	4.625	.656	.907	3.950	4.450
-48	3.000	75mm	1.822	3.900	8.000	1.781	.687	5.062	.656	.907	4.075	4.825
-50	3.125	n/a	1.970	4.050	8.000	1.781	.687	5.062	.656	.907	4.200	4.825
-52	3.250	8omm	1.922	4.175	8.250	1.781	.687	5.187	.656	.907	4.325	4.950
-54	3.375	85mm	1.970	4.300	8.500	1.781	.812	5.312	.656	.907	4.450	5.075
-56	3.500	n/a	1.860	4.430	8.500	1.843	.812	5.438	.687	.969	4.575	5.200
-58	3.625	90mm	1.908	4.555	8.500	1.843	.812	5.562	.687	.969	4.700	5.325
-60	3.750	95mm	1.860	4.680	8.750	1.843	.812	5.688	.687	.969	4.825	5.450
-62	3.875	n/a	1.908	4.900	8.750	1.843	.812	5.812	.687	.969	4.950	5.575
-64	4.000	100mm	1.750	5.150	9.000	1.843	.812	6.063	.687	.969	5.325	5.950
ANS	I large bo	ore										
-22	1.375	33mm	1.633	1.950	5.250	1.531	· 4 37	3.563	.531	.657	2.875	3.375
-28	1.750	40mm	1.633	2.450	6.500	1.531	.563	4.937	.531	.657	3.570	4.070
-30	1.875	43mm	1.633	2.575	6.000	1.780	.563	4.437	.782	.907	3.625	4.070
-40	2.500	55mm	1.650	3.320	8.000	1.720	.688	6.063	.500	.845	4.700	5.325
-42	2.625	58mm	1.650	3.560	7.000	1.720	.563	5.437	.500	.845	4.625	5.125
**Indicate metric when ordering												

Flex-A-Seal offers a line of welded metal bellows seals to handle extreme high-heat operating conditions. Full technical specification and application information is available upon request.


Styles 60/62/64/66

High Temperature Solutions



Capabilities include:

- Temperatures to 800°F/425°C
- Compatible metallurgy for high temperatures
- High temperature static grafoil packing throughout
- Balanced design pressures to 300 PSI
- Self-cleaning
- Stationary and drive lug options
- Cartridge designs available
- Single and double-ply AM350, Inconel 718 bellows available
- Easy installation
- Individual connection sizes to assure proper piping
- Easily upgradeable to API design specifications







Manufacturing and stocking centers

USA

1 Jackson Street PO Box 184
Essex Junction, VT 05453-0184 USA
Phone: 1-800-426-3594 • 1-802-878-8307

Fax: 1-802-878-2479 Email:sales@flexaseal.com

BRAZIL

Rua Javaés, 441/443 Bom Retiro, Sao Paulo Brazil CEP 01130-010

Phone: 55-11-3736-7373 • 55-11-3736-7371

Fax: 55-11-3736-7355

Email: vendas@flexaseal.com.br

DISTRIBUTED BY:



New England Pump & Valve

36 Industrial Park Rd Niantic, CT 06357 (860) 739-2200 NEPV.COM

